# **Specifying Systems**

First Printing

Version of 18 June 2002 pdf file recreated 4 July 2021

# Specifying Systems

The TLA+ Language and Tools for Hardware and Software Engineers

Leslie Lamport

Microsoft Research

#### Addison-Wesley

Boston • San Francisco • New York • Toronto • Montreal London • Munich • Paris • Madrid Capetown • Sydney • Tokyo • Singapore • Mexico City

Many of the designations used by manufacturers and sellers to distinguish their products are claimed as trademarks. Where those designations appear in this book, and Addison-Wesley was aware of a trademark claim, the designations have been printed with initial capital letters or in all capitals.

The author and publisher have taken care in the preparation of this book, but make no expressed or implied warranty of any kind and assume no responsibility for errors or omissions. No liability is assumed for incidental or consequential damages in connection with or arising out of the use of the information or programs contained herein.

The publisher offers discounts on this book when ordered in quantity for special sales. For more information, please contact:

U.S. Corporate and Government Sales (800) 382-3419 corpsales@pearsontechgroup.com

For sales outside of the U.S., please contact: International Sales

(317) 581-3793

international@pearsontechgroup.com

Visit Addison-Wesley on the Web: www.awprofessional.com

Library of Congress Cataloging-in-Publication Data

Lamport, Leslie

Specifying systems : the TLA+ language and tools for hardware and software engineers / Leslie Lamport.

p. cm.

Includes bibliographical references and index.

ISBN 0-321-14306-X (alk. paper)

1. System design. 2. Computer systems–Specifications. 3. Logic, symbolic and mathematical. I. Title.

QA76.9.S88 L35 2003 004.2'1--dc21

2002074369

Copyright © 2003 by Pearson Education, Inc


All rights reserved. No part of this publication may be reproduced, stored in a retrieval system, or transmitted, in any form, or by any means, electronic, mechanical, photocopying, recording, or otherwise, without the prior consent of the publisher. Printed in the United States of America. Published simultaneously in Canada.

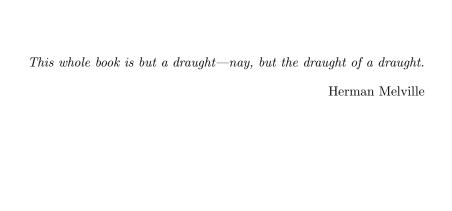
For information on obtaining permission for use of material from this work, please submit a written request to:

Pearson Education, Inc. Rights and Contracts Department 75 Arlington Street, Suite 300 Boston, MA 02116 Fax: (617) 848-7047

ISBN 0-321-14306-X Text printed on recycled paper 1 2 3 4 5 6 7 8 9 10-MA-0605040302

 $First\ printing,\ July\ 2002$ 





# Contents

	List	t of Figures and Tables	$\mathbf{x}\mathbf{v}$
	Ack	knowledgments	xvii
	Intr	roduction	1
P	art l	I Getting Started	5
1	ΑL	Little Simple Math	9
	1.1	Propositional Logic	9
	1.2	Sets	11
	1.3	Predicate Logic	12
	1.4	Formulas and Language	14
<b>2</b>	Spe	ecifying a Simple Clock	<b>15</b>
	2.1	Behaviors	15
	2.2	An Hour Clock	15
	2.3	A Closer Look at the Specification	18
	2.4	The Specification in $TLA^+$	19
	2.5	An Alternative Specification	21
3	$\mathbf{A}\mathbf{n}$	Asynchronous Interface	23
	3.1	The First Specification	24
	3.2	Another Specification	28
	3.3	Types: A Reminder	30
	3.4	Definitions	31
	3.5	Comments	32
4	A F	FIFO	35
	4.1	The Inner Specification	35
	4.2	Instantiation Examined	37

X CONTENTS

		4.2.1 Instantiation Is Substitution	37
		4.2.2 Parametrized Instantiation	39
		4.2.3 Implicit Substitutions	40
	4.0	4.2.4 Instantiation Without Renaming	40
	4.3	Hiding the Queue	41
	4.4	A Bounded FIFO	42
	4.5	What We're Specifying	43
5	<b>A C</b>	Caching Memory	<b>45</b>
	5.1	The Memory Interface	45
	5.2	Functions	48
	5.3	A Linearizable Memory	51
	5.4	Tuples as Functions	53
	5.5	Recursive Function Definitions	54
	5.6	A Write-Through Cache	54
	5.7	Invariance	61
	5.8	Proving Implementation	62
6	Son	ne More Math	65
•	6.1	Sets	65
	6.2	Silly Expressions	67
	6.3	Recursion Revisited	67
	6.4	Functions versus Operators	69
	6.5	Using Functions	72
	6.6	Choose	73
7	<b>1</b> 1/m:	iting a Specification: Some Advice	75
'	7.1	Why Specify	75
	7.2	What to Specify	76
	7.3	The Grain of Atomicity	76
	7.4	The Data Structures	78
	7.5	Writing the Specification	79
	7.6	Some Further Hints	80
	7.7	When and How to Specify	83
P	art l	II More Advanced Topics	85
		r	
8		eness and Fairness	87
	8.1	Temporal Formulas	88
	8.2	Temporal Tautologies	92
	8.3	Temporal Proof Rules	95
	8.4	Weak Fairness	96
	8.5	The Memory Specification	100

<u>CONTENTS</u> xi

		8.5.1 Th	e Liveness Requirement				100
		8.5.2 An	other Way to Write It				101
			Generalization				105
	8.6	Strong Fa	irness				106
	8.7		-Through Cache				107
	8.8		tion				109
	8.9		Logic Examined				111
		-	Review				111
			achine Closure				111
			achine Closure and Possibility				113
			finement Mappings and Fairness				114
			e Unimportance of Liveness				116
			mporal Logic Considered Confusing				116
9	Rea	l Time					117
Ü	9.1		Clock Revisited				117
	9.2		e Specifications in General				122
	9.3		me Caching Memory				124
	9.4		ifications				128
	9.5		stem Specifications				132
	9.6		on Real Time				134
10	<b>C</b>						105
10		-	pecifications				135 136
			g Two Specifications				$130 \\ 138$
	10.3	The FIFU					140
	10.4	O					1.40
		Compositi	on with Shared State				142
		Compositi 10.4.1 Ex	plicit State Changes		· ·		144
		Compositi 10.4.1 Ex 10.4.2 Co	plicit State Changes mposition with Joint Actions			 	$144 \\ 147$
		Compositi 10.4.1 Ex 10.4.2 Co A Brief Ro	plicit State Changes	· · · · · · · · · · · · · · · · · · ·		 	144 147 150
		Compositi 10.4.1 Ex 10.4.2 Co A Brief Re 10.5.1 A	plicit State Changes	· · · · · · · ·		 	144 147 150 151
		Compositi 10.4.1 Ex 10.4.2 Co A Brief Ro 10.5.1 A ' 10.5.2 Int	plicit State Changes			 	144 147 150 151 151
	10.5	Compositi 10.4.1 Ex 10.4.2 Co A Brief Ro 10.5.1 A ' 10.5.2 Int 10.5.3 Joi	plicit State Changes			 	144 147 150 151 151 152
	10.5	Compositi 10.4.1 Ex 10.4.2 Co A Brief Ro 10.5.1 A ' 10.5.2 Int 10.5.3 Joi Liveness a	plicit State Changes				144 147 150 151 151 152 152
	10.5	Compositi 10.4.1 Ex 10.4.2 Co A Brief Ro 10.5.1 A ' 10.5.2 Int 10.5.3 Joi Liveness a 10.6.1 Liv	plicit State Changes				144 147 150 151 151 152 152
	10.5	Compositi 10.4.1 Ex 10.4.2 Co A Brief Ro 10.5.1 A ' 10.5.2 Int 10.5.3 Joi Liveness a 10.6.1 Liv 10.6.2 Hie	plicit State Changes				144 147 150 151 151 152 152 152 154
	10.5 10.6 10.7	Compositi 10.4.1 Ex 10.4.2 Co A Brief Ro 10.5.1 A ' 10.5.2 Int 10.5.3 Joi Liveness a 10.6.1 Liv 10.6.2 Hid Open-Syst	plicit State Changes				144 147 150 151 151 152 152 152 154 156
	10.5 10.6 10.7	Compositi 10.4.1 Ex 10.4.2 Co A Brief Ro 10.5.1 A 10.5.2 Int 10.5.3 Joi Liveness a 10.6.1 Liv 10.6.2 Hie Open-Syst Interface I	plicit State Changes				144 147 150 151 151 152 152 152 154 156 158
	10.5 10.6 10.7	Compositi 10.4.1 Ex 10.4.2 Co A Brief Ro 10.5.1 A ' 10.5.2 Int 10.5.3 Joi Liveness a 10.6.1 Liv 10.6.2 Hid Open-Syst Interface I 10.8.1 A '	plicit State Changes				144 147 150 151 151 152 152 154 156 158 158
	10.5 10.6 10.7	Compositi 10.4.1 Ex 10.4.2 Co A Brief Ro 10.5.1 A ' 10.5.2 Int 10.5.3 Joi Liveness a 10.6.1 Liv 10.6.2 Hie Open-Syst Interface I 10.8.1 A ' 10.8.2 Re	plicit State Changes				144 147 150 151 152 152 152 154 156 158 158
	10.5 10.6 10.7	Compositi 10.4.1 Ex 10.4.2 Co A Brief Ro 10.5.1 A ' 10.5.2 Int 10.5.3 Joi Liveness a 10.6.1 Liv 10.6.2 Hid Open-Syst Interface I 10.8.1 A I 10.8.2 Re 10.8.3 Int	plicit State Changes				144 147 150 151 152 152 152 154 156 158 158 159 163
	10.5 10.6 10.7 10.8	Compositi 10.4.1 Ex 10.4.2 Co A Brief Ro 10.5.1 A 10.5.2 Int 10.5.3 Joi Liveness a 10.6.1 Liv 10.6.2 Hid Open-Syst Interface I 10.8.1 A 10.8.2 Re 10.8.3 Int 10.8.4 Op	plicit State Changes				144 147 150 151 152 152 152 154 156 158 158

<u>xii</u> CONTENTS

11	$\mathbf{Adv}$	anced Examples	169
	11.1	Specifying Data Structures	170
		11.1.1 Local Definitions	170
		11.1.2 Graphs	172
		11.1.3 Solving Differential Equations	174
		11.1.4 BNF Grammars	179
	11.2	Other Memory Specifications	183
		11.2.1 The Interface	183
			185
			188
		11.2.4 A Sequentially Consistent Memory	195
		11.2.5 The Memory Specifications Considered	200
Ρs	art I	II The Tools 2	205
			100
<b>12</b>	The	Syntactic Analyzer	207
13	The	TLATEX Typesetter	211
10		<del>-</del>	211
			212
		e e e e e e e e e e e e e e e e e e e	213
			214
			216
			217
			218
			219
	10.0	Coming ETEA Communication	210
<b>14</b>			221
	14.1	Introduction to TLC	221
	14.2	What TLC Can Cope With	230
		14.2.1 TLC Values	230
		14.2.2 How TLC Evaluates Expressions	231
		14.2.3 Assignment and Replacement	234
		14.2.4 Evaluating Temporal Formulas	235
		14.2.5 Overriding Modules	237
		14.2.6 How TLC Computes States	237
	14.3	How TLC Checks Properties	240
		3 4 4 4 4 4 4 4 4 4 4 4 4 4 4 4 4 4 4 4	241
		14.3.2 Simulation Mode	243
		14.3.3 Views and Fingerprints	243
			245
		14.3.5 Limitations of Liveness Checking	247
	14.4		248

<u>CONTENTS</u> xiii

14.5 How to Use TLC	$\dots \dots $
14.5.1 Running TLC	
14.5.2 Debugging a Specification	253
14.5.3 Hints on Using TLC Effectively.	
14.6 What TLC Doesn't Do	
14.7 The Fine Print	
14.7.1 The Grammar of the Configuration	on File 262
14.7.2 Comparable TLC Values	
-	
Part IV The TLA <sup>+</sup> Language	265
$Mini ext{-}Manual$	268-273
15 The Syntax of TLA <sup>+</sup>	275
15.1 The Simple Grammar	276
15.2 The Complete Grammar	283
15.2.1 Precedence and Associativity	283
15.2.2 Alignment	286
15.2.3 Comments	
15.2.4 Temporal Formulas	288
15.2.5 Two Anomalies	
15.3 The Lexemes of $TLA^+$	
16 The Operators of TLA <sup>+</sup>	291
16.1 Constant Operators	291
16.1.1 Boolean Operators	293
16.1.2 The Choose Operator	294
16.1.3 Interpretations of Boolean Opera	tors 296
16.1.4 Conditional Constructs	298
16.1.5 The Let/In Construct	299
16.1.6 The Operators of Set Theory	299
16.1.7 Functions	301
16.1.8 Records	
16.1.9 Tuples	
16.1.10 Strings	
16.1.11 Numbers	
16.2 Nonconstant Operators	
16.2.1 Basic Constant Expressions	
16.2.2 The Meaning of a State Function	
16.2.3 Action Operators	
16.2.4 Temporal Operators	314

xiv CONTENTS

17	The	Meaning of a Module	317
		Operators and Expressions	
		17.1.1 The Arity and Order of an Operator	
		$17.1.2 \lambda \text{ Expressions} \dots \dots \dots \dots \dots \dots \dots \dots$	
		17.1.3 Simplifying Operator Application	320
		17.1.4 Expressions	
	17.2	Levels	
		Contexts	
		The Meaning of a $\lambda$ Expression	
		The Meaning of a Module	
	11.0	17.5.1 Extends	
		17.5.2 Declarations	329
		17.5.3 Operator Definitions	
		17.5.4 Function Definitions	329
		17.5.5 Instantiation	
		17.5.6 Theorems and Assumptions	
		17.5.7 Submodules	
	17.6	Correctness of a Module	
		Finding Modules	
		The Semantics of Instantiation	
	11.0		001
18	The	Standard Modules	339
	18.1	Module Sequences	339
		Module FiniteSets	
		Module Bags	
		The Numbers Modules	

# List of Figures and Tables

# Figures

2.1	The hour-clock specification—type set and ASCII versions	20
3.1	Our first specification of an asynchronous interface	27
3.2	Our second specification of an asynchronous interface	30
3.3	The hour-clock specification with comments	33
4.1	The specification of a FIFO, with the internal variable $q$ visible.	38
4.2	A specification of a FIFO buffer of length $N$	43
5.1	The specification of a memory interface	48
5.2	The internal memory specification	52
5.3	The memory specification	53
5.4	The write-through cache	55
5.5	The write-through cache specification	57
9.1	The real-time specification of an hour clock	121
9.2	The RealTime module for writing real-time specifications	125
9.3	A real-time version of the linearizable memory specification	126
9.4	A real-time version of the write-through cache	129
10.1	A noninterleaving composite specification of the FIFO	143
	A joint-action specification of a linearizable memory	150
	A specification of a binary hour clock	160
	Refining a channel	162
11.1	A module for specifying operators on graphs	175
	A module for specifying the solution to a differential equation	178
	The definition of the grammar $GSE$ for the language $SE$	183
	The module BNFGrammars	184
11.5	A module for specifying a register interface to a memory	186
	Module InnerSerial	196

11.7	Module InnerSequential	201
14.1	The alternating bit protocol	223
	Module MCAlternatingBit.	
	A configuration file for module MCAlternatingBit	
		229
	· · · · · · · · · · · · · · · · · · ·	
	The BNF grammar of the configuration file	
18.1	The standard Sequences module	341
	The standard FiniteSets module	341
	The standard Bags module	
	The Peano module	
18.5	The ProtoReals module	346
18.6	The standard <i>Naturals</i> module	348
18.7	The standard <i>Integers</i> module	348
18.8	The standard Reals module	348
Table	$\mathbf{s}$	
Table	e 1 The constant operators	268
Table		269
Table	e 3 Action operators	269
Table		269
Table		270
Table	- v	
Table	e 7 Operators defined in the standard modules	272
Table		273

# Acknowledgments

I have spent more than two and a half decades learning how to specify and reason about concurrent computer systems. Before that, I had already spent many years learning how to use mathematics rigorously. I cannot begin to thank everyone who helped me during all that time. But I would like to express my gratitude to two men who, more than anyone else, influenced this book. Richard Palais taught me how even the most complicated mathematics could be made both rigorous and elegant. Martín Abadi influenced the development of TLA and was my collaborator in developing the ideas behind Chapters 9 and 10.

Much of what I know about applying the mathematics of TLA to the engineering problems of complex systems came from working with Mark Tuttle and Yuan Yu. Yuan Yu also helped turn TLA<sup>+</sup> into a useful tool for engineers by writing the TLC model checker, ignoring my warnings that it would never be practical. While writing the first version of the Syntactic Analyzer, Jean-Charles Grégoire helped me fine tune the TLA<sup>+</sup> language.

The following people made helpful comments on earlier versions of this book: Dominique Couturier, Douglas Frank, Vinod Grover, David Jefferson, Sara Kalvala, and Wolfgang Schreiner all pointed out mistakes. Kazuhiro Ogata read the manuscript with unusual care and found a number of mistakes. Kapila Pahalawatta found an error in the *ProtoReals* module. Paddy Krishnan also found an error in the *ProtoReals* module and suggested a way to improve the presentation. And I wish to extend my special thanks to Martin Rudalics, who read the manuscript with amazing thoroughness and caught many errors.

Leslie Lamport Palo Alto, California 4 March 2002

## Introduction

This book will teach you how to write specifications of computer systems, using the language TLA<sup>+</sup>. It's rather long, but most people will read only Part I, which comprises the first 83 pages. That part contains all that most engineers need to know about writing specifications; it assumes only the basic background in computing and knowledge of mathematics expected of an undergraduate studying engineering or computer science. Part II contains more advanced material for more sophisticated readers. The remainder of the book is a reference manual—Part III for the TLA<sup>+</sup> tools and Part IV for the language itself.

The TLA World Wide Web page contains material to accompany the book, including the TLA<sup>+</sup> tools, exercises, references to the literature, and a list of corrections. There is a link to the TLA Web page on

http://lamport.org

You can also find the page by searching the Web for the 21-letter string

uidlamporttlahomepage

Do not put this string in any document that might appear on the Web.

#### What Is a Specification?

Writing is nature's way of letting you know how sloppy your thinking is.

— Guindon

A specification is a written description of what a system is supposed to do. Specifying a system helps us understand it. It's a good idea to understand a system before building it, so it's a good idea to write a specification of a system before implementing it.

This book is about specifying the behavioral properties of a system—also called its functional or logical properties. These are the properties that specify what the system is supposed to do. There are other important kinds of

properties that we don't consider, including performance properties. Worst-case performance can often be expressed as a behavioral property—for example, Chapter 9 explains how to specify that a system must react within a certain length of time. However, specifying average performance is beyond the scope of the methods described here.

Our basic tool for writing specifications is mathematics. Mathematics is nature's way of letting you know how sloppy your writing is. It's hard to be precise in an imprecise language like English or Chinese. In engineering, imprecision can lead to errors. To avoid errors, science and engineering have adopted mathematics as their language.

The mathematics we use is more formal than the math you've grown up with. Formal mathematics is nature's way of letting you know how sloppy your mathematics is. The mathematics written by most mathematicians and scientists is not really precise. It's precise in the small, but imprecise in the large. Each equation is a precise assertion, but you have to read the accompanying words to understand how the equations relate to one another and exactly what the theorems mean. Logicians have developed ways of eliminating those words and making the mathematics completely formal and, hence, completely precise.

Most mathematicians and scientists think that formal mathematics, without words, is long and tiresome. They're wrong. Ordinary mathematics can be expressed compactly in a precise, completely formal language. It takes only about two dozen lines to define the solution to an arbitrary differential equation in the *DifferentialEquations* module of Chapter 11. But few specifications need such sophisticated mathematics. Most require only simple application of a few standard mathematical concepts.

## Why $TLA^+$ ?

We specify a system by describing its allowed behaviors—what it may do in the course of an execution. In 1977, Amir Pnueli introduced the use of temporal logic for describing system behaviors. In principle, a system could be described by a single temporal logic formula. In practice, it couldn't. Pnueli's temporal logic was ideal for describing some properties of systems, but awkward for others. So, it was usually combined with a more traditional way of describing systems.

In the late 1980's, I invented TLA, the Temporal Logic of Actions—a simple variant of Pnueli's original logic. TLA makes it practical to describe a system by a single formula. Most of a TLA specification consists of ordinary, nontemporal mathematics. Temporal logic plays a significant role only in describing those properties that it's good at describing. TLA also provides a nice way to formalize the style of reasoning about systems that has proved to be most effective in practice—a style known as assertional reasoning. However, this book is about specification; it says almost nothing about proofs.

Temporal logic assumes an underlying logic for expressing ordinary mathematics. There are many ways to formalize ordinary math. Most computer scientists prefer one that resembles their favorite programming language. I chose instead the one that most mathematicians prefer—the one logicians call first-order logic and set theory.

TLA provides a mathematical foundation for describing systems. To write specifications, we need a complete language built atop that foundation. I initially thought that this language should be some sort of abstract programming language whose semantics would be based on TLA. I didn't know what kind of programming language constructs would be best, so I decided to start writing specifications directly in TLA. I intended to introduce programming constructs as I needed them. To my surprise, I discovered that I didn't need them. What I needed was a robust language for writing mathematics.

Although mathematicians have developed the science of writing formulas, they haven't turned that science into an engineering discipline. They have developed notations for mathematics in the small, but not for mathematics in the large. The specification of a real system can be dozens or even hundreds of pages long. Mathematicians know how to write 20-line formulas, not 20-page formulas. So, I had to introduce notations for writing long formulas. What I took from programming languages were ideas for modularizing large specifications.

The language I came up with is called TLA<sup>+</sup>. I refined TLA<sup>+</sup> in the course of writing specifications of disparate systems. But it has changed little in the last few years. I have found TLA<sup>+</sup> to be quite good for specifying a wide class of systems—from program interfaces (APIs) to distributed systems. It can be used to write a precise, formal description of almost any sort of discrete system. It's especially well suited to describing asynchronous systems—that is, systems with components that do not operate in strict lock-step.

#### About this Book

Part I, consisting of Chapters 1 through 7, is the core of the book and is meant to be read from beginning to end. It explains how to specify the class of properties known as *safety* properties. These properties, which can be specified with almost no temporal logic, are all that most engineers need to know about.

After reading Part I, you can read as much of Part II as you like. Each of its chapters is independent of the others. Temporal logic comes to the fore in Chapter 8, where it is used to specify the additional class of properties known as liveness properties. Chapter 9 describes how to specify real-time properties, and Chapter 10 describes how to write specifications as compositions. Chapter 11 contains more advanced examples.

Part III serves as the reference manual for three TLA<sup>+</sup> tools: the Syntactic Analyzer, the TLATEX typesetting program, and the TLC model checker. If

you want to use TLA<sup>+</sup>, then you probably want to use these tools. They are available from the TLA Web page. TLC is the most sophisticated of them. The examples on the Web can get you started using it, but you'll have to read Chapter 14 to learn to use TLC effectively.

Part IV is a reference manual for the  $TLA^+$  language. Part I provides a good enough working knowledge of the language for most purposes. You need look at Part IV only if you have questions about the fine points of the syntax and semantics. Chapter 15 gives the syntax of  $TLA^+$ . Chapter 16 describes the precise meanings and the general forms of all the built-in operators of  $TLA^+$ ; Chapter 17 describes the precise meaning of all the higher-level  $TLA^+$  constructs such as definitions. Together, these two chapters specify the semantics of the language. Chapter 18 describes the standard modules—except for module RealTime, described in Chapter 9, and module TLC, described in Chapter 14. You might want to look at this chapter if you're curious about how standard elementary mathematics can be formalized in  $TLA^+$ .

Part IV does have something you may want to refer to often: a mini-manual that compactly presents lots of useful information. Pages 268–273 list all TLA+ operators, all user-definable symbols, the precedence of all operators, all operators defined in the standard modules, and the ASCII representation of symbols like  $\otimes$ .

# Part I Getting Started

A system specification consists of a lot of ordinary mathematics glued together with a tiny bit of temporal logic. That's why most TLA<sup>+</sup> constructs are for expressing ordinary mathematics. To write specifications, you have to be familiar with this ordinary math. Unfortunately, the computer science departments in many universities apparently believe that fluency in C++ is more important than a sound education in elementary mathematics. So, some readers may be unfamiliar with the math needed to write specifications. Fortunately, this math is quite simple. If exposure to C++ hasn't destroyed your ability to think logically, you should have no trouble filling any gaps in your mathematics education. You probably learned arithmetic before learning C++, so I will assume you know about numbers and arithmetic operations on them. I will try to explain all other mathematical concepts that you need, starting in Chapter 1 with a review of some elementary math. I hope most readers will find this review completely unnecessary.

After the brief review of simple mathematics in the first chapter, Chapters 2 through 5 describe TLA<sup>+</sup> with a sequence of examples. Chapter 6 explains some more about the math used in writing specifications, and Chapter 7 reviews everything and provides some advice. By the time you finish Chapter 7, you should be able to handle most of the specification problems that you are likely to encounter in ordinary engineering practice.

<sup>&</sup>lt;sup>1</sup>Some readers may need reminding that numbers are not strings of bits, and  $2^{33} * 2^{33}$  equals  $2^{66}$ , not overflow error.

## Chapter 1

# A Little Simple Math

#### 1.1 Propositional Logic

Elementary algebra is the mathematics of real numbers and the operators +, -, \* (multiplication), and / (division). Propositional logic is the mathematics of the two Boolean values TRUE and FALSE and the five operators whose names (and common pronunciations) are

To learn how to compute with numbers, you had to memorize addition and multiplication tables and algorithms for calculating with multidigit numbers. Propositional logic is much simpler, since there are only two values, TRUE and FALSE. To learn how to compute with these values, all you need to know are the following definitions of the five Boolean operators:

- $\land$   $F \land G$  equals true iff both F and G equal true.
- $\vee$   $F \vee G$  equals true iff F or G equals true (or both do).
- $\neg \neg F$  equals True iff F equals false.
- $\Rightarrow F \Rightarrow G$  equals TRUE iff F equals FALSE or G equals TRUE (or both).
- $\equiv F \equiv G$  equals true iff F and G both equal true or both equal false.

iff stands for if and only if. Like most mathematicians, I use or to mean and/or.

We can also describe these operators by *truth tables*. This truth table gives the value of  $F \Rightarrow G$  for all four combinations of truth values of F and G:

F	G	$F \Rightarrow G$
TRUE	TRUE	TRUE
TRUE	FALSE	FALSE
FALSE	TRUE	TRUE
FALSE	FALSE	TRUE

The formula  $F\Rightarrow G$  asserts that F implies G—that is,  $F\Rightarrow G$  equals true iff the statement "F implies G" is true. People often find the definition of  $\Rightarrow$  confusing. They don't understand why false  $\Rightarrow$  true and false  $\Rightarrow$  false should equal true. The explanation is simple. We expect that if n is greater than 3, then it should be greater than 1, so n>3 should imply n>1. Therefore, the formula  $(n>3)\Rightarrow (n>1)$  should equal true. Substituting 4, 2, and 0 for n in this formula explains why  $F\Rightarrow G$  means F implies G or, equivalently, if F then G.

The equivalence operator  $\equiv$  is equality for Booleans. We can replace  $\equiv$  by =, but not vice versa. (We can write FALSE  $= \neg TRUE$ , but not  $2+2 \equiv 4$ .) It's a good idea to write  $\equiv$  instead of = to make it clear that the equal expressions are Booleans.<sup>1</sup>

Just like formulas of algebra, formulas of propositional logic are made up of values, operators, and identifiers like x that stand for values. However, propositional-logic formulas use only the two values TRUE and FALSE and the five Boolean operators  $\land$ ,  $\lor$ ,  $\neg$ ,  $\Rightarrow$ , and  $\equiv$ . In algebraic formulas, \* has higher precedence (binds more tightly) than +, so x+y\*z means x+(y\*z). Similarly,  $\neg$  has higher precedence than  $\land$  and  $\lor$ , which have higher precedence than  $\Rightarrow$  and  $\equiv$ , so  $\neg F \land G \Rightarrow H$  means  $((\neg F) \land G) \Rightarrow H$ . Other mathematical operators like + and > have higher precedence than the operators of propositional logic, so  $n>0 \Rightarrow n-1 \geq 0$  means  $(n>0) \Rightarrow (n-1 \geq 0)$ . Redundant parentheses can't hurt and often make a formula easier to read. If you have the slightest doubt about whether parentheses are needed, use them.

The operators  $\land$  and  $\lor$  are associative, just like + and \*. Associativity of + means that x + (y + z) equals (x + y) + z, so we can write x + y + z without parentheses. Similarly, associativity of  $\land$  and  $\lor$  lets us write  $F \land G \land H$  or  $F \lor G \lor H$ . Like + and \*, the operators  $\land$  and  $\lor$  are also commutative, so  $F \land G$  is equivalent to  $G \land F$ , and  $F \lor G$  is equivalent to  $G \lor F$ .

The truth of the formula  $(x=2) \Rightarrow (x+1=3)$  expresses a fact about numbers. To determine that it's true, we have to understand some elementary properties of arithmetic. However, we can tell that  $(x=2) \Rightarrow (x=2) \lor (y>7)$  is true even if we know nothing about numbers. This formula is true because  $F \Rightarrow F \lor G$  is true, regardless of what the formulas F and G are. In other

<sup>&</sup>lt;sup>1</sup>Section 16.1.3 on page 296 explains a more subtle reason for using  $\equiv$  instead of = for equality of Boolean values.

1.2. SETS 11

words,  $F \Rightarrow F \vee G$  is true for all possible truth values of its identifiers F and G. Such a formula is called a *tautology*.

In general, a tautology of propositional logic is a propositional-logic formula that is true for all possible truth values of its identifiers. Simple tautologies like this should be as obvious as simple algebraic properties of numbers. It should be as obvious that  $F\Rightarrow F\vee G$  is a tautology as that  $x\leq x+y$  is true for all non-negative numbers x and y. One can derive complicated tautologies from simpler ones by calculations, just as one derives more complicated properties of numbers from simpler ones. However, this takes practice. You've spent years learning how to manipulate number-valued expressions—for example, to deduce that  $x\leq -x+y$  holds iff  $2*x\leq y$  does. You probably haven't learned to deduce that  $\neg F\vee G$  holds iff  $F\Rightarrow G$  does.

If you haven't learned to manipulate Boolean-valued expressions, you will have to do the equivalent of counting on your fingers. You can check if a formula is a tautology by calculating whether it equals TRUE for each possible assignment of Boolean values to its variables. This is best done by constructing a truth table that lists the possible assignments of values to variables and the corresponding values of all subformulas. For example, here is the truth table showing that  $(F \Rightarrow G) \equiv (\neg F \lor G)$  is a tautology.

F	G	$F \Rightarrow G$	$\neg F$	$\neg F \vee G$	$(F \Rightarrow G) \equiv \neg F \lor G$
TRUE	TRUE	TRUE	FALSE	TRUE	TRUE
TRUE	FALSE	FALSE	FALSE	FALSE	TRUE
FALSE	TRUE	TRUE	TRUE	TRUE	TRUE
FALSE	FALSE	TRUE	TRUE	TRUE	TRUE

Writing truth tables is a good way to improve your understanding of propositional logic. However, computers are better than people at doing this sort of calculation. Chapter 14 explains, on page 261, how to use the TLC model checker to verify propositional logic tautologies and to perform other TLA $^+$  calculations.

#### 1.2 Sets

Set theory is the foundation of ordinary mathematics. A set is often described as a collection of elements, but saying that a set is a collection doesn't explain very much. The concept of set is so fundamental that we don't try to define it. We take as undefined concepts the notion of a set and the relation  $\in$ , where  $x \in S$  means that x is an element of S. We often say is in instead of is an element of.

A set can have a finite or infinite number of elements. The set of all natural numbers (0, 1, 2, etc.) is an infinite set. The set of all natural numbers less than

3 is finite, and contains the three elements 0, 1, and 2. We can write this set  $\{0,1,2\}$ .

A set is completely determined by its elements. Two sets are equal iff they have the same elements. Thus,  $\{0,1,2\}$  and  $\{2,1,0\}$  and  $\{0,0,1,2,2\}$  are all the same set—the unique set containing the three elements 0, 1, and 2. The empty set, which we write  $\{\}$ , is the unique set that has no elements.

The most common operations on sets are

```
\cap intersection \cup union \subseteq subset \setminus set difference
```

Here are their definitions and examples of their use.

$$S \cap T$$
 The set of elements in both  $S$  and  $T$ .  $\{1, -1/2, 3\} \cap \{1, 2, 3, 5, 7\} = \{1, 3\}$   $S \cup T$  The set of elements in  $S$  or  $T$  (or both).  $\{1, -1/2\} \cup \{1, 5, 7\} = \{1, -1/2, 5, 7\}$   $S \subseteq T$  True iff every element of  $S$  is an element of  $T$ .  $\{1, 3\} \subseteq \{3, 2, 1\}$ 

$$S \setminus T$$
 The set of elements in  $S$  that are not in  $T$ .  $\{1,-1/2,3\} \setminus \{1,5,7\} = \{-1/2,3\}$ 

This is all you need to know about sets before we start looking at how to specify systems. We'll return to set theory in Section 6.1.

## 1.3 Predicate Logic

Once we have sets, it's natural to say that some formula is true for all the elements of a set, or for some of the elements of a set. Predicate logic extends propositional logic with the two quantifiers

```
∀ universal quantification (for all)
```

 $\exists$  existential quantification (there exists)

The formula  $\forall x \in S : F$  asserts that formula F is true for every element x in the set S. For example,  $\forall n \in Nat : n+1 > n$  asserts that the formula n+1 > n is true for all elements n of the set Nat of natural numbers. This formula happens to be true.

The formula  $\exists x \in S : F$  asserts that formula F is true for at least one element x in S. For example,  $\exists n \in Nat : n^2 = 2$  asserts that there exists a natural number n whose square equals 2. This formula happens to be false.

Formula F is true for some x in S iff F is not false for all x in S—that is, iff it's not the case that  $\neg F$  is true for all x in S. Hence, the formula

$$(1.1) \quad (\exists x \in S : F) \equiv \neg(\forall x \in S : \neg F)$$

is a tautology of predicate logic, meaning that it is true for all values of the identifiers S and F.<sup>2</sup>

Since there exists no element in the empty set, the formula  $\exists x \in \{\}: F$  is false for every formula F. By (1.1), this implies that  $\forall x \in \{\}: F$  must be true for every F.

The quantification in the formulas  $\forall x \in S : F$  and  $\exists x \in S : F$  is said to be bounded, since these formulas make an assertion only about elements in the set S. There is also unbounded quantification. The formula  $\forall x : F$  asserts that F is true for all values x, and  $\exists x : F$  asserts that F is true for at least one value of x—a value that is not constrained to be in any particular set. Bounded and unbounded quantification are related by the following tautologies:

$$(\forall x \in S : F) \equiv (\forall x : (x \in S) \Rightarrow F)$$
$$(\exists x \in S : F) \equiv (\exists x : (x \in S) \land F)$$

The analog of (1.1) for unbounded quantifiers is also a tautology:

$$(\exists x : F) \equiv \neg(\forall x : \neg F)$$

Whenever possible, it is better to use bounded than unbounded quantification in a specification. This makes the specification easier for both people and tools to understand.

Universal quantification generalizes conjunction. If S is a finite set, then  $\forall x \in S : F$  is the conjunction of the formulas obtained by substituting the different elements of S for x in F. For example,

$$(\forall \, x \in \{2,3,7\} \, : \, x < y^x) \ \equiv \ (2 < y^2) \wedge (3 < y^3) \wedge (7 < y^7)$$

We sometimes informally talk about the conjunction of an infinite number of formulas when we formally mean a universally quantified formula. For example, the conjunction of the formulas  $x \leq y^x$  for all natural numbers x is the formula  $\forall x \in Nat : x \leq y^x$ . Similarly, existential quantification generalizes disjunction.

Logicians have rules for proving predicate-logic tautologies such as (1.1), but you shouldn't need them. You should become familiar enough with predicate logic that simple tautologies are obvious. Thinking of  $\forall$  as conjunction and  $\exists$  as disjunction can help. For example, the associativity and commutativity of conjunction and disjunction lead to the tautologies

$$(\forall \, x \in S \, : \, F) \, \wedge \, (\forall \, x \in S \, : \, G) \, \equiv \, (\forall \, x \in S \, : \, F \wedge G)$$
 
$$(\exists \, x \in S \, : \, F) \, \vee \, (\exists \, x \in S \, : \, G) \, \equiv \, (\exists \, x \in S \, : \, F \vee G)$$

for any set S and formulas F and G.

Mathematicians use some obvious abbreviations for nested quantifiers. For example,

 $<sup>^2</sup>$ Strictly speaking,  $\in$  isn't an operator of predicate logic, so this isn't really a predicate-logic tautology.

```
\forall x \in S, y \in T : F \text{ means } \forall x \in S : (\forall y \in T : F)\exists w, x, y, z \in S : F \text{ means } \exists w \in S : (\exists x \in S : (\exists y \in S : (\exists z \in S : F)))
```

In the expression  $\exists x \in S : F$ , logicians say that x is a bound variable and that occurrences of x in F are bound. For example, n is a bound variable in the formula  $\exists n \in Nat : n+1 > n$ , and the two occurrences of n in the subexpression n+1 > n are bound. A variable x that's not bound is said to be free, and occurrences of x that are not bound are called free occurrences. This terminology is rather misleading. A bound variable doesn't really occur in a formula because replacing it by some new variable doesn't change the formula. The two formulas

```
\exists n \in Nat : n+1 > n \exists x \in Nat : x+1 > x
```

are equivalent. Calling n a variable of the first formula is a bit like calling a a variable of that formula because it appears in the name Nat. Nevertheless, it is convenient to talk about an occurrence of a bound variable in a formula.

#### 1.4 Formulas and Language

When you first studied mathematics, formulas were statements. The formula 2\*x>x was just a compact way of writing the statement "2 times x is greater than x." In this book, you are entering the realm of logic, where a formula is a noun. The formula 2\*x>x is just a formula; it may be true or false, depending on the value of x. If we want to assert that this formula is true, meaning that 2\*x really is greater than x, we should explicitly write "2\*x>x is true."

Using a formula in place of a statement can lead to confusion. On the other hand, formulas are more compact and easier to read than prose. Reading 2\*x>x is easier than reading "2\*x is greater than x"; and "2\*x>x is true" may seem redundant. So, like most mathematicians, I will often write sentences like

```
We know that x is positive, so 2 * x > x.
```

If it's not obvious whether a formula is really a formula or is the statement that the formula is true, here's an easy way to tell. Replace the formula with a name and read the sentence. If the sentence is grammatically correct, even though nonsensical, then the formula is a formula; otherwise, it's a statement. The formula 2\*x>x in the sentence above is a statement because

We know that x is positive, so Mary.

is ungrammatical. It is a formula in the sentence

To prove 2 \* x > x, we must prove that x is positive.

because the following silly sentence is grammatically correct:

To prove Fred, we must prove that x is positive.

# Chapter 2

# Specifying a Simple Clock

#### 2.1 Behaviors

Before we try to specify a system, let's look at how scientists do it. For centuries, they have described a system with equations that determine how its state evolves with time, where the state consists of the values of variables. For example, the state of the system comprising the earth and the moon might be described by the values of the four variables  $e\_pos$ ,  $m\_pos$ ,  $e\_vel$ , and  $m\_vel$ , representing the positions and velocities of the two bodies. These values are elements in a 3-dimensional space. The earth-moon system is described by equations expressing the variables' values as functions of time and of certain constants—namely, their masses and initial positions and velocities.

A behavior of the earth-moon system consists of a function F from time to states, F(t) representing the state of the system at time t. A computer system differs from the systems traditionally studied by scientists because we can pretend that its state changes in discrete steps. So, we represent the execution of a system as a sequence of states. Formally, we define a behavior to be a sequence of states, where a state is an assignment of values to variables. We specify a system by specifying a set of possible behaviors—the ones representing a correct execution of the system.

#### 2.2 An Hour Clock

Let's start with a very trivial system—a digital clock that displays only the hour. To make the system completely trivial, we ignore the relation between the display and the actual time. The hour clock is then just a device whose display cycles through the values 1 through 12. Let the variable hr represent the clock's

display. A typical behavior of the clock is the sequence

$$(2.1) \quad [hr = 11] \rightarrow [hr = 12] \rightarrow [hr = 1] \rightarrow [hr = 2] \rightarrow \cdots$$

of states, where [hr = 11] is a state in which the variable hr has the value 11. A pair of successive states, such as  $[hr = 1] \rightarrow [hr = 2]$ , is called a *step*.

To specify the hour clock, we describe all its possible behaviors. We write an *initial predicate* that specifies the possible initial values of hr, and a *next-state relation* that specifies how the value of hr can change in any step.

We don't want to specify exactly what the display reads initially; any hour will do. So, we want the initial predicate to assert that hr can have any value from 1 through 12. Let's call the initial predicate HCini. We might informally define HCini by

The symbol 
$$\stackrel{\Delta}{=}$$
 means is defined to equal.

$$HCini \stackrel{\triangle}{=} hr \in \{1, \dots, 12\}$$

Later, we'll see how to write this definition formally, without the "..." that stands for the informal and so on.

The next-state relation HCnxt is a formula expressing the relation between the values of hr in the old (first) state and new (second) state of a step. We let hr represent the value of hr in the old state and hr' represent its value in the new state. (The ' in hr' is read prime.) We want the next-state relation to assert that hr' equals hr+1 except if hr equals 12, in which case hr' should equal 1. Using an IF/THEN/ELSE construct with the obvious meaning, we can define HCnxt to be the next-state relation by writing

$$HCnxt \stackrel{\triangle}{=} hr' = \text{if } hr \neq 12 \text{ THEN } hr + 1 \text{ ELSE } 1$$

*HCnxt* is an ordinary mathematical formula, except that it contains primed as well as unprimed variables. Such a formula is called an *action*. An action is true or false of a step. A step that satisfies the action *HCnxt* is called an *HCnxt step*.

When an *HCnxt* step occurs, we sometimes say that *HCnxt* is *executed*. However, it would be a mistake to take this terminology seriously. An action is a formula, and formulas aren't executed.

We want our specification to be a single formula, not the pair of formulas HCini and HCnxt. This formula must assert about a behavior that (i) its initial state satisfies HCini, and (ii) each of its steps satisfies HCinx. We express (i) as the formula HCini, which we interpret as a statement about behaviors to mean that the initial state satisfies HCini. To express (ii), we use the temporal-logic operator  $\Box$  (pronounced box). The temporal formula  $\Box F$  asserts that formula F is always true. In particular,  $\Box HCnxt$  is the assertion that HCnxt is true for every step in the behavior. So,  $HCini \land \Box HCnxt$  is true of a behavior iff the initial state satisfies HCini and every step satisfies HCnxt. This formula describes all behaviors like the one in (2.1) on this page; it seems to be the specification we're looking for.

If we considered the clock only in isolation and never tried to relate it to another system, then this would be a fine specification. However, suppose the clock is part of a larger system—for example, the hour display of a weather station that displays the current hour and temperature. The state of the station is described by two variables: hr, representing the hour display, and tmp, representing the temperature display. Consider this behavior of the weather station:

$$\begin{bmatrix} hr & = 11 \\ tmp & = 23.5 \end{bmatrix} \rightarrow \begin{bmatrix} hr & = 12 \\ tmp & = 23.5 \end{bmatrix} \rightarrow \begin{bmatrix} hr & = 12 \\ tmp & = 23.4 \end{bmatrix} \rightarrow \begin{bmatrix} hr & = 1 \\ tmp & = 23.3 \end{bmatrix} \rightarrow \begin{bmatrix} hr & = 1 \\ tmp & = 23.3 \end{bmatrix} \rightarrow \cdots$$

In the second and third steps, tmp changes but hr remains the same. These steps are not allowed by  $\Box HCnxt$ , which asserts that every step must increment hr. The formula  $HCini \land \Box HCnxt$  does not describe the hour clock in the weather station.

A formula that describes any hour clock must allow steps that leave hr unchanged—in other words, hr' = hr steps. These are called stuttering steps of the clock. A specification of the hour clock should allow both HCnxt steps and stuttering steps. So, a step should be allowed iff it is either an HCnxt step or a stuttering step—that is, iff it is a step satisfying  $HCnxt \vee (hr' = hr)$ . This suggests that we adopt  $HCini \wedge \Box (HCnxt \vee (hr' = hr))$  as our specification. In TLA, we let  $[HCnxt]_{hr}$  stand for  $HCnxt \vee (hr' = hr)$ , so we can write the formula more compactly as  $HCini \wedge \Box [HCnxt]_{hr}$ .

The formula  $HCini \wedge \Box [HCnxt]_{hr}$  does allow stuttering steps. In fact, it allows the behavior

$$[hr=10] \rightarrow [hr=11] \rightarrow [hr=11] \rightarrow [hr=11] \rightarrow \cdots$$

that ends with an infinite sequence of stuttering steps. This behavior describes a clock whose display attains the value 11 and then keeps that value forever—in other words, a clock that stops at 11. In a like manner, we can represent a terminating execution of any system by an infinite behavior that ends with a sequence of nothing but stuttering steps. We have no need of finite behaviors (finite sequences of states), so we consider only infinite ones.

It's natural to require that a clock does not stop, so our specification should assert that there are infinitely many nonstuttering steps. Chapter 8 explains how to express this requirement. For now, we content ourselves with clocks that may stop, and we take as our specification of an hour clock the formula HC defined by

$$HC \stackrel{\triangle}{=} HCini \wedge \Box [HCnxt]_{hr}$$

I pronounce  $[HCnxt]_{hr}$  as  $square\ HCnxt\ sub\ hr$ .

### 2.3 A Closer Look at the Specification

A state is an assignment of values to variables, but what variables? The answer is simple: all variables. In the behavior (2.1) on page 16, [hr=1] represents some particular state that assigns the value 1 to hr. It might assign the value 23 to the variable tmp and the value  $\sqrt{-17}$  to the variable  $m\_pos$ . We can think of a state as representing a potential state of the entire universe. A state that assigns 1 to hr and a particular point in 3-space to  $m\_pos$  describes a state of the universe in which the hour clock reads 1 and the moon is in a particular place. A state that assigns  $\sqrt{-2}$  to hr doesn't correspond to any state of the universe that we recognize, because the hour clock can't display the value  $\sqrt{-2}$ . It might represent the state of the universe after a bomb fell on the clock, making its display purely imaginary.

A behavior is an infinite sequence of states—for example:

$$(2.2) \quad [hr = 11] \ \to \ [hr = 77.2] \ \to \ [hr = 78.2] \ \to \ [hr = \sqrt{-2}] \ \to \ \cdots$$

A behavior describes a potential history of the universe. The behavior (2.2) doesn't correspond to a history that we understand, because we don't know how the clock's display can change from 11 to 77.2. Whatever kind of history it represents is not one in which the clock is doing what it's supposed to.

Formula HC is a temporal formula. A temporal formula is an assertion about behaviors. We say that a behavior satisfies HC iff HC is a true assertion about the behavior. Behavior (2.1) satisfies formula HC. Behavior (2.2) does not, because HC asserts that every step satisfies HCnxt or leaves hr unchanged, and the first and third steps of (2.2) don't. (The second step,  $[hr = 77.2] \rightarrow [hr = 78.2]$ , does satisfy HCnxt.) We regard formula HC to be the specification of an hour clock because it is satisfied by exactly those behaviors that represent histories of the universe in which the clock functions properly.

If the clock is behaving properly, then its display should be an integer from 1 through 12. So, hr should be an integer from 1 through 12 in every state of any behavior satisfying the clock's specification, HC. Formula HCini asserts that hr is an integer from 1 through 12, and  $\Box HCini$  asserts that HCini is always true. So,  $\Box HCini$  should be true for any behavior satisfying HC. Another way of saying this is that HC implies  $\Box HCini$ , for any behavior. Thus, the formula  $HC \Rightarrow \Box HCini$  should be satisfied by every behavior. A temporal formula satisfied by every behavior is called a theorem, so  $HC \Rightarrow \Box HCini$  should be a theorem. It's easy to see that it is: HC implies that HCini is true initially (in the first state of the behavior), and  $\Box [HCnxt]_{hr}$  implies that each step either advances hr to its proper next value or else leaves hr unchanged. We can formalize this reasoning using the proof rules of TLA, but we're not going to delve into proofs and proof rules.

<sup>&</sup>lt;sup>1</sup>Logicians call a formula *valid* if it is satisfied by every behavior; they reserve the term *theorem* for provably valid formulas.

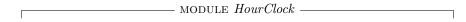
# 2.4 The Specification in TLA<sup>+</sup>

Figure 2.1 on the next page shows how the hour-clock specification can be written in TLA<sup>+</sup>. There are two versions: the ASCII version on the bottom is the actual TLA<sup>+</sup> specification, the way you type it; the typeset version on the top is one that the TLATEX program, described in Chapter 13, might produce. Before trying to understand the specification, observe the relation between the two syntaxes.

- Reserved words that appear in small upper-case letters (like EXTENDS) are written in ASCII with ordinary upper-case letters.
- When possible, symbols are represented pictorially in ASCII—for example,
   □ is typed as [] and ≠ as #. (You can also type ≠ as /=.)
- When there is no good ASCII representation, TEX notation<sup>2</sup> is used—for example,  $\in$  is typed as \in. The major exception is  $\stackrel{\triangle}{=}$ , which is typed as ==.

A complete list of symbols and their ASCII equivalents appears in Table 8 on page 273. I will usually show the typeset version of a specification; the ASCII versions of all the specifications in this book can be found through the TLA Web page.

Now let's look at what the specification says. It starts with



which begins a module named *HourClock*. TLA<sup>+</sup> specifications are partitioned into modules; the hour clock's specification consists of this single module.

Arithmetic operators like + are not built into TLA $^+$ , but are themselves defined in modules. (You might want to write a specification in which + means addition of matrices rather than numbers.) The usual operators on natural numbers are defined in the Naturals module. Their definitions are incorporated into module HourClock by the statement

EXTENDS Naturals

Every symbol that appears in a formula must either be a built-in operator of TLA<sup>+</sup>, or else it must be declared or defined. The statement

Variable hr

declares hr to be a variable.

 $<sup>^2</sup>$ The T<sub>E</sub>X typesetting system is described in *The T<sub>E</sub>Xbook* by Donald E. Knuth, published by Addison-Wesley, Reading, Massachusetts, 1986.

```
EXTENDS Naturals

VARIABLE hr
HCini \triangleq hr \in (1 ... 12)
HCnxt \triangleq hr' = \text{if } hr \neq 12 \text{ Then } hr + 1 \text{ else } 1
HC \triangleq HCini \land \Box [HCnxt]_{hr}

THEOREM HC \Rightarrow \Box HCini
```

Figure 2.1: The hour-clock specification—typeset and ASCII versions.

To define HCini, we need to express the set  $\{1, \ldots, 12\}$  formally, without the ellipsis "...". We can write this set out completely as

```
\{1, 2, 3, 4, 5, 6, 7, 8, 9, 10, 11, 12\}
```

but that's tiresome. Instead, we use the operator "...", defined in the *Naturals* module, to write this set as 1..12. In general i..j is the set of integers from i through j, for any integers i and j. (It equals the empty set if j < i.) It's now obvious how to write the definition of HCini. The definitions of HCnxt and HC are written just as before. (The ordinary mathematical operators of logic and set theory, like  $\land$  and  $\in$ , are built into  $TLA^+$ .)

The line

can appear anywhere between statements; it's purely cosmetic and has no meaning. Following it is the statement

```
THEOREM HC \Rightarrow \Box HCini
```

of the theorem that was discussed above. This statement asserts that the formula  $HC \Rightarrow \Box HCini$  is true in the context of the statement. More precisely, it

asserts that the formula follows logically from the definitions in this module, the definitions in the *Naturals* module, and the rules of TLA<sup>+</sup>. If the formula were not true, then the module would be incorrect.

The module is terminated by the symbol

The specification of the hour clock is the definition of HC, including the definitions of the formulas HCnxt and HCini and of the operators .. and + that appear in the definition of HC. Formally, nothing in the module tells us that HC rather than HCini is the clock's specification.  $TLA^+$  is a language for writing mathematics—in particular, for writing mathematical definitions and theorems. What those definitions represent, and what significance we attach to those theorems, lies outside the scope of mathematics and therefore outside the scope of  $TLA^+$ . Engineering requires not just the ability to use mathematics, but the ability to understand what, if anything, the mathematics tells us about an actual system.

# 2.5 An Alternative Specification

The Naturals module also defines the modulus operator, which we write %. The formula i % n, which mathematicians write  $i \mod n$ , is the remainder when i is divided by n. More formally, i % n is the natural number less than n satisfying i = q \* n + (i % n) for some natural number q. Let's express this condition mathematically. The Naturals module defines Nat to be the set of natural numbers, and the assertion that there exists a q in the set Nat satisfying a formula F is written  $\exists q \in Nat : F$ . Thus, if i and n are elements of Nat and n > 0, then i % n is the unique number satisfying

$$(i \% n \in 0 ... (n-1)) \land (\exists q \in Nat : i = q * n + (i \% n))$$

We can use % to simplify our hour-clock specification a bit. Observing that (11 % 12)+1 equals 12 and (12 % 12)+1 equals 1, we can define a different next-state action HCnxt2 and a different formula HC2 to be the clock specification

$$HCnxt2 \stackrel{\triangle}{=} hr' = (hr \% 12) + 1 \qquad HC2 \stackrel{\triangle}{=} HCini \land \Box [HCnxt2]_{hr}$$

Actions HCnxt and HCnxt2 are not equivalent. The step  $[hr = 24] \rightarrow [hr = 25]$  satisfies HCnxt but not HCnxt2, while the step  $[hr = 24] \rightarrow [hr = 1]$  satisfies HCnxt2 but not HCnxt. However, any step starting in a state with hr in 1 . . 12 satisfies HCnxt iff it satisfies HCnxt2. It's therefore not hard to deduce that any behavior starting in a state satisfying HCini satisfies  $\Box [HCnxt]_{hr}$  iff it satisfies  $\Box [HCnxt2]_{hr}$ . Hence, formulas HC and HC2 are equivalent. In other words,  $HC \equiv HC2$  is a theorem. It doesn't matter which of the two formulas we take to be the specification of an hour clock.

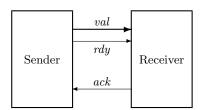
Mathematics provides infinitely many ways of expressing the same thing. The expressions 6+6, 3\*4, and 141-129 all have the same meaning; they are just different ways of writing the number 12. We could replace either instance of the number 12 in module HourClock by any of these expressions without changing the meaning of any of the module's formulas.

When writing a specification, you will often be faced with a choice of how to express something. When that happens, you should first make sure that the choices yield equivalent specifications. If they do, then you can choose the one that you feel makes the specification easiest to understand. If they don't, then you must decide which one you mean.

# Chapter 3

# An Asynchronous Interface

We now specify an interface for transmitting data between asynchronous devices. A *sender* and a *receiver* are connected as shown here.



Data is sent on val, and the rdy and ack lines are used for synchronization. The sender must wait for an acknowledgment (an Ack) for one data item before it can send the next. The interface uses the standard two-phase handshake protocol, described by the following sample behavior:

$$\begin{bmatrix} val & = 26 \\ rdy & = 0 \\ ack & = 0 \end{bmatrix} \xrightarrow{Send 37} \begin{bmatrix} val & = 37 \\ rdy & = 1 \\ ack & = 0 \end{bmatrix} \xrightarrow{Ack} \begin{bmatrix} val & = 37 \\ rdy & = 1 \\ ack & = 1 \end{bmatrix} \xrightarrow{Send 4} \xrightarrow{Ack} \begin{bmatrix} val & = 4 \\ rdy & = 0 \\ ack & = 1 \end{bmatrix} \xrightarrow{Ack} \begin{bmatrix} val & = 4 \\ rdy & = 0 \\ ack & = 0 \end{bmatrix} \xrightarrow{Send 19} \begin{bmatrix} val & = 19 \\ rdy & = 1 \\ ack & = 0 \end{bmatrix} \xrightarrow{Ack} \cdots$$

(It doesn't matter what value val has in the initial state.)

It's easy to see from this sample behavior what the set of all possible behaviors should be—once we decide what the data values are that can be sent. But, before writing the TLA<sup>+</sup> specification that describes these behaviors, let's look at what I've just done.

In writing this behavior, I made the decision that val and rdy should change in a single step. The values of the variables val and rdy represent voltages

on some set of wires in the physical device. Voltages on different wires don't change at precisely the same instant. I decided to ignore this aspect of the physical system and pretend that the values of val and rdy represented by those voltages change instantaneously. This simplifies the specification, but at the price of ignoring what may be an important detail of the system. In an actual implementation of the protocol, the voltage on the rdy line shouldn't change until the voltages on the val lines have stabilized; but you won't learn that from my specification. Had I wanted the specification to convey this requirement, I would have written a behavior in which the value of val and the value of rdy change in separate steps.

A specification is an abstraction. It describes some aspects of the system and ignores others. We want the specification to be as simple as possible, so we want to ignore as many details as we can. But, whenever we omit some aspect of the system from the specification, we admit a potential source of error. With my specification, we can verify the correctness of a system that uses this interface, and the system could still fail because the implementer didn't know that the val line should stabilize before the rdy line is changed.

The hardest part of writing a specification is choosing the proper abstraction. I can teach you about TLA<sup>+</sup>, so expressing an abstract view of a system as a TLA<sup>+</sup> specification becomes a straightforward task. But I don't know how to teach you about abstraction. A good engineer knows how to abstract the essence of a system and suppress the unimportant details when specifying and designing it. The art of abstraction is learned only through experience.

When writing a specification, you must first choose the abstraction. In a  $TLA^+$  specification, this means choosing the variables that represent the system's state and the granularity of the steps that change those variables' values. Should the rdy and ack lines be represented as separate variables or as a single variable? Should val and rdy change in one step, two steps, or an arbitrary number of steps? To help make these choices, I recommend that you start by writing the first few steps of one or two sample behaviors, just as I did at the beginning of this section. Chapter 7 has more to say about these choices.

## 3.1 The First Specification

Let's specify the asynchronous interface with a module AsynchInterface. The specification uses subtraction of natural numbers, so our module EXTENDS the Naturals module to incorporate the definition of the subtraction operator "—". We next decide what the possible values of val should be—that is, what data values may be sent. We could write a specification that places no restriction on the data values. The specification could allow the sender first to send 37, then to send  $\sqrt{-15}$ , and then to send Nat (the entire set of natural numbers). However, any real device can send only a restricted set of values. We could pick

some specific set—for example, 32-bit numbers. However, the protocol is the same regardless of whether it's used to send 32-bit numbers or 128-bit numbers. So, we compromise between the two extremes of allowing anything to be sent and allowing only 32-bit numbers to be sent by assuming only that there is some set Data of data values that may be sent. The constant Data is a parameter of the specification. It's declared by the statement

CONSTANT Data

Our three variables are declared by

```
Variables val, rdy, ack
```

The keywords VARIABLE and VARIABLES are synonymous, as are CONSTANT and CONSTANTS.

The variable rdy can assume any value—for example, -1/2. That is, there exist states that assign the value -1/2 to rdy. When discussing the specification, we usually say that rdy can assume only the values 0 and 1. What we really mean is that the value of rdy equals 0 or 1 in every state of any behavior satisfying the specification. But a reader of the specification shouldn't have to understand the complete specification to figure this out. We can make the specification easier to understand by telling the reader what values the variables can assume in a behavior that satisfies the specification. We could do this with comments, but I prefer to use a definition like this one:

$$TypeInvariant \triangleq (val \in Data) \land (rdy \in \{0,1\}) \land (ack \in \{0,1\})$$

I call the set  $\{0,1\}$  the type of rdy, and I call TypeInvariant a type invariant. Let's define type and some other terms more precisely.

- A state function is an ordinary expression (one with no prime or  $\Box$ ) that can contain variables and constants.
- A state predicate is a Boolean-valued state function.
- An invariant Inv of a specification Spec is a state predicate such that  $Spec \Rightarrow \Box Inv$  is a theorem.
- A variable v has  $type\ T$  in a specification Spec iff  $v \in T$  is an invariant of Spec.

We can make the definition of *TypeInvariant* easier to read by writing it as follows.

$$TypeInvariant \triangleq \wedge val \in Data \\ \wedge rdy \in \{0, 1\} \\ \wedge ack \in \{0, 1\}$$

Each conjunct begins with a  $\land$  and must lie completely to the right of that  $\land$ . (The conjunct may occupy multiple lines). We use a similar notation for disjunctions. When using this bulleted-list notation, the  $\land$ 's or  $\lor$ 's must line up precisely (even in the ASCII input). Because the indentation is significant, we can eliminate parentheses, making this notation especially useful when conjunctions and disjunctions are nested.

The formula *TypeInvariant* will not appear as part of the specification. We do not assume that *TypeInvariant* is an invariant; the specification should imply that it is. In fact, its invariance will be asserted as a theorem.

The initial predicate is straightforward. Initially, val can equal any element of Data. We can start with rdy and ack either both 0 or both 1.

$$Init \stackrel{\triangle}{=} \wedge val \in Data$$
$$\wedge rdy \in \{0, 1\}$$
$$\wedge ack = rdy$$

Now for the next-state action Next. A step of the protocol either sends a value or receives a value. We define separately the two actions Send and Rcv that describe the sending and receiving of a value. A Next step (one satisfying action Next) is either a Send step or a Rcv step, so it is a  $Send \vee Rcv$  step. Therefore, Next is defined to equal  $Send \vee Rcv$ . Let's now define Send and Rcv.

We say that action Send is enabled in a state from which it is possible to take a Send step. From the sample behavior above, we see that Send is enabled iff rdy equals ack. Usually, the first question we ask about an action is, when is it enabled? So, the definition of an action usually begins with its enabling condition. The first conjunct in the definition of Send is therefore rdy = ack. The next conjuncts tell us what the new values of the variables val, rdy, and ack are. The new value val' of val can be any element of Data—that is, any value satisfying  $val' \in Data$ . The value of rdy changes from 0 to 1 or from 1 to 0, so rdy' equals 1 - rdy (because 1 = 1 - 0 and 0 = 1 - 1). The value of ack is left unchanged.

TLA<sup>+</sup> defines UNCHANGED v to mean that the expression v has the same value in the old and new states. More precisely, UNCHANGED v equals v' = v, where v' is the expression obtained from v by priming all its variables. So, we define Send by

$$Send \triangleq \wedge rdy = ack$$
$$\wedge val' \in Data$$
$$\wedge rdy' = 1 - rdy$$
$$\wedge UNCHANGED ack$$

(I could have written ack' = ack instead of unchanged ack, but I prefer to use the unchanged construct in specifications.)

A Rcv step is enabled iff rdy is different from ack; it complements the value of ack and leaves val and rdy unchanged. Both val and rdy are left unchanged iff

```
– MODULE AsynchInterface —
EXTENDS Naturals
CONSTANT Data
VARIABLES val, rdy, ack
\textit{TypeInvariant} \;\; \stackrel{\Delta}{=} \;\; \land \; val \in Data
                              \land \ rdy \in \{0,1\}
                               \land ack \in \{0,1\}
\overline{Init} \quad \stackrel{\Delta}{=} \ \land \ val \in Data
              \land rdy \in \{0,1\}
              \land \ ack = rdy
Send \stackrel{\Delta}{=} \wedge rdy = ack
              \land val' \in Data
              \wedge rdy' = 1 - rdy
              \land UNCHANGED ack
Rcv \stackrel{\triangle}{=} \wedge rdy \neq ack
              \wedge \ ack' = 1 - ack
              \land UNCHANGED \langle val, rdy \rangle
Next \triangleq Send \lor Rcv
Spec \stackrel{\triangle}{=} Init \wedge \Box [Next]_{\langle val, rdy, ack \rangle}
THEOREM Spec \Rightarrow \Box TypeInvariant
```

Figure 3.1: Our first specification of an asynchronous interface.

the pair of values val, rdy is left unchanged. TLA<sup>+</sup> uses angle brackets  $\langle$  and  $\rangle$  to enclose ordered tuples, so Rcv asserts that  $\langle val, rdy \rangle$  is left unchanged. (Angle brackets are typed in ASCII as << and >>.) The definition of Rcv is therefore

$$Rcv \triangleq \land rdy \neq ack$$
  
  $\land ack' = 1 - ack$   
  $\land UNCHANGED \langle val, rdy \rangle$ 

As in our clock example, the complete specification Spec should allow stuttering steps—in this case, ones that leave all three variables unchanged. So, Spec allows steps that leave  $\langle val, rdy, ack \rangle$  unchanged. Its definition is

$$Spec \stackrel{\triangle}{=} Init \wedge \Box [Next]_{\langle val, rdy, ack \rangle}$$

Module AsynchInterface also asserts the invariance of TypeInvariant. It appears in full in Figure 3.1 on this page.

# 3.2 Another Specification

Module AsynchInterface is a fine description of the interface and its handshake protocol. However, it's not well suited for helping to specify systems that use the interface. Let's rewrite the interface specification in a form that makes it more convenient to use as part of a larger specification.

The first problem with the original specification is that it uses three variables to describe a single interface. A system might use several different instances of the interface. To avoid a proliferation of variables, we replace the three variables val, rdy, ack with a single variable chan (short for channel). A mathematician would do this by letting the value of chan be an ordered triple—for example, a state  $[chan = \langle -1/2, 0, 1 \rangle]$  might replace the state with val = -1/2, rdy = 0, and ack = 1. But programmers have learned that using tuples like this leads to mistakes; it's easy to forget if the ack line is represented by the second or third component. TLA+ therefore provides records in addition to more conventional mathematical notation.

Let's represent the state of the channel as a record with val, rdy, and ack fields. If r is such a record, then r.val is its val field. The type invariant asserts that the value of chan is an element of the set of all such records r in which r.val is an element of the set Data and r.rdy and r.ack are elements of the set  $\{0,1\}$ . This set of records is written

```
[val: Data, rdy: \{0,1\}, ack: \{0,1\}]
```

The fields of a record are not ordered, so it doesn't matter in what order we write them. This same set of records can also be written as

```
[ack: \{0,1\}, val: Data, rdy: \{0,1\}]
```

Initially, chan can equal any element of this set whose ack and rdy fields are equal, so the initial predicate is the conjunction of the type invariant and the condition chan.ack = chan.rdy.

A system that uses the interface may perform an operation that sends some data value d and performs some other changes that depend on the value d. We'd like to represent such an operation as an action that is the conjunction of two separate actions: one that describes the sending of d and the other that describes the other changes. Thus, instead of defining an action Send that sends some unspecified data value, we define the action Send(d) that sends data value d. The next-state action is satisfied by a Send(d) step, for some d in Data, or a Rcv step. (The value received by a Rcv step equals chan.val.) Saying that a step is a Send(d) step for some d in Data means that there exists a d in Data such that the step satisfies Send(d)—in other words, that the step is an  $\exists d \in Data : Send(d)$  step. So we define

$$Next \stackrel{\triangle}{=} (\exists d \in Data : Send(d)) \lor Rcv$$

The Send(d) action asserts that chan' equals the record r such that

$$r.val = d$$
  $r.rdy = 1 - chan.rdy$   $r.ack = chan.ack$ 

This record is written in TLA<sup>+</sup> as

$$[val \mapsto d, rdy \mapsto 1 - chan.rdy, ack \mapsto chan.ack]$$

(The symbol  $\mapsto$  is typed in ASCII as |->.) Since the fields of records are not ordered, this record can just as well be written

$$[ack \mapsto chan.ack, val \mapsto d, rdy \mapsto 1 - chan.rdy]$$

The enabling condition of Send(d) is that the rdy and ack lines are equal, so we can define

$$Send(d) \triangleq \\ \wedge chan.rdy = chan.ack \\ \wedge chan' = [val \mapsto d, rdy \mapsto 1 - chan.rdy, ack \mapsto chan.ack]$$

This is a perfectly good definition of Send(d). However, I prefer a slightly different one. We can describe the value of chan' by saying that it is the same as the value of chan except that its val field equals d and its rdy field equals 1 - chan.rdy. In TLA<sup>+</sup>, we can write this value as

$$[chan \ EXCEPT \ !.val = d. \ !.rdy = 1 - chan.rdy]$$

Think of the ! as standing for the new record that the EXCEPT expression forms by modifying chan. So, the expression can be read as the record ! that is the same as chan except !.val equals d and !.rdy equals 1 - chan.rdy. In the expression that !.rdy equals, the symbol @ stands for chan.rdy, so we can write this EXCEPT expression as

[chan except 
$$!.val = d$$
,  $!.rdy = 1 - @]$ 

In general, for any record r, the expression

$$[r \text{ EXCEPT } !.c_1 = e_1, \ldots, !.c_n = e_n]$$

is the record obtained from r by replacing  $r.c_i$  with  $e_i$ , for each i in 1...n. An @ in the expression  $e_i$  stands for  $r.c_i$ . Using this notation, we define

$$Send(d) \triangleq \land chan.rdy = chan.ack$$
  
  $\land chan' = [chan \text{ EXCEPT } !.val = d, !.rdy = 1 - @]$ 

The definition of Rcv is straightforward. A value can be received when chan.rdy does not equal chan.ack, and receiving the value complements chan.ack:

$$Rcv \triangleq \land chan.rdy \neq chan.ack$$
  
  $\land chan' = [chan \text{ EXCEPT } !.ack = 1 - @]$ 

The complete specification appears in Figure 3.2 on the next page.

```
EXTENDS Naturals
CONSTANT Data
VARIABLE chan

TypeInvariant \triangleq chan \in [val: Data, rdy: \{0,1\}, ack: \{0,1\}]

Init \triangleq \wedge TypeInvariant
\wedge chan.ack = chan.rdy

Send(d) \triangleq \wedge chan.rdy = chan.ack
\wedge chan' = [chan except !.val = d, !.rdy = 1 - @]

Rev \triangleq \wedge chan.rdy \neq chan.ack
\wedge chan' = [chan except !.ack = 1 - @]

Next \triangleq (\exists d \in Data : Send(d)) \vee Rev

Spec \triangleq Init \wedge \Box[Next]_{chan}

THEOREM Spec \Rightarrow \Box TypeInvariant
```

**Figure 3.2:** Our second specification of an asynchronous interface.

### 3.3 Types: A Reminder

As defined in Section 3.1, a variable v has type T in specification Spec iff  $v \in T$  is an invariant of Spec. Thus, hr has type 1 ... 12 in the specification HC of the hour clock. This assertion does not mean that the variable hr can assume only values in the set 1 ... 12. A state is an arbitrary assignment of values to variables, so there exist states in which the value of hr is  $\sqrt{-2}$ . The assertion does mean that, in every behavior satisfying formula HC, the value of hr is an element of 1 ... 12.

If you are used to types in programming languages, it may seem strange that TLA<sup>+</sup> allows a variable to assume any value. Why not restrict our states to ones in which variables have the values of the right type? In other words, why not add a formal type system to TLA<sup>+</sup>? A complete answer would take us too far afield. The question is addressed further in Section 6.2. For now, remember that TLA<sup>+</sup> is an untyped language. Type correctness is just a name for a certain invariance property. Assigning the name *TypeInvariant* to a formula gives it no special status.

3.4. DEFINITIONS 31

#### 3.4 Definitions

Let's examine what a definition means. If Id is a simple identifier like Init or Spec, then the definition  $Id \triangleq exp$  defines Id to be synonymous with the expression exp. Replacing Id by exp, or vice-versa, in any expression does not change the meaning of that expression. This replacement must be done after the expression is parsed, not in the "raw input". For example, the definition  $x \triangleq a + b$  makes x \* c equal to (a + b) \* c, not to a + b \* c, which equals a + (b \* c).

The definition of Send has the form  $Id(p) \triangleq exp$ , where Id and p are identifiers. For any expression e, this defines Id(e) to be the expression obtained by substituting e for p in exp. For example, the definition of Send in the Channel module defines Send(-5) to equal

```
\land chan.rdy = chan.ack
 \land chan' = [chan Except !.val = -5, !.rdy = 1 - @]
```

Send(e) is an expression, for any expression e. Thus, we can write the formula  $Send(-5) \wedge (chan.ack = 1)$ . The identifier Send by itself is not an expression, and  $Send \wedge (chan.ack = 1)$  is not a grammatically well-formed string. It's non-syntactic nonsense, like a + \*b +.

We say that *Send* is an *operator* that takes a single argument. We define operators that take more than one argument in the obvious way, the general form being

$$(3.1) \quad Id(p_1, \ldots, p_n) \stackrel{\triangle}{=} exp$$

where the  $p_i$  are distinct identifiers and exp is an expression. We can consider defined identifiers like Init and Spec to be operators that take no argument, but we generally use operator to mean an operator that takes one or more arguments.

I will use the term symbol to mean an identifier like Send or an operator symbol like +. Every symbol that is used in a specification must either be a built-in operator of  $TLA^+$  (like  $\in$ ) or it must be declared or defined. Every symbol declaration or definition has a scope within which the symbol may be used. The scope of a Variable or constant declaration, and of a definition, is the part of the module that follows it. Thus, we can use Init in any expression that follows its definition in module Channel. The statement extends Naturals extends the scope of symbols like + defined in the Naturals module to the Channel module.

The operator definition (3.1) implicitly includes a declaration of the identifiers  $p_1, \ldots, p_n$  whose scope is the expression exp. An expression of the form

$$\exists v \in S : exp$$

has a declaration of v whose scope is the expression exp. Thus the identifier v has a meaning within the expression exp (but not within the expression S).

A symbol cannot be declared or defined if it already has a meaning. The expression

```
(\exists v \in S : exp1) \land (\exists v \in T : exp2)
```

is all right, because neither declaration of v lies within the scope of the other. Similarly, the two declarations of the symbol d in the *Channel* module (in the definition of Send and in the expression  $\exists d$  in the definition of Next) have disjoint scopes. However, the expression

$$(\exists v \in S : (exp1 \land \exists v \in T : exp2))$$

is illegal because the declaration of v in the second  $\exists v$  lies inside the scope of its declaration in the first  $\exists v$ . Although conventional mathematics and programming languages allow such redeclarations, TLA<sup>+</sup> forbids them because they can lead to confusion and errors.

#### 3.5 Comments

Even simple specifications like the ones in modules AsynchInterface and Channel can be hard to understand from the mathematics alone. That's why I began with an intuitive explanation of the interface. That explanation made it easier for you to understand formula Spec in the module, which is the actual specification. Every specification should be accompanied by an informal prose explanation. The explanation may be in an accompanying document, or it may be included as comments in the specification.

Figure 3.3 on the next page shows how the hour clock's specification in module *HourClock* might be explained by comments. In the typeset version, comments are distinguished from the specification itself by the use of a different font. As shown in the figure, TLA<sup>+</sup> provides two ways of writing comments in the ASCII version. A comment may appear anywhere enclosed between (\* and \*). An end-of-line comment is preceded by \\*. Comments may be nested, so you can comment out a section of a specification by enclosing it between (\* and \*), even if the section contains comments.

A comment almost always appears on a line by itself or at the end of a line. I put a comment between HCnxt and  $\stackrel{\triangle}{=}$  just to show that it can be done.

To save space, I will write few comments in the example specifications. But specifications should have lots of comments. Even if there is an accompanying document describing the system, comments are needed to help the reader understand how the specification formalizes that description.

Comments can help solve a problem posed by the logical structure of a specification. A symbol has to be declared or defined before it can be used. In module *Channel*, the definition of *Spec* has to follow the definition of *Next*, which has to follow the definitions of *Send* and *Rcv*. But it's usually easiest to

3.5. COMMENTS 33

```
- module HourClock -
 This module specifies a digital clock that displays the current hour. It ignores real
 time, not specifying when the display can change.
EXTENDS Naturals
VARIABLE hr Variable hr represents the display.
HCini \stackrel{\triangle}{=} hr \in (1...12) Initially, hr can have any value from 1 through 12.
HCnxt This is a weird place for a comment. \stackrel{\Delta}{=}
 The value of hr cycles from 1 through 12.
 hr' = \text{if } hr \neq 12 \text{ then } hr + 1 \text{ else } 1
HC \triangleq HCini \wedge \Box [HCnxt]_{hr}
 The complete spec. It permits the clock to stop.
THEOREM HC \Rightarrow \Box HCini Type-correctness of the spec.
 ----- MODULE HourClock -----
  (* This module specifies a digital clock that displays *)
  (* the current hour. It ignores real time, not
                                                      *)
  (* specifying when the display can change.
  EXTENDS Naturals
VARIABLE hr
              \* Variable hr represents the display.
HCini == hr \setminus in (1 .. 12)
                         \* Initially, hr can have any
                           \* value from 1 through 12.
HCnxt (* This is a weird place for a comment. *) ==
  (* The value of hr cycles from 1 through 12.
  hr' = IF hr # 12 THEN hr + 1 ELSE 1
HC == HCini /\ [][HCnxt]_hr
  (* The complete spec. It permits the clock to stop. *)
THEOREM HC => [] HCini \* Type-correctness of the spec.
_____
```

**Figure 3.3:** The hour-clock specification with comments.

understand a top-down description of a system. We would probably first want to read the declarations of *Data* and *chan*, then the definition of *Spec*, then the definitions of *Init* and *Next*, and then the definitions of *Send* and *Rcv*. In other words, we want to read the specification more or less from bottom to top. This is easy enough to do for a module as short as *Channel*; it's inconvenient for longer specifications. We can use comments to guide the reader through a longer specification. For example, we could precede the definition of *Send* in the *Channel* module with the comment

Actions Send and Rcv below are the disjuncts of the next-state action Next.

The module structure also allows us to choose the order in which a specification is read. For example, we can rewrite the hour-clock specification by splitting the *HourClock* module into three separate modules:

HCVar A module that declares the variable hr.

HCActions A module that EXTENDS modules Naturals and HCVar and defines HCini and HCnxt.

HCSpec A module that EXTENDS module HCActions, defines formula HC, and asserts the type-correctness theorem.

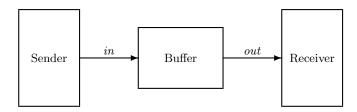
The EXTENDS relation implies a logical ordering of the modules: HCVar precedes HCActions, which precedes HCSpec. But the modules don't have to be read in that order. The reader can be told to read HCVar first, then HCSpec, and finally HCActions. The INSTANCE construct introduced below in Chapter 4 provides another tool for modularizing specifications.

Splitting a tiny specification like *HourClock* in this way would be ludicrous. But the proper splitting of modules can help make a large specification easier to read. When writing a specification, you should decide in what order it should be read. You can then design the module structure to permit reading it in that order, when each individual module is read from beginning to end. Finally, you should ensure that the comments within each module make sense when the different modules are read in the appropriate order.

# Chapter 4

# A FIFO

Our next example is a FIFO buffer, called a FIFO for short—a device with which a sender process transmits a sequence of values to a receiver. The sender and receiver use two channels, in and out, to communicate with the buffer:



Values are sent over *in* and *out* using the asynchronous protocol specified by the *Channel* module of Figure 3.2 on page 30. The system's specification will allow behaviors with four kinds of nonstuttering steps: *Send* and *Rcv* steps on both the *in* channel and the *out* channel.

# 4.1 The Inner Specification

The specification of the FIFO first extends modules *Naturals* and *Sequences*. The *Sequences* module defines operations on finite sequences. We represent a finite sequence as a tuple, so the sequence of three numbers 3, 2, 1 is the triple  $\langle 3, 2, 1 \rangle$ . The *Sequences* module defines the following operators on sequences:

Seq(S) The set of all sequences of elements of the set S. For example,  $\langle 3,7 \rangle$  is an element of Seq(Nat).

Head(s) The first element of sequence s. For example,  $Head(\langle 3,7 \rangle)$  equals 3.

36 CHAPTER 4. A FIFO

Tail(s) The tail of sequence s, which consists of s with its head removed. For example,  $Tail(\langle 3,7 \rangle)$  equals  $\langle 7 \rangle$ .

- Append(s, e) The sequence obtained by appending element e to the tail of sequence s. For example,  $Append(\langle 3, 7 \rangle, 3)$  equals  $\langle 3, 7, 3 \rangle$ .
- $s \circ t$  The sequence obtained by concatenating the sequences s and t. For example,  $\langle 3, 7 \rangle \circ \langle 3 \rangle$  equals  $\langle 3, 7, 3 \rangle$ . (We type  $\circ$  in ASCII as  $\setminus$  o.)
- Len(s) The length of sequence s. For example,  $Len(\langle 3,7 \rangle)$  equals 2.

The FIFO's specification continues by declaring the constant Message, which represents the set of all messages that can be sent.<sup>1</sup> It then declares the variables. There are three variables: in and out, representing the channels, and a third variable q that represents the queue of buffered messages. The value of q is the sequence of messages that have been sent by the sender but not yet received by the receiver. (Section 4.3 has more to say about this additional variable q.)

We want to use the definitions in the *Channel* module to specify operations on the channels *in* and *out*. This requires two instances of that module—one in which the variable *chan* of the *Channel* module is replaced with the variable *in* of our current module, and the other in which *chan* is replaced with *out*. In both instances, the constant *Data* of the *Channel* module is replaced with *Message*. We obtain the first of these instances with the statement

$$InChan \stackrel{\triangle}{=} Instance Channel With Data \leftarrow Message, chan \leftarrow in$$

For every symbol  $\sigma$  defined in module *Channel*, this defines  $InChan!\sigma$  to have the same meaning in the current module as  $\sigma$  had in module *Channel*, except with *Message* substituted for *Data* and *in* substituted for *chan*. For example, this statement defines InChan! TypeInvariant to equal

$$in \in [val : Message, rdy : \{0, 1\}, ack : \{0, 1\}]$$

(The statement does *not* define *InChan!Data* because *Data* is declared, not defined, in module *Channel*.) We introduce our second instance of the *Channel* module with the analogous statement

 $OutChan \stackrel{\Delta}{=} Instance Channel With Data \leftarrow Message, chan \leftarrow out$ 

The initial states of the in and out channels are specified by InChan!Init and OutChan!Init. Initially, no messages have been sent or received, so q should

 $<sup>^1</sup>$ I like to use a singular noun like *Message* rather than a plural like *Messages* for the name of a set. That way, the  $\in$  in the expression  $m \in Message$  can be read is a. This is the same convention that most programmers use for naming types.

equal the empty sequence. The empty sequence is the 0-tuple (there's only one, and it's written  $\langle \rangle$ ), so we define the initial predicate to be

$$Init \stackrel{\triangle}{=} \wedge InChan!Init \\ \wedge OutChan!Init \\ \wedge q = \langle \rangle$$

We next define the type invariant. The type invariants for in and out come from the *Channel* module, and the type of q is the set of finite sequences of messages. The type invariant for the FIFO specification is therefore

$$TypeInvariant \triangleq \land InChan! TypeInvariant \land OutChan! TypeInvariant \land q \in Seq(Message)$$

The four kinds of nonstuttering steps allowed by the next-state action are described by four actions:

SSend(msg) The sender sends message msg on the in channel.

BufRcv The buffer receives the message from the in channel and ap-

pends it to the tail of q.

BufSend The buffer removes the message from the head of q and sends

it on channel out.

RRcv The receiver receives the message from the out channel.

The definitions of these actions, along with the rest of the specification, are in module *InnerFIFO* of Figure 4.1 on the next page. The reason for the adjective *Inner* is explained in Section 4.3 below.

# 4.2 Instantiation Examined

The INSTANCE statement is seldom used except in one idiom for hiding variables, which is described in Section 4.3. So, most readers can skip this section and go directly to page 41.

#### 4.2.1 Instantiation Is Substitution

Consider the definition of Next in module Channel (page 30). We can remove every defined symbol that appears in that definition by using the symbol's definition. For example, we can eliminate the expression Send(d) by expanding the definition of Send. We can repeat this process. For example, the "-" that appears in the expression 1-@ (obtained by expanding the definition of Send)

CHAPTER 4. A FIFO

```
– module InnerFIFO -
EXTENDS Naturals, Sequences
CONSTANT Message
Variables in, out, q
InChan \stackrel{\triangle}{=} Instance \ Channel \ With \ Data \leftarrow Message, \ chan \leftarrow in
OutChan \triangleq Instance Channel With Data \leftarrow Message, chan \leftarrow out
Init \stackrel{\triangle}{=} \wedge InChan!Init
             \land OutChan!Init
             \land q = \langle \rangle
TypeInvariant \triangleq \land InChan! TypeInvariant
                           \land OutChan! TypeInvariant
                           \land q \in Seq(Message)
SSend(msq) \stackrel{\triangle}{=} \wedge InChan!Send(msq)
                                                             Send msq on channel in.
                        \land UNCHANGED \langle out, q \rangle
BufRcv \triangleq \land InChan!Rcv
                                                        Receive message from channel in
                  \land q' = Append(q, in.val)
                                                           and append it to tail of q.
                  \land UNCHANGED out
BufSend \stackrel{\Delta}{=} \land q \neq \langle \rangle
                                                             Enabled only if q is nonempty.
                   \wedge \ \mathit{OutChan!Send}(\mathit{Head}(q)) \quad \mathsf{Send} \ \mathit{Head}(q) \ \mathsf{on} \ \mathsf{channel} \ \mathit{out}
                   \wedge q' = Tail(q)
                                                                and remove it from q.
                   \wedge unchanged in
RRcv \triangleq \land OutChan!Rcv
                                                  Receive message from channel out.
               \land UNCHANGED \langle in, q \rangle
Next \stackrel{\triangle}{=} \lor \exists msg \in Message : SSend(msg)
              \vee BufRcv
              \vee BufSend
              \vee RRcv
Spec \stackrel{\triangle}{=} Init \wedge \Box [Next]_{\langle in, out, q \rangle}
Theorem Spec \Rightarrow \Box TypeInvariant
```

**Figure 4.1:** The specification of a FIFO, with the internal variable q visible.

can be eliminated by using the definition of "–" from the *Naturals* module. Continuing in this way, we eventually obtain a definition for *Next* in terms of only the built-in operators of TLA<sup>+</sup> and the parameters *Data* and *chan* of the *Channel* module. We consider this to be the "real" definition of *Next* in module *Channel*. The statement

$$InChan \stackrel{\triangle}{=} Instance Channel With Data \leftarrow Message, chan \leftarrow in$$

in module *InnerFIFO* defines *InChan!Next* to be the formula obtained from this real definition of *Next* by substituting *Message* for *Data* and *in* for *chan*. This defines *InChan!Next* in terms of only the built-in operators of TLA<sup>+</sup> and the parameters *Message* and *in* of module *InnerFIFO*.

Let's now consider an arbitrary instance statement

$$IM \stackrel{\Delta}{=} INSTANCE M WITH  $p_1 \leftarrow e_1, \ldots, p_n \leftarrow e_n$$$

Let  $\Sigma$  be a symbol defined in module M and let d be its "real" definition. The INSTANCE statement defines  $IM!\Sigma$  to have as its real definition the expression obtained from d by replacing all instances of  $p_i$  by the expression  $e_i$ , for each i. The definition of  $IM!\Sigma$  must contain only the parameters (declared constants and variables) of the current module, not the ones of module M. Hence, the  $p_i$  must consist of all the parameters of module M. The  $e_i$  must be expressions that are meaningful in the current module.

#### 4.2.2 Parametrized Instantiation

The FIFO specification uses two instances of module *Channel*—one with *in* substituted for *chan* and the other with *out* substituted for *chan*. We could instead use a single parametrized instance by putting the following statement in module *InnerFIFO*:

$$Chan(ch) \stackrel{\Delta}{=} INSTANCE \ Channel \ WITH \ Data \leftarrow Message, chan \leftarrow ch$$

For any symbol  $\Sigma$  defined in module *Channel* and any expression exp, this defines  $Chan(exp)!\Sigma$  to equal formula  $\Sigma$  with Message substituted for Data and exp substituted for chan. The Rcv action on channel in could then be written Chan(in)!Rcv, and the Send(msg) action on channel out could be written Chan(out)!Send(msg).

The instantiation above defines Chan!Send to be an operator with two arguments. Writing Chan(out)!Send(msg) instead of Chan!Send(out, msg) is just an idiosyncrasy of the syntax. It is no stranger than the syntax for infix operators, which has us write a + b instead of +(a, b).

Parametrized instantiation is used almost exclusively in the TLA<sup>+</sup> idiom for variable hiding, described in Section 4.3. You can use that idiom without understanding it, so you probably don't need to know anything about parametrized instantiation.

40 CHAPTER 4. A FIFO

#### 4.2.3 Implicit Substitutions

The use of *Message* as the name for the set of transmitted values in the FIFO specification is a bit strange, since we had just used the name *Data* for the analogous set in the asynchronous channel specifications. Suppose we had used *Data* in place of *Message* as the constant parameter of module *InnerFIFO*. The first instantiation statement would then have been

$$InChan \stackrel{\triangle}{=} Instance Channel With Data \leftarrow Data, chan \leftarrow in$$

The substitution  $Data \leftarrow Data$  indicates that the constant parameter Data of the instantiated module Channel is replaced with the expression Data of the current module. TLA<sup>+</sup> allows us to drop any substitution of the form  $\Sigma \leftarrow \Sigma$ , for a symbol  $\Sigma$ . So, the statement above can be written as

$$InChan \stackrel{\triangle}{=} INSTANCE Channel WITH chan \leftarrow in$$

We know there is an implied  $Data \leftarrow Data$  substitution because an Instance statement must have a substitution for every parameter of the instantiated module. If some parameter p has no explicit substitution, then there is an implicit substitution  $p \leftarrow p$ . This means that the Instance statement must lie within the scope of a declaration or definition of the symbol p.

It is quite common to instantiate a module with this kind of implicit substitution. Often, every parameter has an implicit substitution, in which case the list of explicit substitutions is empty. The WITH is then omitted.

#### 4.2.4 Instantiation Without Renaming

So far, all the instantiations we've used have been with renaming. For example, the first instantiation of module *Channel* renames the defined symbol *Send* as *InChan! Send*. This kind of renaming is necessary if we are using multiple instances of the module, or a single parametrized instance. The two instances *InChan! Init* and *OutChan! Init* of *Init* in module *InnerFIFO* are different formulas, so they need different names.

Sometimes we need only a single instance of a module. For example, suppose we are specifying a system with only a single asynchronous channel. We then need only one instance of *Channel*, so we don't have to rename the instantiated symbols. In that case, we can write something like

```
INSTANCE Channel WITH Data \leftarrow D, chan \leftarrow x
```

This instantiates Channel with no renaming, but with substitution. Thus, it defines Rcv to be the formula of the same name from the Channel module, except with D substituted for Data and x substituted for chan. The expressions substituted for an instantiated module's parameters must be defined. So, this INSTANCE statement must be within the scope of the definitions or declarations of D and x.

# 4.3 Hiding the Queue

Module InnerFIFO of Figure 4.1 defines Spec to be  $Init \land \Box [Next]_{...}$ , the sort of formula we've become accustomed to as a system specification. However, formula Spec describes the value of variable q, as well as of the variables in and out. The picture of the FIFO system I drew on page 35 shows only channels in and out; it doesn't show anything inside the boxes. A specification of the FIFO should describe only the values sent and received on the channels. The variable q, which represents what's going on inside the box labeled Buffer, is used to specify what values are sent and received. It is an internal variable and, in the final specification, it should be hidden.

In TLA, we hide a variable with the existential quantifier  $\exists$  of temporal logic. The formula  $\exists x : F$  is true of a behavior iff there exists some sequence of values—one in each state of the behavior—that can be assigned to the variable x that will make formula F true. (The meaning of  $\exists$  is defined more precisely in Section 8.8.)

The obvious way to write a FIFO specification in which q is hidden is with the formula  $\exists q : Spec$ . However, we can't put this definition in module InnerFIFO because q is already declared there, and a formula  $\exists q : \dots$  would redeclare it. Instead, we use a new module with a parametrized instantiation of the InnerFIFO module (see Section 4.2.2 on page 39):

```
CONSTANT Message

VARIABLES in, out

Inner(q) \triangleq Instance InnerFIFO

Spec \triangleq \exists q : Inner(q)! Spec
```

Observe that the INSTANCE statement is an abbreviation for

```
Inner(q) \triangleq Instance \ InnerFIFO
WITH q \leftarrow q, \ in \leftarrow in, \ out \leftarrow out, \ Message \leftarrow Message
```

The variable parameter q of module InnerFIFO is instantiated with the parameter q of the definition of Inner. The other parameters of the InnerFIFO module are instantiated with the parameters of module FIFO.

If this seems confusing, don't worry about it. Just learn the TLA<sup>+</sup> idiom for hiding variables used here and be content with its intuitive meaning. In fact, for most applications, there's no need to hide variables in the specification. You can just write the inner specification and note in the comments which variables should be regarded as visible and which as internal (hidden).

42 CHAPTER 4. A FIFO

#### 4.4 A Bounded FIFO

We have specified an unbounded FIFO—a buffer that can hold an unbounded number of messages. Any real system has a finite amount of resources, so it can contain only a bounded number of in-transit messages. In many situations, we wish to abstract away the bound on resources and describe a system in terms of unbounded FIFOs. In other situations, we may care about that bound. We then want to strengthen our specification by placing a bound N on the number of outstanding messages.

A specification of a bounded FIFO differs from our specification of the unbounded FIFO only in that action BufRcv should not be enabled unless there are fewer than N messages in the buffer—that is, unless Len(q) is less than N. It would be easy to write a complete new specification of a bounded FIFO by copying module InnerFIFO and just adding the conjunct Len(q) < N to the definition of BufRcv. But let's use module InnerFIFO as it is, rather than copying it.

The next-state action BNext for the bounded FIFO is the same as the FIFO's next-state action Next except that it allows a BufRcv step only if Len(q) is less than N. In other words, BNext should allow a step only if (i) it's a Next step and (ii) if it's a BufRcv step, then Len(q) < N is true in the first state. In other words, BNext should equal

$$Next \land (BufRcv \Rightarrow (Len(q) < N))$$

Module BoundedFIFO in Figure 4.2 on the next page contains the specification. It introduces the new constant parameter N. It also contains the statement

ASSUME 
$$(N \in Nat) \land (N > 0)$$

which asserts that, in this module, we are assuming that N is a positive natural number. Such an assumption has no effect on any definitions made in the module. However, it may be taken as a hypothesis when proving any theorems asserted in the module. In other words, a module asserts that its assumptions imply its theorems. It's a good idea to state this kind of simple assumption about constants.

An ASSUME statement should be used only to make assumptions about constants. The formula being assumed should not contain any variables. It might be tempting to assert type declarations as assumptions—for example, to add to module InnerFIFO the assumption  $q \in Seq(Message)$ . However, that would be wrong because it asserts that, in any state, q is a sequence of messages. As we observed in Section 3.3, a state is a completely arbitrary assignment of values to variables, so there are states in which q has the value  $\sqrt{-17}$ . Assuming that such a state doesn't exist would lead to a logical contradiction.

You may wonder why module BoundedFIFO assumes that N is a positive natural, but doesn't assume that Message is a set. Similarly, why didn't we

```
EXTENDS Naturals, Sequences

VARIABLES in, out

CONSTANT Message, N

ASSUME (N \in Nat) \land (N > 0)

Inner(q) \triangleq Instance InnerFIFO

BNext(q) \triangleq \land Inner(q)! Next
\land Inner(q)! BufRcv \Rightarrow (Len(q) < N)

Spec \triangleq \exists \ q : Inner(q)! Init \land \Box [BNext(q)]_{\langle in,out,q \rangle}
```

**Figure 4.2:** A specification of a FIFO buffer of length N.

assume that the constant parameter Data in our asynchronous interface specifications is a set? The answer is that, in  $TLA^+$ , every value is a set.<sup>2</sup> A value like the number 3, which we don't think of as a set, is formally a set. We just don't know what its elements are. The formula  $2 \in 3$  is a perfectly reasonable one, but  $TLA^+$  does not specify whether it's true or false. So, we don't have to assume that Message is a set because we know that it is one.

Although *Message* is automatically a set, it isn't necessarily a finite set. For example, *Message* could be instantiated with the set *Nat* of natural numbers. If you want to assume that a constant parameter is a finite set, then you need to state this as an assumption. (You can do this with the *IsFiniteSet* operator from the *FiniteSets* module, described in Section 6.1.) However, most specifications make perfect sense for infinite sets of messages or processors, so there is no reason to assume these sets to be finite.

## 4.5 What We're Specifying

I wrote at the beginning of this chapter that we were going to specify a FIFO buffer. Formula *Spec* of the *FIFO* module actually specifies a set of behaviors, each representing a sequence of sending and receiving operations on the channels in and out. The sending operations on in are performed by the sender, and the receiving operations on out are performed by the receiver. The sender and receiver are not part of the FIFO buffer; they form its environment.

Our specification describes a system consisting of the FIFO buffer and its environment. The behaviors satisfying formula *Spec* of module *FIFO* represent those histories of the universe in which both the system and its environment

 $<sup>\</sup>overline{\ ^2{\rm TLA}^+{\rm is~based~on~the~mathematical~formalism~known~as~Zermelo-Fränkel set~theory, also called ZF.}$ 

44 CHAPTER 4. A FIFO

behave correctly. It's often helpful in understanding a specification to indicate explicitly which steps are system steps and which are environment steps. We can do this by defining the next-state action to be

$$Next \triangleq SysNext \lor EnvNext$$

where SysNext describes system steps and EnvNext describes environment steps. For the FIFO, we have

```
SysNext \triangleq BufRcv \lor BufSend

EnvNext \triangleq (\exists msg \in Message : SSend(msg)) \lor RRcv
```

While suggestive, this way of defining the next-state action has no formal significance. The specification Spec equals  $Init \land \Box [Next]_{...}$ ; changing the way we structure the definition of Next doesn't change its meaning. If a behavior fails to satisfy Spec, nothing tells us if the system or its environment is to blame.

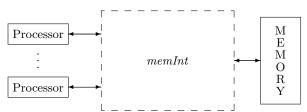
A formula like *Spec*, which describes the correct behavior of both the system and its environment, is called a *closed-system* or *complete-system* specification. An *open-system* specification is one that describes only the correct behavior of the system. A behavior satisfies an open-system specification if it represents a history in which either the system operates correctly, or it failed to operate correctly only because its environment did something wrong. Section 10.7 explains how to write open-system specifications.

Open-system specifications are philosophically more satisfying. However, closed-system specifications are a little easier to write, and the mathematics underlying them is simpler. So, we almost always write closed-system specifications. It's usually quite easy to turn a closed-system specification into an open-system specification. But in practice, there's seldom any reason to do so.

# Chapter 5

# A Caching Memory

A memory system consists of a set of processors connected to a memory by some abstract interface, which we label *memInt*.



In this section we specify what the memory is supposed to do, then we specify a particular implementation of the memory using caches. We begin by specifying the memory interface, which is common to both specifications.

# 5.1 The Memory Interface

The asynchronous interface described in Chapter 3 uses a handshake protocol. Receipt of a data value must be acknowledged before the next data value can be sent. In the memory interface, we abstract away this kind of detail and represent both the sending of a data value and its receipt as a single step. We call it a *Send* step if a processor is sending the value to the memory; it's a *Reply* step if the memory is sending to a processor. Processors do not send values to one another, and the memory sends to only one processor at a time.

We represent the state of the memory interface by the value of the variable memInt. A Send step changes memInt in some way, but we don't want to specify exactly how. The way to leave something unspecified in a specification is to make it a parameter. For example, in the bounded FIFO of Section 4.4, we left the size of the buffer unspecified by making it a parameter N. We'd

therefore like to declare a parameter Send so that Send(p, d) describes how memInt is changed by a step that represents processor p sending data value d to the memory. However, TLA<sup>+</sup> provides only CONSTANT and VARIABLE parameters, not action parameters.<sup>1</sup> So, we declare Send to be a constant operator and write Send(p, d, memInt, memInt') instead of Send(p, d).

In TLA<sup>+</sup>, we declare *Send* to be a constant operator that takes four arguments by writing

```
CONSTANT Send(\_, \_, \_, \_)
```

This means that Send(p, d, miOld, miNew) is an expression, for any expressions p, d, miOld, and miNew, but it says nothing about what the value of that expression is. We want it to be a Boolean value that is true iff a step in which memInt equals miOld in the first state and miNew in the second state represents the sending by p of value d to the memory. We can assert that the value is a Boolean by the assumption

```
ASSUME \forall p, d, miOld, miNew :

Send(p, d, miOld, miNew) \in BOOLEAN
```

This asserts that the formula

```
Send(p, d, miOld, miNew) \in BOOLEAN
```

is true for all values of p, d, miOld, and miNew. The built-in symbol BOOLEAN denotes the set {TRUE, FALSE}, whose elements are the two Boolean values TRUE and FALSE.

This assume statement asserts formally that the value of

```
Send(p, d, miOld, miNew)
```

is a Boolean. But the only way to assert formally what that value signifies would be to say what it actually equals—that is, to define *Send* rather than making it a parameter. We don't want to do that, so we just state informally what the value means. This statement is part of the intrinsically informal description of the relation between our mathematical abstraction and a physical memory system

To allow the reader to understand the specification, we have to describe informally what Send means. The ASSUME statement asserting that Send(...) is a Boolean is then superfluous as an explanation. But it's a good idea to include it anyway.

<sup>&</sup>lt;sup>1</sup>Even if  $TLA^+$  allowed us to declare an action parameter, we would have no way to specify that a Send(p, d) action constrains only memInt and not other variables.

<sup>&</sup>lt;sup>2</sup>We expect Send(p, d, miOld, miNew) to have this meaning only when p is a processor and d a value that p is allowed to send, but we simplify the specification a bit by requiring it to be a Boolean for all values of p and d.

A specification that uses the memory interface can use the operators Send and Reply to specify how the variable memInt changes. The specification must also describe memInt's initial value. We therefore declare a constant parameter InitMemInt that is the set of possible initial values of memInt.

We also introduce three constant parameters that are needed to describe the interface:

*Proc* The set of processor identifiers. (We usually shorten processor identifier to processor when referring to an element of Proc.)

Adr The set of memory addresses.

Val The set of possible memory values that can be assigned to an address.

Finally, we define the values that the processors and memory send to one another over the interface. A processor sends a request to the memory. We represent a request as a record with an op field that specifies the type of request and additional fields that specify its arguments. Our simple memory allows only read and write requests. A read request has op field "Rd" and an adr field specifying the address to be read. The set of all read requests is therefore the set

$$[op: \{\text{"Rd"}\}, adr: Adr]$$

of all records whose op field equals "Rd" (is an element of the set {"Rd"} whose only element is the string "Rd") and whose adr field is an element of Adr. A write request must specify the address to be written and the value to write. It is represented by a record with op field equal to "Wr", and with adr and val fields specifying the address and value. We define MReq, the set of all requests, to equal the union of these two sets. (Set operations, including union, are described in Section 1.2 on page 11.)

The memory responds to a read request with the memory value it read. We will also have it respond to a write request, and it seems nice to let the response be different from the response to any read request. We therefore require the memory to respond to a write request by returning a value  $No\,Val$  that is different from any memory value. We could declare  $No\,Val$  to be a constant parameter and add the assumption  $No\,Val \notin Val$ . (The symbol  $\notin$  is typed in ASCII as \notin.) But it's best, when possible, to avoid introducing parameters. Instead, we define  $No\,Val$  by

$$No Val \stackrel{\triangle}{=} Choose v : v \notin Val$$

The expression CHOOSE x: F equals an arbitrarily chosen value x that satisfies the formula F. (If no such x exists, the expression has a completely arbitrary value.) This statement defines  $No \ Val$  to be some value that is not an element of

```
— module MemoryInterface -
VARIABLE memInt
CONSTANTS Send(\_, \_, \_, \_),
                                     A Send(p, d, memInt, memInt') step represents processor p
                                      sending value d to the memory.
                                     A Reply(p, d, memInt, memInt') step represents the memory
                                      sending value d to processor p.
              InitMemInt,
                              The set of possible initial values of memInt.
              Proc,
                               The set of processor identifiers.
              Adr.
                               The set of memory addresses.
              Val
                               The set of memory values.
ASSUME \forall p, d, miOld, miNew : \land Send(p, d, miOld, miNew) \in BOOLEAN
                                    \land Reply(p, d, miOld, miNew) \in BOOLEAN
             [op: \{\text{``Rd"}\}, adr: Adr] \cup [op: \{\text{``Wr"}\}, adr: Adr, val: Val]
MReq
                The set of all requests; a read specifies an address, a write specifies an address and a value.
No Val \stackrel{\triangle}{=} CHOOSE v : v \notin Val An arbitrary value not in Val.
```

**Figure 5.1:** The specification of a memory interface.

Val. We have no idea what the value of No Val is; we just know what it isn't—namely, that it isn't an element of Val. The CHOOSE operator is discussed in Section 6.6 on page 73.

The complete memory interface specification is module MemoryInterface in Figure 5.1 on this page.

## 5.2 Functions

A memory assigns values to addresses. The state of the memory is therefore an assignment of elements of Val (memory values) to elements of Adr (memory addresses). In a programming language, such an assignment is called an array of type Val indexed by Adr. In mathematics, it's called a function from Adr to Val. Before writing the memory specification, let's look at the mathematics of functions, and how it is described in  $TLA^+$ .

A function f has a domain, written DOMAIN f, and it assigns to each element x of its domain the value f[x]. (Mathematicians write this as f(x), but TLA<sup>+</sup> uses the array notation of programming languages, with square brackets.) Two functions f and g are equal iff they have the same domain and f[x] = g[x] for all x in their domain.

The range of a function f is the set of all values of the form f[x] with x in DOMAIN f. For any sets S and T, the set of all functions whose domain equals S and whose range is any subset of T is written  $[S \to T]$ .

5.2. FUNCTIONS 49

Ordinary mathematics does not have a convenient notation for writing an expression whose value is a function. TLA<sup>+</sup> defines  $[x \in S \mapsto e]$  to be the function f with domain S such that f[x] = e for every  $x \in S$ .<sup>3</sup> For example,

$$succ \stackrel{\triangle}{=} [n \in Nat \mapsto n+1]$$

defines succ to be the successor function on the natural numbers—the function with domain Nat such that succ[n] = n + 1 for all  $n \in Nat$ .

A record is a function whose domain is a finite set of strings. For example, a record with val, ack, and rdy fields is a function whose domain is the set {"val", "ack", "rdy"} consisting of the three strings "val", "ack", and "rdy". The expression r.ack, the ack field of a record r, is an abbreviation for r["ack"]. The record

$$[val \mapsto 42, \ ack \mapsto 1, \ rdy \mapsto 0]$$

can be written

$$[i \in \{\text{``val''}, \text{``ack''}, \text{``rdy''}\} \mapsto \\ \text{IF } i = \text{``val''} \text{ THEN } 42 \text{ ELSE IF } i = \text{``ack''} \text{ THEN } 1 \text{ ELSE } 0]$$

The EXCEPT construct for records, explained in Section 3.2, is a special case of a general EXCEPT construct for functions, where !.c is an abbreviation for !["c"]. For any function f, the expression [f] EXCEPT ![c] = e] is the function  $\hat{f}$  that is the same as f except with  $\hat{f}[c] = e$ . This function can also be written

$$[x \in \text{DOMAIN } f \mapsto \text{IF } x = c \text{ THEN } e \text{ ELSE } f[x]]$$

assuming that the symbol x does not occur in any of the expressions f, c, and e. For example, [succ EXCEPT ![42] = 86] is the function g that is the same as succ except that g[42] equals 86 instead of 43.

As in the EXCEPT construct for records, the expression e in

$$[f \text{ EXCEPT } ! [c] = e]$$

can contain the symbol @, where it means f[c]. For example,

$$[succ \ EXCEPT \ ![42] = 2 * @] = [succ \ EXCEPT \ ![42] = 2 * succ[42]]$$

In general,

$$[f \text{ EXCEPT } ![c_1] = e_1, \ldots, ![c_n] = e_n]$$

 $<sup>{}^3\</sup>mathrm{The}\in$  in  $[x\in S\mapsto e]$  is just part of the syntax; TLA<sup>+</sup> uses that particular symbol to help you remember what the construct means. Computer scientists write  $\lambda x:S.e$  to represent something similar to  $[x\in S\mapsto e]$ , except that their  $\lambda$  expressions aren't quite the same as the functions of ordinary mathematics that are used in TLA<sup>+</sup>.

is the function  $\hat{f}$  that is the same as f except with  $\hat{f}[c_i] = e_i$  for each i. More precisely, this expression equals

$$[\dots[f \text{ EXCEPT } ! [c_1] = e_1] \text{ EXCEPT } ! [c_2] = e_2] \dots \text{ EXCEPT } ! [c_n] = e_n]$$

Functions correspond to the arrays of programming languages. The domain of a function corresponds to the index set of an array. Function [f] EXCEPT ![c] = e] corresponds to the array obtained from f by assigning e to f[c]. A function whose range is a set of functions corresponds to an array of arrays. TLA<sup>+</sup> defines [f] EXCEPT ![c][d] = e] to be the function corresponding to the array obtained by assigning e to f[c][d]. It can be written as

$$[f \text{ except } ![c] = [@ \text{ except } ![d] = e]]$$

The generalization to  $[f \text{ EXCEPT } ! [c_1] \dots [c_n] = e]$  for any n should be obvious. Since a record is a function, this notation can be used for records as well. TLA<sup>+</sup> uniformly maintains the notation that  $\sigma.c$  is an abbreviation for  $\sigma$ ["c"]. For example, this implies

$$[f \text{ EXCEPT } ![c].d = e] = [f \text{ EXCEPT } ![c]["d"] = e]$$
  
=  $[f \text{ EXCEPT } ![c] = [@ \text{ EXCEPT } !.d = e]]$ 

The TLA<sup>+</sup> definition of records as functions makes it possible to manipulate them in ways that have no counterparts in programming languages. For example, we can define an operator R such that R(r,s) is the record obtained from r by replacing the value of each field c that is also a field of the record s with s.c. In other words, for every field c of r, if c is a field of s then R(r,s).c = s.c; otherwise R(r,s).c = r.c. The definition is

$$R(r,s) \ \stackrel{\triangle}{=} \ [c \in \text{Domain} \ r \mapsto \text{if} \ c \in \text{Domain} \ s \ \text{ then } \ s[c] \ \text{else} \ \ r[c] \ ]$$

So far, we have seen only functions of a single argument, which are the mathematical analog of the one-dimensional arrays of programming languages. Mathematicians also use functions of multiple arguments, which are the analog of multi-dimensional arrays. In TLA<sup>+</sup>, as in ordinary mathematics, a function of multiple arguments is one whose domain is a set of tuples. For example, f[5,3,1] is an abbreviation for  $f[\langle 5,3,1\rangle]$ , the value of the function f applied to the triple  $\langle 5,3,1\rangle$ .

The function constructs of TLA<sup>+</sup> have extensions for functions of multiple arguments. For example, [g EXCEPT ! [a, b] = e] is the function  $\widehat{g}$  that is the same as g except with  $\widehat{g}[a, b]$  equal to e. The expression

$$(5.1)$$
  $[n \in Nat, r \in Real \mapsto n * r]$ 

equals the function f such that f[n,r] equals n\*r, for all  $n \in Nat$  and  $r \in Real$ . Just as  $\forall i \in S : \forall j \in S : P$  can be written as  $\forall i, j \in S : P$ , we can write the function  $[i \in S, j \in S \mapsto e]$  as  $[i, j \in S \mapsto e]$ . Section 16.1.7 on page 301 describes the general versions of the TLA<sup>+</sup> function constructs for functions with any number of arguments. However, functions of a single argument are all you're likely to need. You can almost always replace a function of multiple arguments with a function-valued function—for example, writing f[a][b] instead of f[a, b].

## 5.3 A Linearizable Memory

We now specify a very simple memory system in which a processor p issues a memory request and then waits for a response before issuing the next request. In our specification, the request is executed by accessing (reading or modifying) a variable mem, which represents the current state of the memory. Because the memory can receive requests from other processors before responding to processor p, it matters when mem is accessed. We let the access of mem occur any time between the request and the response. This specifies what is called a linearizable memory. Less restrictive, more practical memory specifications are described in Section 11.2.

In addition to mem, the specification has the internal variables ctl and buf, where ctl[p] describes the status of processor p's request, and buf[p] contains either the request or the response. Consider the request req that equals

$$[op \mapsto \text{``Wr''}, adr \mapsto a, val \mapsto v]$$

It is a request to write v to memory address a, and it generates the response No Val. The processing of this request is represented by the following three steps:

$$\begin{bmatrix} ctl[p] &= \text{``rdy''} \\ buf[p] &= \cdots \\ mem[a] &= \cdots \end{bmatrix} \xrightarrow{Req(p)} \begin{bmatrix} ctl[p] &= \text{``busy''} \\ buf[p] &= req \\ mem[a] &= \cdots \end{bmatrix}$$
 
$$\begin{bmatrix} ctl[p] &= \text{``done''} \\ buf[p] &= No Val \\ mem[a] &= v \end{bmatrix} \xrightarrow{Rsp(p)} \begin{bmatrix} ctl[p] &= \text{``rdy''} \\ buf[p] &= No Val \\ mem[a] &= v \end{bmatrix}$$

A Req(p) step represents the issuing of a request by processor p. It is enabled when ctl[p] = "rdy"; it sets ctl[p] to "busy" and sets buf[p] to the request. A Do(p) step represents the memory access; it is enabled when ctl[p] = "busy" and it sets ctl[p] to "done" and buf[p] to the response. A Rsp(p) step represents the memory's response to p; it is enabled when ctl[p] = "done" and it sets ctl[p] to "rdy".

Writing the specification is a straightforward exercise in representing these changes to the variables in TLA<sup>+</sup> notation. The internal specification, with mem, ctl, and buf visible (free variables), appears in module InternalMemory on the following two pages. The memory specification, which hides the three internal variables, is module Memory in Figure 5.3 on page 53.

```
- module Internal Memory -
Extends MemoryInterface
Variables mem, ctl, buf
IInit \triangleq
               The initial predicate
   \land mem \in [Adr \rightarrow Val]
                                         Initially, memory locations have any values in Val,
   \land ctl = [p \in Proc \mapsto "rdy"]
                                         each processor is ready to issue requests,
   \land buf = [p \in Proc \mapsto NoVal]
                                         each \mathit{buf}[p] is arbitrarily initialized to \mathit{NoVal},
   \land memInt \in InitMemInt
                                         and memInt is any element of InitMemInt.
TypeInvariant \triangleq
                           The type-correctness invariant.
   \land mem \in [Adr \rightarrow Val]
                                                         mem is a function from Adr to Val.
  \land \ \mathit{ctl} \in [\mathit{Proc} \rightarrow \{\text{``rdy"}, \text{``busy"}, \text{``done"}\}]
                                                         ctl[p] equals "rdy", "busy", or "done".
   \land buf \in [Proc \rightarrow MReq \cup Val \cup \{NoVal\}] buf [p] is a request or a response.
Req(p) \triangleq
                  Processor p issues a request.
   \wedge ctl[p] = \text{"rdy"} Enabled iff p is ready to issue a request.
   \land \exists req \in MReq :
                           For some request req:
        \land Send(p, req, memInt, memInt')
                                                       Send req on the interface.
        \wedge buf' = [buf \text{ EXCEPT } ![p] = req]
                                                       Set buf[p] to the request.
        \wedge ctl' = [ctl \text{ EXCEPT } ![p] = \text{"busy"}]
                                                       Set ctl[p] to "busy".
   \land UNCHANGED mem
Do(p) \triangleq
                 Perform p's request to memory.
   \wedge ctl[p] = "busy" Enabled iff p's request is pending.
   \land mem' = IF \ buf[p].op = "Wr"
                  THEN [mem EXCEPT
                                                                  Write to memory on a
                                                                  "Wr" request.
                               ![buf[p].adr] = buf[p].val]
                  ELSE mem Leave mem unchanged on a "Rd" request.
   \wedge \ buf' = [buf \ EXCEPT
                  ![p] = IF buf[p].op = "Wr"
                                                            Set buf[p] to the response:
                             THEN No Val
                                                               No Val for a write;
                             ELSE mem[buf[p].adr] the memory value for a read.
   \wedge ctl' = [ctl \text{ EXCEPT } ![p] = \text{"done"}]
                                                            Set ctl[p] to "done".
   ∧ UNCHANGED memInt
```

Figure 5.2a: The internal memory specification (beginning).

```
Rsp(p) \triangleq \text{Return the response to } p\text{'s request.}
 \land ctl[p] = \text{``done''} \qquad \qquad \text{Enabled iff req. is done but resp. not sent.} 
 \land Reply(p, buf[p], memInt, memInt') \qquad \text{Send the response on the interface.} 
 \land ctl' = [ctl \text{ EXCEPT }![p] = \text{``rdy''}] \qquad \text{Set } ctl[p] \text{ to ``rdy''.} 
 \land \text{ UNCHANGED } \land mem, buf \rangle 
 INext \triangleq \exists p \in Proc : Req(p) \lor Do(p) \lor Rsp(p) \qquad \text{The next-state action.} 
 ISpec \triangleq IInit \land \Box [INext]_{\langle memInt, mem, ctl, buf \rangle} \qquad \text{The specification.} 
 THEOREM \ ISpec \Rightarrow \Box \ TypeInvariant
```

Figure 5.2b: The internal memory specification (end).

## 5.4 Tuples as Functions

Before writing our caching memory specification, let's take a closer look at tuples. Recall that  $\langle a, b, c \rangle$  is the 3-tuple with components a, b, and c. In TLA<sup>+</sup>, this 3-tuple is actually the function with domain  $\{1, 2, 3\}$  that maps 1 to a, 2 to b, and 3 to c. Thus,  $\langle a, b, c \rangle[2]$  equals b.

TLA<sup>+</sup> provides the Cartesian product operator  $\times$  of ordinary mathematics, where  $A \times B \times C$  is the set of all 3-tuples  $\langle a, b, c \rangle$  such that  $a \in A$ ,  $b \in B$ , and  $c \in C$ . Note that  $A \times B \times C$  is different from  $A \times (B \times C)$ , which is the set of pairs  $\langle a, p \rangle$  with a in A and p in the set of pairs  $B \times C$ .

The Sequences module defines finite sequences to be tuples. Hence, a sequence of length n is a function with domain 1 ... n. In fact, s is a sequence iff it equals  $[i \in 1 ... Len(s) \mapsto s[i]]$ . Below are a few operator definitions from the Sequences module. (The meanings of the operators are described in Section 4.1.)

```
\begin{aligned} Head(s) &\triangleq s[1] \\ Tail(s) &\triangleq [i \in 1 ... (Len(s)-1) \mapsto s[i+1]] \\ s \circ t &\triangleq [i \in 1 ... (Len(s)+Len(t)) \mapsto \\ &\qquad \qquad \text{IF} \quad i \leq Len(s) \text{ THEN } s[i] \text{ ELSE } t[i-Len(s)]] \end{aligned}
```

```
EXTENDS MemoryInterface
Inner(mem, ctl, buf) \triangleq INSTANCE InternalMemory
Spec \triangleq \exists mem, ctl, buf : Inner(mem, ctl, buf)! ISpec
```

Figure 5.3: The memory specification.

#### 5.5 Recursive Function Definitions

We need one more tool to write the caching memory specification: recursive function definitions. Recursively defined functions are familiar to programmers. The classic example is the factorial function, which I'll call *fact*. It's usually defined by writing

$$fact[n] = \text{if } n = 0 \text{ then } 1 \text{ else } n * fact[n-1]$$

for all  $n \in Nat$ . The TLA<sup>+</sup> notation for writing functions suggests trying to define fact by

$$fact \stackrel{\triangle}{=} [n \in Nat \mapsto \text{if } n = 0 \text{ Then } 1 \text{ else } n * fact[n-1]]$$

This definition is illegal because the occurrence of fact to the right of the  $\stackrel{\triangle}{=}$  is undefined—fact is defined only after its definition.

 $TLA^+$  does allow the apparent circularity of recursive function definitions. We can define the factorial function fact by

$$fact[n \in Nat] \stackrel{\triangle}{=} \text{ if } n = 0 \text{ Then } 1 \text{ else } n * fact[n-1]$$

In general, a definition of the form  $f[x \in S] \triangleq e$  can be used to define recursively a function f with domain S.

The function definition notation has a straightforward generalization to definitions of functions of multiple arguments. For example,

```
 \begin{array}{ll} Acker[m,\ n\in Nat] & \triangleq \\ & \text{if} \ m=0 \ \text{then} \ n+1 \\ & \text{else} \ \text{if} \ n=0 \ \text{then} \ Acker[m-1,\ 0] \\ & \text{else} \ Acker[m-1,\ Acker[m,\ n-1]] \\ \end{array}
```

defines Acker[m, n] for all natural numbers m and n.

Section 6.3 explains exactly what recursive definitions mean. For now, we will just write recursive definitions without worrying about their meaning.

# 5.6 A Write-Through Cache

We now specify a simple write-through cache that implements the memory specification. The system is described by the picture of Figure 5.4 on the next page. Each processor p communicates with a local controller, which maintains three state components: buf[p], ctl[p], and cache[p]. The value of cache[p] represents the processor's cache; buf[p] and ctl[p] play the same role as in the internal memory specification (module InternalMemory). (However, as we will see below, ctl[p] can assume an additional value "waiting".) These local controllers

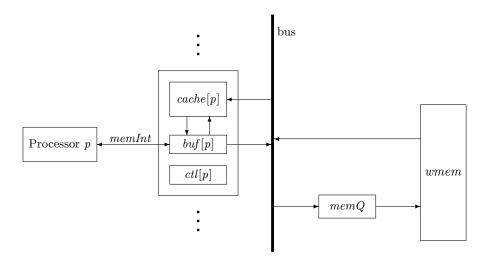


Figure 5.4: The write-through cache.

communicate with the main memory wmem,<sup>4</sup> and with one another, over a bus. Requests from the processors to the main memory are in the queue memQ of maximum length QLen.

A write request by processor p is performed by the action DoWr(p). This is a write-through cache, meaning that every write request updates main memory. So, the DoWr(p) action writes the value into cache[p] and adds the write request to the tail of memQ. When the request reaches the head of memQ, the action MemQWr stores the value in wmem. The DoWr(p) action also updates cache[q] for every other processor q that has a copy of the address in its cache.

A read request by processor p is performed by the action DoRd(p), which obtains the value from the cache. If the value is not in the cache, the action RdMiss(p) adds the request to the tail of memQ and sets ctl[p] to "waiting". When the enqueued request reaches the head of memQ, the action MemQRd reads the value and puts it in cache[p], enabling the DoRd(p) action.

We might expect the MemQRd action to read the value from wmem. However, this could cause an error if there is a write to that address enqueued in memQ behind the read request. In that case, reading the value from memory could lead to two processors having different values for the address in their caches: the one that issued the read request, and the one that issued the write request that followed the read in memQ. So, the MemQRd action must read the value from the last write to that address in memQ, if there is such a write; otherwise, it reads the value from wmem.

<sup>&</sup>lt;sup>4</sup>We use the name *wmem* to distinguish this variable from variable *mem* of module *InternalMemory*. We don't have to, since *mem* is not a free (visible) variable of the actual memory specification in module *Memory*, but it helps us avoid getting confused.

Eviction of an address from processor p's cache is represented by a separate Evict(p) action. Since all cached values have been written to memory, eviction does nothing but remove the address from the cache. There is no reason to evict an address until the space is needed, so in an implementation, this action would be executed only when a request for an uncached address is received from p and p's cache is full. But that's a performance optimization; it doesn't affect the correctness of the algorithm, so it doesn't appear in the specification. We allow a cached address to be evicted from p's cache at any time—except if the address was just put there by a MemQRd action for a read request whose DoRd(p) action has not yet been performed. This is the case when ctl[p] equals "waiting" and buf[p].adr equals the cached address.

The actions Req(p) and Rsp(p), which represent processor p issuing a request and the memory issuing a reply to p, are the same as the corresponding actions of the memory specification, except that they also leave the new variables cache and memQ unchanged, and they leave unchanged vmem instead of mem.

To specify all these actions, we must decide how the processor caches and the queue of requests to memory are represented by the variables memQ and cache. We let memQ be a sequence of pairs of the form  $\langle p, req \rangle$ , where req is a request and p is the processor that issued it. For any memory address a, we let cache[p][a] be the value in p's cache for address a (the "copy" of a in p's cache). If p's cache does not have a copy of a, we let cache[p][a] equal NoVal.

The specification appears in module *WriteThroughCache* on pages 57–59. I'll now go through this specification, explaining some of the finer points and some notation that we haven't encountered before.

The EXTENDS, declaration statements, and ASSUME are familiar. We can reuse some of the definitions from the *InternalMemory* module, so an INSTANCE statement instantiates a copy of that module with *wmem* substituted for *mem*. (The other parameters of module *InternalMemory* are instantiated by the parameters of the same name in module *WriteThroughCache*.)

The initial predicate Init contains the conjunct M!Init, which asserts that ctl and buf have the same initial values as in the internal memory specification, and that wmem has the same initial value as mem does in that specification. The write-through cache allows ctl[p] to have the value "waiting" that it didn't in the internal memory specification, so we can't reuse the internal memory's type invariant M!TypeInvariant. Formula TypeInvariant therefore explicitly describes the types of wmem, ctl, and buf. The type of memQ is the set of sequences of percessor, request percessor pairs.

The module next defines the predicate *Coherence*, which asserts the basic cache coherence property of the write-through cache: for any processors p and q and any address a, if p and q both have copies of address a in their caches, then those copies are equal. Note the trick of writing  $x \notin \{y, z\}$  instead of the equivalent but longer formula  $(x \neq y) \land (x \neq z)$ .

```
— MODULE WriteThroughCache —
EXTENDS Naturals, Sequences, MemoryInterface
VARIABLES wmem, ctl, buf, cache, memQ
CONSTANT QLen
Assume (QLen \in Nat) \land (QLen > 0)
M \stackrel{\triangle}{=} \text{INSTANCE } Internal Memory \text{ WITH } mem \leftarrow wmem
Init \stackrel{\triangle}{=}
               The initial predicate
  \land M!IInit
                         wmem, buf, and ctl are initialized as in the internal memory spec.
  \wedge cache =
                         All caches are initially empty (cache[p][a] = NoVal for all p, a).
         [p \in Proc \mapsto [a \in Adr \mapsto NoVal]]
  \land memQ = \langle \rangle The queue memQ is initially empty.
TupeInvariant \triangleq
                            The type invariant.
  \land wmem \in [Adr \rightarrow Val]
               \in [Proc \rightarrow \{\text{"rdy"}, \text{"busy"}, \text{"waiting"}, \text{"done"}\}]
  \wedge ctl
  \wedge buf
                \in [Proc \rightarrow MReq \cup Val \cup \{NoVal\}]
  \land cache \in [Proc \rightarrow [Adr \rightarrow Val \cup \{NoVal\}]]
  \land memQ \in Seq(Proc \times MReq) \mod Q is a sequence of \langle proc., request \rangle pairs.
Coherence \triangleq
                                    Asserts that if two processors' caches both have copies
  \forall p, q \in Proc, a \in Adr: of an address, then those copies have equal values.
     (\textit{NoVal} \notin \{\textit{cache}[p][a], \, \textit{cache}[q][a]\}) \, \Rightarrow \, (\textit{cache}[p][a] = \textit{cache}[q][a])
Req(p) \triangleq
                   Processor p issues a request.
   M!Req(p) \wedge UNCHANGED \langle cache, memQ \rangle
Rsp(p) \triangleq
                   The system issues a response to processor p.
   M!Rsp(p) \wedge UNCHANGED \langle cache, memQ \rangle
RdMiss(p) \stackrel{\Delta}{=} Enqueue a request to write value from memory to p's cache.
  \land (ctl[p] = \text{``busy''}) \land (buf[p].op = \text{``Rd''})
                                                                 Enabled on a read request when
  \land cache[p][buf[p].adr] = NoVal
                                                                   the address is not in p's cache
  \wedge Len(memQ) < QLen
                                                                   and memQ is not full.
  \land memQ' = Append(memQ, \langle p, buf[p] \rangle)
                                                                 Append \langle p, \text{request} \rangle to mem Q.
  \land ctl' = [ctl \text{ EXCEPT } ![p] = \text{"waiting"}]
                                                                 Set ctl[p] to "waiting".
  ∧ UNCHANGED ⟨memInt, wmem, buf, cache⟩
```

Figure 5.5a: The write-through cache specification (beginning).

```
DoRd(p) \stackrel{\Delta}{=} Perform a read by p of a value in its cache.
  \land ctl[p] \in \{\text{"busy"}, \text{"waiting"}\}\
                                                                    Enabled if a read
  \wedge buf[p].op = "Rd"
                                                                    request is pending and
  \land \ cache[p][\mathit{buf}[p].\mathit{adr}] \neq \mathit{NoVal}
                                                                    address is in cache.
  \land buf' = [buf \ EXCEPT \ ![p] = cache[p][buf[p].adr]]
                                                                   Get result from cache.
  \wedge ctl' = [ctl \text{ EXCEPT } ![p] = \text{"done"}]
                                                                   Set ctl[p] to "done".
  \land UNCHANGED \langle memInt, wmem, cache, memQ \rangle
DoWr(p) \stackrel{\Delta}{=} Write to p's cache, update other caches, and enqueue memory update.
  LET r \stackrel{\triangle}{=} buf[p] Processor p's request.
       \land (ctl[p] = \text{"busy"}) \land (r.op = \text{"Wr"})
                                                      Enabled if write request pending
        \land Len(memQ) < QLen
                                                          and memQ is not full.
        \wedge cache' = Update p's cache and any other cache that has a copy.
              [q \in Proc \mapsto IF \ (p = q) \lor (cache[q][r.adr] \ne NoVal)
                                THEN [cache[q]] EXCEPT ![r.adr] = r.val]
                                ELSE cache[q]
        \land memQ' = Append(memQ, \langle p, r \rangle)
                                                           Enqueue write at tail of memQ.
        \wedge buf' = [buf \text{ EXCEPT } ![p] = NoVal]
                                                           Generate response.
        \land \ \mathit{ctl'} \ = [\mathit{ctl} \ \mathtt{EXCEPT} \ ![p] = \mathtt{``done"}]
                                                          Set ctl to indicate request is done.
        ∧ UNCHANGED ⟨memInt, wmem⟩
vmem \triangleq
                The value wmem will have after all the writes in memQ are performed.
  LET f[i \in 0 ... Len(memQ)] \triangleq
                                               The value wmem will have after the first
                                                     i writes in memQ are performed.
           If i = 0 then wmem
                       ELSE IF memQ[i][2].op = "Rd"
                                 THEN f[i-1]
                                  ELSE [f[i-1]] EXCEPT ![memQ[i][2].adr] =
                                                                    memQ[i][2].val]
        f[Len(memQ)]
MemQWr \stackrel{\Delta}{=} Perform write at head of <math>memQ to memory.
  LET r \triangleq Head(memQ)[2] The request at the head of memQ.
      \land (memQ \neq \langle \rangle) \land (r.op = \text{``Wr"})
                                                       Enabled if Head(memQ) a write.
         \land wmem' =
                                                        Perform the write to memory.
              [wmem EXCEPT ! [r.adr] = r.val]
         \land memQ' = Tail(memQ)
                                                       Remove the write from memQ.
         \land UNCHANGED \langle memInt, buf, ctl, cache \rangle
```

Figure 5.5b: The write-through cache specification (middle).

```
MemQRd \stackrel{\Delta}{=} Perform an enqueued read to memory.
   LET p \triangleq Head(memQ)[1] The requesting processor.
         r \stackrel{\triangle}{=} Head(memQ)[2] The request at the head of memQ.
        \land (memQ \neq \langle \rangle) \land (r.op = \text{``Rd''}) Enabled if Head(memQ) is a read.
         \land memQ' = Tail(memQ)
                                                       Remove the head of memQ.
         \wedge cache' = Put value from memory or memQ in p's cache.
               [cache except ![p][r.adr] = vmem[r.adr]]
         \land UNCHANGED \langle memInt, wmem, buf, ctl \rangle
Evict(p, a) \stackrel{\Delta}{=} Remove address a from p's cache.
   \land (ctl[p] = \text{``waiting''}) \Rightarrow (buf[p].adr \neq a)
                                                              Can't evict a if it was just read
                                                                 into cache from memory.
   \land cache' = [cache \ EXCEPT \ ![p][a] = NoVal]
   \land UNCHANGED \langle memInt, wmem, buf, ctl, memQ \rangle
Next \stackrel{\triangle}{=} \lor \exists p \in Proc : \lor Req(p) \lor Rsp(p)
                                 \vee RdMiss(p) \vee DoRd(p) \vee DoWr(p)
                                 \vee \exists a \in Adr : Evict(p, a)
             \vee MemQWr \vee MemQRd
Spec \stackrel{\triangle}{=} Init \wedge \Box [Next]_{\langle memInt, wmem, buf, ctl, cache, memQ \rangle}
THEOREM Spec \Rightarrow \Box (TypeInvariant \land Coherence)
LM \stackrel{\Delta}{=} \text{INSTANCE } Memory \quad \text{The memory spec. with internal variables hidden.}
THEOREM Spec \Rightarrow LM!Spec Formula Spec implements the memory spec.
```

Figure 5.5c: The write-through cache specification (end).

The actions Req(p) and Rsp(p), which represent a processor sending a request and receiving a reply, are essentially the same as the corresponding actions in module Internal Memory. However, they must also specify that the variables cache and memQ, not present in module Internal Memory, are left unchanged.

In the definition of RdMiss, the expression  $Append(memQ, \langle p, buf[p] \rangle)$  is the sequence obtained by appending the element  $\langle p, buf[p] \rangle$  to the end of memQ.

The DoRd(p) action represents the performing of the read from p's cache. If ctl[p] = "busy", then the address was originally in the cache. If ctl[p] = "waiting", then the address was just read into the cache from memory.

The DoWr(p) action writes the value to p's cache and updates the value in any other caches that have copies. It also enqueues a write request in memQ. In an implementation, the request is put on the bus, which transmits it to the other caches and to the memQ queue. In our high-level view of the system, we represent all this as a single step.

The definition of DoWr introduces the TLA<sup>+</sup> LET/IN construct. The LET clause consists of a sequence of definitions whose scope extends until the end of the IN clause. In the definition of DoWr, the LET clause defines r to equal buf[p] within the IN clause. Observe that the definition of r contains the parameter p of the definition of DoWr. Hence, we could not move the definition of r outside the definition of DoWr.

A definition in a LET is just like an ordinary definition in a module; in particular, it can have parameters. These local definitions can be used to shorten an expression by replacing common subexpressions with an operator. In the definition of DoWr, I replaced five instances of buf[p] by the single symbol r. This was a silly thing to do, because it makes almost no difference in the length of the definition and it requires the reader to remember the definition of the new symbol r. But using a LET to eliminate common subexpressions can often greatly shorten and simplify an expression.

A LET can also be used to make an expression easier to read, even if the operators it defines appear only once in the IN expression. We write a specification with a sequence of definitions, instead of just defining a single monolithic formula, because a formula is easier to understand when presented in smaller chunks. The LET construct allows the process of splitting a formula into smaller parts to be done hierarchically. A LET can appear as a subexpression of an IN expression. Nested LETs are common in large, complicated specifications.

Next comes the definition of the state function vmem, which is used in defining action MemQRd below. It equals the value that the main memory wmem will have after all the write operations currently in memQ have been performed. Recall that the value read by MemQRd must be the most recent one written to that address—a value that may still be in memQ. That value is the one in vmem. The function vmem is defined in terms of the recursively defined function f, where f[i] is the value wmem will have after the first i operations in memQ have been performed. Note that memQ[i][2] is the second component (the request) of memQ[i], the i<sup>th</sup> element in the sequence memQ.

The next two actions, MemQWr and MemQRd, represent the processing of the request at the head of the memQ queue—MemQWr for a write request, and MemQRd for a read request. These actions also use a LET to make local definitions. Here, the definitions of p and r could be moved before the definition of MemQWr. In fact, we could save space by replacing the two local definitions of r with one global (within the module) definition. However, making the definition of r global in this way would be somewhat distracting, since r is used only in the definitions of MemQWr and MemQRd. It might be better instead to combine these two actions into one. Whether you put a definition into a LET or make it more global should depend on what makes the specification easier to read.

The Evict(p, a) action represents the operation of removing address a from processor p's cache. As explained above, we allow an address to be evicted at any time—unless the address was just written to satisfy a pending read request,

5.7. INVARIANCE 61

which is the case iff ctl[p] = "waiting" and buf[p].adr = a. Note the use of the "double subscript" in the EXCEPT expression of the action's second conjunct. This conjunct "assigns NoVal to cache[p][a]". If address a is not in p's cache, then cache[p][a] already equals NoVal and an Evict(p,a) step is a stuttering step.

The definitions of the next-state action *Next* and of the complete specification *Spec* are straightforward. The module closes with two theorems that are discussed next.

#### 5.7 Invariance

Module WriteThroughCache contains the theorem

```
THEOREM Spec \Rightarrow \Box (TypeInvariant \land Coherence)
```

which asserts that  $TypeInvariant \wedge Coherence$  is an invariant of Spec. A state predicate  $P \wedge Q$  is always true iff both P and Q are always true, so  $\Box(P \wedge Q)$  is equivalent to  $\Box P \wedge \Box Q$ . This implies that the theorem above is equivalent to the two theorems

```
THEOREM Spec \Rightarrow \Box TypeInvariant
THEOREM Spec \Rightarrow \Box Coherence
```

The first theorem is the usual type-invariance assertion. The second, which asserts that *Coherence* is an invariant of *Spec*, expresses an important property of the algorithm.

Although TypeInvariant and Coherence are both invariants of the temporal formula Spec, they differ in a fundamental way. If s is any state satisfying TypeInvariant, then any state t such that  $s \to t$  is a Next step also satisfies TypeInvariant. This property is expressed by

```
THEOREM TypeInvariant \land Next \Rightarrow TypeInvariant'
```

(Recall that TypeInvariant' is the formula obtained by priming all the variables in formula TypeInvariant.) In general, when  $P \wedge N \Rightarrow P'$  holds, we say that predicate P is an invariant of action N. Predicate TypeInvariant is an invariant of Spec because it is an invariant of Next and it is implied by the initial predicate Init.

Predicate Coherence is not an invariant of the next-state action Next. For example, suppose s is a state in which

- cache[p1][a] = 1
- cache[q][b] = No Val, for all  $\langle q, b \rangle$  different from  $\langle p1, a \rangle$
- wmem[a] = 2
- memQ contains the single element  $\langle p2, [op \mapsto \text{``Rd''}, adr \mapsto a] \rangle$

An invariant of a specification S that is also an invariant of its next-state action is sometimes called an *inductive* invariant of S. for two different processors p1 and p2 and some address a. Such a state s (an assignment of values to variables) exists, assuming that there are at least two processors and at least one address. Then Coherence is true in state s. Let t be the state obtained from s by taking a MemQRd step. In state t, we have cache[p2][a] = 2 and cache[p1][a] = 1, so Coherence is false. Hence Coherence is not an invariant of the next-state action.

Coherence is an invariant of formula Spec because states like s cannot occur in a behavior satisfying Spec. Proving its invariance is not so easy. We must find a predicate Inv that is an invariant of Next such that Inv implies Coherence and is implied by the initial predicate Init.

Important properties of a specification can often be expressed as invariants. Proving that a state predicate P is an invariant of a specification means proving a formula of the form

$$Init \wedge \Box [Next]_v \Rightarrow \Box P$$

This is done by finding an appropriate state predicate Inv and proving

$$Init \Rightarrow Inv$$
,  $Inv \wedge [Next]_v \Rightarrow Inv'$ ,  $Inv \Rightarrow P$ 

Since our subject is specification, not proof, I won't discuss how to find Inv.

## 5.8 Proving Implementation

Module WriteThroughCache ends with the theorem

```
Theorem Spec \Rightarrow LM!Spec
```

where LM!Spec is formula Spec of module Memory. This theorem asserts that every behavior satisfying specification Spec of the write-through cache also satisfies LM!Spec, the specification of a linearizable memory. In other words, it asserts that the write-through cache implements a linearizable memory. In TLA, implementation is implication. A system described by a formula Sys implements a specification Spec iff Sys implies Spec—that is, iff  $Sys \Rightarrow Spec$  is a theorem. TLA makes no distinction between system descriptions and specifications; they are both just formulas.

By definition of formula Spec of the Memory module (page 53), we can restate the theorem as

```
THEOREM Spec \Rightarrow \exists mem, ctl, buf : LM!Inner(mem, ctl, buf)!ISpec
```

where LM!Inner(mem, ctl, buf)!ISpec is formula ISpec of the InternalMemory module. The rules of logic tell us that to prove such a theorem, we must find "witnesses" for the quantified variables mem, ctl, and buf. These witnesses are

state functions (ordinary expressions with no primes), which I'll call omem, octl, and obuf, that satisfy

$$(5.2)$$
 Spec  $\Rightarrow$  LM!Inner(omem, octl, obuf)!ISpec

Formula LM!Inner(omem, octl, obuf)!ISpec is formula ISpec with the substitutions

$$mem \leftarrow omem, \quad ctl \leftarrow octl, \quad buf \leftarrow obuf$$

The tuple  $\langle omem, octl, obuf \rangle$  of witness functions is called a refinement mapping, and we describe (5.2) as the assertion that Spec implements formula ISpec under this refinement mapping. Intuitively, this means Spec implies that the value of the tuple  $\langle memInt, omem, octl, obuf \rangle$  of state functions changes the way ISpec asserts that the tuple  $\langle memInt, mem, ctl, buf \rangle$  of variables should change.

I will now briefly describe how we prove (5.2); for details, see the technical papers about TLA, available through the TLA Web page. Let me first introduce a bit of non-TLA<sup>+</sup> notation. For any formula F of module InternalMemory, let  $\overline{F}$  equal LM!Inner(omem, octl, obuf)!F, which is formula F with omem, octl, and obuf substituted for mem, ctl, and buf. In particular,  $\overline{mem}, \overline{ctl}$ , and  $\overline{buf}$  equal omem, octl, and obuf, respectively.

With this notation, we can write (5.2) as  $Spec \Rightarrow \overline{ISpec}$ . Replacing Spec and ISpec by their definitions, this formula becomes

(5.3) 
$$Init \wedge \Box[Next]_{\langle memInt, wmem, buf, ctl, cache, memQ \rangle}$$
  
 $\Rightarrow \overline{IInit} \wedge \Box[\overline{INext}]_{\langle memInt, \overline{mem}, \overline{ctl}, \overline{buf} \rangle}$ 

Formula (5.3) is then proved by finding an invariant *Inv* of *Spec* such that

The second conjunct is called *step simulation*. It asserts that a *Next* step starting in a state satisfying the invariant Inv is either an  $\overline{INext}$  step—a step that changes the 4-tuple  $\langle memInt, omem, octl, obuf \rangle$  the way an INext step changes  $\langle memInt, mem, ctl, buf \rangle$ —or else it leaves that 4-tuple unchanged. For our memory specifications, the state functions omem, octl, and obuf are defined by

$$\begin{array}{lll} omem & \triangleq & vmem \\ octl & \triangleq & [p \in Proc \mapsto \text{if} & ctl[p] = \text{``waiting''} & \text{Then ```busy''} & \text{Else } & ctl[p]] \\ obuf & \triangleq & buf \end{array}$$

The mathematics of an implementation proof is simple, so the proof is straightforward—in theory. For specifications of real systems, such proofs can be quite difficult. Going from theory to practice requires turning the mathematics

memInt equals memInt, since memInt is a variable distinct from mem, ctl, and buf. of proofs into an engineering discipline. This is a subject that deserves a book to itself, and I won't try to discuss it here.

You will probably never prove that one specification implements another. However, you should understand refinement mappings and step simulation. You will then be able to use TLC to check that one specification implements another; Chapter 14 explains how.

# Chapter 6

# Some More Math

The mathematics we use to write specifications is built on a small, simple collection of concepts. You've already seen most of what's needed to describe almost any kind of mathematics. All you lack is a handful of operators on sets that are described below in Section 6.1. After learning about them, you will be able to define all the data structures and operations that occur in specifications.

While our mathematics is simple, its foundations are nonobvious—for example, the meanings of recursive function definitions and the CHOOSE operator are subtle. This section discusses some of those foundations. Understanding them will help you use TLA<sup>+</sup> more effectively.

#### 6.1 Sets

The simple operations on sets described in Section 1.2 are all you need to write most system specifications. However, you may occasionally have to use more sophisticated operators—especially if you need to define data structures beyond tuples, records, and simple functions.

Two powerful operators of set theory are the unary operators UNION and SUBSET, defined as follows:

UNION S The union of the elements of S. In other words, a value e is an element of union S iff it is an element of an element of S. For example:

Mathematicians write UNION S as  $\bigcup S$ .

UNION 
$$\{\{1,2\},\{2,3\},\{3,4\}\} = \{1,2,3,4\}$$

SUBSET S The set of all subsets of S. In other words,  $T \in \textsc{Subset}\, S$  iff  $T \subseteq S.$  For example:

SUBSET 
$$\{1,2\} = \{\{\},\{1\},\{2\},\{1,2\}\}$$

Mathematicians call Subsets the power set of S and write it  $\mathcal{P}(S)$  or  $2^{S}$ .

Mathematicians often describe a set as "the set of all ... such that ...". TLA<sup>+</sup> has two constructs that formalize such a description:

- $\{x \in S : p\}$  The subset of S consisting of all elements x satisfying property p. For example, the set of odd natural numbers can be written  $\{n \in Nat : n \% \ 2 = 1\}$ . The identifier x is bound in p; it may not occur in S.
- $\{e:x\in S\}$  The set of elements of the form e, for all x in the set S. For example,  $\{2*n+1:n\in Nat\}$  is the set of all odd natural numbers. The identifier x is bound in e; it may not occur in S.

The construct  $\{e: x \in S\}$  has the same generalizations as  $\exists x \in S: F$ . For example,  $\{e: x \in S, y \in T\}$  is the set of all elements of the form e, for x in S and y in T. In the construct  $\{x \in S: P\}$ , we can let x be a tuple. For example,  $\{\langle y, z \rangle \in S: P\}$  is the set of all pairs  $\langle y, z \rangle$  in the set S that satisfy P. The grammar of TLA<sup>+</sup> in Chapter 15 specifies precisely what set expressions you can write

All the set operators we've seen so far are built-in operators of TLA<sup>+</sup>. There is also a standard module *FiniteSets* that defines two operators:

Cardinality(S) The number of elements in set S, if S is a finite set.

IsFiniteSet(S) True iff S is a finite set.

The *FiniteSets* module appears on 341. The definition of *Cardinality* is discussed below on page 70.

Careless reasoning about sets can lead to problems. The classic example of this is Russell's paradox:

Let  $\mathcal{R}$  be the set of all sets S such that  $S \notin S$ . The definition of  $\mathcal{R}$  implies that  $\mathcal{R} \in \mathcal{R}$  is true iff  $\mathcal{R} \notin \mathcal{R}$  is true.

The formula  $\mathcal{R} \notin \mathcal{R}$  is the negation of  $\mathcal{R} \in \mathcal{R}$ , and a formula and its negation can neither both be true nor both be false. The source of the paradox is that  $\mathcal{R}$  isn't a set. There's no way to write it in TLA<sup>+</sup>. Intuitively,  $\mathcal{R}$  is too big to be a set. A collection  $\mathcal{C}$  is too big to be a set if it is as big as the collection of all sets—meaning that we can assign to every set a different element of  $\mathcal{C}$ . That is,  $\mathcal{C}$  is too big to be a set if we can define an operator  $\mathit{SMap}$  such that

- SMap(S) is in C, for any set S.
- If S and T are two different sets, then  $SMap(S) \neq SMap(T)$ .

For example, the collection of all sequences of length 2 is too big to be a set; we can define the operator SMap by

$$SMap(S) \stackrel{\Delta}{=} \langle 1, S \rangle$$

This operator assigns to every set S a different sequence of length 2.

The modulus operator % is described in Section 2.5 on page 21.

## 6.2 Silly Expressions

Most modern programming languages introduce some form of type checking to prevent you from writing silly expressions like 3/"abc". TLA<sup>+</sup> is based on the usual formalization of mathematics by mathematicians, which doesn't have types. In an untyped formalism, every syntactically well-formed expression has a meaning—even a silly expression like 3/"abc". Mathematically, the expression 3/"abc" is no sillier than the expression 3/0, and mathematicians implicitly write that silly expression all the time. For example, consider the true formula

$$\forall x \in Real : (x \neq 0) \Rightarrow (x * (3/x) = 3)$$

where *Real* is the set of all real numbers. This asserts that  $(x \neq 0) \Rightarrow (x*(3/x) = 3)$  is true for all real numbers x. Substituting 0 for x yields the true formula  $(0 \neq 0) \Rightarrow (0*(3/0) = 3)$  that contains the silly expression 3/0. It's true because  $0 \neq 0$  equals FALSE, and FALSE  $\Rightarrow P$  is true for any formula P.

A correct formula can contain silly expressions. For example, 3/0=3/0 is a correct formula because any value equals itself. However, the truth of a correct formula cannot depend on the meaning of a silly expression. If an expression is silly, then its meaning is probably unspecified. The definitions of / and \* (which are in the standard module *Reals*) don't specify the value of 0\*(3/0), so there's no way of knowing whether that value equals 3.

No sensible syntactic rules can prevent you from writing 3/0 without also preventing you from writing perfectly reasonable expressions. The typing rules of programming languages introduce complexity and limitations on what you can write that don't exist in ordinary mathematics. In a well-designed programming language, the costs of types are balanced by benefits: types allow a compiler to produce more efficient code, and type checking catches errors. For programming languages, the benefits seem to outweigh the costs. For writing specifications, I have found that the costs outweigh the benefits.

If you're used to the constraints of programming languages, it may be a while before you start taking advantage of the freedom afforded by mathematics. At first, you won't think of defining anything like the operator R defined on page 50 of Section 5.2, which couldn't be written in a typed programming language.

## 6.3 Recursion Revisited

Section 5.5 introduced recursive function definitions. Let's now examine what such definitions mean mathematically. Mathematicians usually define the factorial function fact by writing

$$fact[n] = \text{If } n = 0 \text{ THEN } 1 \text{ ELSE } n * fact[n-1], \text{ for all } n \in Nat$$

This definition can be justified by proving that it defines a unique function *fact* with domain *Nat*. In other words, *fact* is the unique value satisfying

(6.1) 
$$fact = [n \in Nat \mapsto \text{if } n = 0 \text{ Then } 1 \text{ else } n * fact[n-1]]$$

The CHOOSE operator, introduced on pages 47–48 of Section 5.1, allows us to express "the value x satisfying property p" as CHOOSE x:p. We can therefore define fact as follows to be the value satisfying (6.1):

(6.2) 
$$fact \triangleq \text{CHOOSE } fact :$$
 
$$fact = [n \in Nat \mapsto \text{if } n = 0 \text{ Then } 1$$
 
$$\text{ELSE } n * fact[n-1]]$$

(Since the symbol fact is not yet defined in the expression to the right of the " $\triangleq$ ", we can use it as the bound identifier in the CHOOSE expression.) The TLA<sup>+</sup> definition

$$fact[n \in Nat] \stackrel{\triangle}{=} \text{ if } n = 0 \text{ then } 1 \text{ else } n * fact[n-1]$$

is simply an abbreviation for (6.2). In general,  $f[x \in S] \stackrel{\triangle}{=} e$  is an abbreviation for

(6.3) 
$$f \stackrel{\triangle}{=} \text{ CHOOSE } f : f = [x \in S \mapsto e]$$

TLA<sup>+</sup> allows you to write silly definitions. For example, you can write

(6.4) 
$$circ[n \in Nat] \stackrel{\triangle}{=} CHOOSE y : y \neq circ[n]$$

This appears to define *circ* to be a function such that  $circ[n] \neq circ[n]$  for any natural number n. There obviously is no such function, so *circ* can't be defined to equal it. A recursive function definition doesn't necessarily define a function. If there is no f that equals  $[x \in S \mapsto e]$ , then (6.3) defines f to be some unspecified value. Thus, the nonsensical definition (6.4) defines *circ* to be some unknown value.

Although TLA<sup>+</sup> allows the apparent circularity of a recursive function definition, it does not allow circular definitions in which two or more functions are defined in terms of one another. Mathematicians occasionally write such mutually recursive definitions. For example, they might try to define functions f and g, with domains equal to the set Nat, by writing

$$f[n \in Nat] \stackrel{\triangle}{=} \text{ If } n = 0 \text{ THEN } 17 \text{ ELSE } f[n-1] * g[n]$$
 This pair of definitions is not allowed in TLA<sup>+</sup>.

 $TLA^+$  does not allow mutually recursive definitions. However, we can define these functions f and g in  $TLA^+$  as follows. We first define a function mr such that mr[n] is a record whose f and g fields equal f[n] and g[n], respectively:

$$\begin{array}{ll} mr[n \in Nat] & \stackrel{\triangle}{=} \\ [f \mapsto \text{if } n=0 \text{ then } 17 \text{ else } mr[n-1].f*mr[n].g \,, \\ g \mapsto \text{if } n=0 \text{ then } 42 \text{ else } mr[n-1].f+mr[n-1].g \,] \end{array}$$

We can then define f and g in terms of mr:

$$f[n \in Nat] \stackrel{\triangle}{=} mr[n].f$$
  
 $g[n \in Nat] \stackrel{\triangle}{=} mr[n].g$ 

This trick can be used to convert any mutually recursive definitions into a single recursive definition of a record-valued function whose fields are the desired functions.

If we want to reason about a function f defined by  $f[x \in S] \triangleq e$ , we need to prove that there exists an f that equals  $[x \in S \mapsto e]$ . The existence of f is obvious if f does not occur in e. If it does, so this is a recursive definition, then there is something to prove. Since I'm not discussing proofs, I won't describe how to prove it. Intuitively, you have to check that, as in the case of the factorial function, the definition uniquely determines the value of f[x] for every f in f.

Recursion is a common programming technique because programs must compute values using a small repertoire of simple elementary operations. It's not used as often in mathematical definitions, where we needn't worry about how to compute the value and can use the powerful operators of logic and set theory. For example, the operators Head, Tail, and  $\circ$  are defined in Section 5.4 without recursion, even though computer scientists usually define them recursively. Still, there are some things that are best defined inductively, using a recursive function definition.

#### 6.4 Functions versus Operators

Consider these definitions, which we've seen before:

$$Tail(s) \triangleq [i \in 1 ... (Len(s) - 1) \mapsto s[i + 1]]$$
  
 $fact[n \in Nat] \triangleq \text{If } n = 0 \text{ Then } 1 \text{ else } n * fact[n - 1]$ 

They define two very different kinds of objects: fact is a function, and Tail is an operator. Functions and operators differ in a few basic ways.

Their most obvious difference is that a function like fact by itself is a complete expression that denotes a value, but an operator like Tail is not. Both  $fact[n] \in S$  and  $fact \in S$  are syntactically correct expressions. But, while  $Tail(n) \in S$  is syntactically correct,  $Tail \in S$  is not. It is gibberish—a meaningless string of symbols, like x+>0.

Unlike an operator, a function must have a domain, which is a set. We cannot define a function Tail so that Tail[s] is the tail of any nonempty sequence s; the domain of such a function would have to include all nonempty sequences, and the collection of all such sequences is too big to be a set. (As explained on page 66, a collection  $\mathcal{C}$  is too big to be a set if we can assign to each set a different member of  $\mathcal{C}$ . The operator SMap defined by  $SMap(S) \triangleq \langle S \rangle$  assigns

to every set a different nonempty sequence.) Hence, we can't define Tail to be a function.

Unlike a function, an operator cannot be defined recursively in TLA<sup>+</sup>. However, we can usually transform an illegal recursive operator definition into a nonrecursive one using a recursive function definition. For example, let's try to define the *Cardinality* operator on finite sets. (Recall that the cardinality of a finite set S is the number of elements in S.) The collection of all finite sets is too big to be a set. (The operator  $SMap(S) \triangleq \{S\}$  assigns to each set a different set of cardinality 1.) The *Cardinality* operator has a simple intuitive definition:

- $Cardinality(\{\}) = 0.$
- $\bullet$  If S is a nonempty finite set, then

```
Cardinality(S) = 1 + Cardinality(S \setminus \{x\})
```

 $S \setminus \{x\}$  is the set of all elements in S except x.

where x is an arbitrary element of S.

Using the CHOOSE operator to describe an arbitrary element of S, we can write this as the more formal-looking, but still illegal, definition

```
Cardinality(S) \stackrel{\triangle}{=} This is not a legal TLA<sup>+</sup> definition. 
 IF S = \{\} THEN 0 ELSE 1 + Cardinality(S \setminus \{\text{CHOOSE } x : x \in S\})
```

This definition is illegal because it's circular—only in a recursive function definition can the symbol being defined appear to the right of the  $\stackrel{\triangle}{=}$ .

To turn this into a legal definition, observe that, for a given finite set S, we can define a function CS such that CS[T] equals the cardinality of T for every subset T of S. The definition is

```
CS[T \in \text{SUBSET } S] \triangleq \\ \text{IF } T = \{\} \text{ THEN } 0 \\ \text{ELSE } 1 + CS[T \setminus \{\text{CHOOSE } x : x \in T\}]
```

Since S is a subset of itself, this defines CS[S] to equal Cardinality(S), if S is a finite set. (We don't know or care what CS[S] equals if S is not finite.) So, we can define the Cardinality operator by

```
\begin{array}{ll} Cardinality(S) & \triangleq \\ & \text{Let } CS[T \in \text{subset } S] & \triangleq \\ & \text{if } T = \{\} \text{ then } 0 \\ & \text{else } 1 + CS[T \setminus \{\text{choose } x : x \in T\}] \\ & \text{in } CS[S] \end{array}
```

Operators also differ from functions in that an operator can take an operator as an argument. For example, we can define an operator IsPartialOrder so that

IsPartialOrder(R, S) equals true iff the operator R defines an irreflexive partial order on S. The definition is

$$IsPartialOrder(R(\_,\_), S) \triangleq \\ \land \forall x, y, z \in S : R(x, y) \land R(y, z) \Rightarrow R(x, z) \\ \land \forall x \in S : \neg R(x, x)$$

We could also use an infix-operator symbol like  $\prec$  instead of R as the parameter of the definition, writing

$$IsPartialOrder(\_ \prec \_, S) \triangleq \\ \land \forall x, y, z \in S : (x \prec y) \land (y \prec z) \Rightarrow (x \prec z) \\ \land \forall x \in S : \neg (x \prec x)$$

The first argument of IsPartialOrder is an operator that takes two arguments; its second argument is an expression. Since > is an operator that takes two arguments, the expression IsPartialOrder(>, Nat) is syntactically correct. In fact, it equals TRUE, if > is defined to be the usual operator on numbers. The expression IsPartialOrder(+,3) is also syntactically correct, but it's silly and we have no idea whether or not it equals TRUE.

There is one difference between functions and operators that is subtle and not very important, but I will mention it anyway for completeness. The definition of Tail defines Tail(s) for all values of s. For example, it defines Tail(1/2) to equal

(6.5) 
$$[i \in 1 ... (Len(1/2) - 1) \mapsto (1/2)[i + 1]]$$

We have no idea what this expression means, because we don't know what Len(1/2) or (1/2)[i+1] mean. But, whatever (6.5) means, it equals Tail(1/2). The definition of fact defines fact[n] only for  $n \in Nat$ . It tells us nothing about the value of fact[1/2]. The expression fact[1/2] is syntactically well-formed, so it too denotes some value. However, the definition of fact tells us nothing about what that value is.

The last difference between operators and functions has nothing to do with mathematics and is an idiosyncrasy of TLA<sup>+</sup>: the language doesn't permit us to define infix functions. Mathematicians often define / to be a function of two arguments, but we can't do that in TLA<sup>+</sup>. If we want to define /, we have no choice but to make it an operator.

One can write equally nonsensical things using functions or operators. However, whether you use functions or operators may determine whether the nonsense you write is nonsyntactic gibberish or syntactically correct but semantically silly. The string of symbols 2("a") is not a syntactically correct formula because 2 is not an operator. However, 2["a"], which can also be written 2.a, is a syntactically correct expression. It's nonsensical because 2 isn't a function,  $^1$  so

If you don't know what an irreflexive partial order is, read this definition of IsPartialOrder to find out.

<sup>&</sup>lt;sup>1</sup>More precisely, we don't know whether or not 2 is a function.

we don't know what 2["a"] means. Similarly, Tail(s,t) is syntactically incorrect because Tail is an operator that takes a single argument. However, as explained in Section 16.1.7 on page 301, fact[m,n] is syntactic sugar for  $fact[\langle m,n\rangle]$ , so it is a syntactically correct, semantically silly formula. Whether an error is syntactic or semantic determines what kind of tool can catch it. In particular, the parser described in Chapter 12 catches syntactic errors, but not semantic silliness. The TLC model checker, described in Chapter 14, will report an error if it tries to evaluate a semantically silly expression.

The distinction between functions and operators seems to confuse some people. One reason is that, although this distinction exists in ordinary math, it usually goes unnoticed by mathematicians. If you ask a mathematician whether SUBSET is a function, she's likely to say yes. But if you point out to her that SUBSET can't be a function because its domain can't be a set, she will probably realize for the first time that mathematicians use operators like SUBSET and  $\in$  without noticing that they form a class of objects different from functions. Logicians will observe that the distinction between operators and values, including functions, arises because TLA<sup>+</sup> is a first-order logic rather than a higher-order logic.

When defining an object V, you may have to decide whether to make V an operator that takes an argument or a function. The differences between operators and functions will often determine the decision. For example, if a variable may have V as its value, then V must be a function. Thus, in the memory specification of Section 5.3, we had to represent the state of the memory by a function rather than an operator, since the variable mem couldn't equal an operator. If these differences don't determine whether to use an operator or a function, then the choice is a matter of taste. I usually prefer operators.

## 6.5 Using Functions

Consider the following two formulas:

$$(6.6)$$
  $f' = [i \in Nat \mapsto i + 1]$ 

(6.7) 
$$\forall i \in Nat : f'[i] = i + 1$$

Both formulas imply that f'[i] = i + 1 for every natural number i, but they are not equivalent. Formula (6.6) uniquely determines f', asserting that it's a function with domain Nat. Formula (6.7) is satisfied by lots of different values of f'. For example, it is satisfied if f' is the function

$$[i \in Real \mapsto \text{if } i \in Nat \text{ then } i+1 \text{ else } i^2]$$

In fact, from (6.7), we can't even deduce that f' is a function. Formula (6.6) implies formula (6.7), but not vice-versa.

6.6. CHOOSE 73

When writing specifications, we almost always want to specify the new value of a variable f rather than the new values of f[i] for all i in some set. We therefore usually write (6.6) rather than (6.7).

#### 6.6 Choose

The CHOOSE operator was introduced in the memory interface of Section 5.1 in the simple idiom CHOOSE  $v:v\notin S$ , which is an expression whose value is not an element of S. In Section 6.3 above, we saw that it is a powerful tool that can be used in rather subtle ways.

The CHOOSE operator is known to logicians as Hilbert's  $\varepsilon$ .

The most common use for the CHOOSE operator is to "name" a uniquely specified value. For example, a/b is the unique real number that satisfies the formula a = b \* (a/b), if a and b are real numbers and  $b \neq 0$ . So, the standard module *Reals* defines division on the set *Real* of real numbers by

$$a/b \stackrel{\triangle}{=} \text{ CHOOSE } c \in Real : a = b * c$$

(The expression CHOOSE  $x \in S: p$  means CHOOSE  $x: (x \in S) \land p$ .) If a is a nonzero real number, then there is no real number c such that a=0\*c. Therefore, a/0 has an unspecified value. We don't know what a real number times a string equals, so we cannot say whether or not there is a real number c such that a equals "xyz" \* c. Hence, we don't know what the value of a/ "xyz" is.

People who do a lot of programming and not much mathematics often think that CHOOSE must be a nondeterministic operator. In mathematics, there is no such thing as a nondeterministic operator or a nondeterministic function. If some expression equals 42 today, then it will equal 42 tomorrow, and it will still equal 42 a million years from tomorrow. The specification

$$(x = \text{CHOOSE } n : n \in Nat) \land \Box [x' = \text{CHOOSE } n : n \in Nat]_x$$

allows only a single behavior—one in which x always equals CHOOSE  $n: n \in Nat$ , which is some particular, unspecified natural number. It is very different from the specification

$$(x \in Nat) \land \Box [x' \in Nat]_x$$

that allows all behaviors in which x is always a natural number—possibly a different number in each state. This specification is highly nondeterministic, allowing lots of different behaviors.

# Chapter 7

# Writing a Specification: Some Advice

You have now learned all you need to know about TLA<sup>+</sup> to write your own specifications. Here are a few additional hints to help you get started.

## 7.1 Why Specify

Writing a specification requires effort; the benefit it provides must justify that effort. The purpose of writing a specification is to help avoid errors. Here are some ways it can do that.

- Writing a TLA<sup>+</sup> specification can help the design process. Having to describe a design precisely often reveals problems—subtle interactions and "corner cases" that are easily overlooked. These problems are easier to correct when discovered in the design phase rather than after implementation has begun.
- A TLA<sup>+</sup> specification can provide a clear, concise way of communicating a design. It helps ensure that the designers agree on what they have designed, and it provides a valuable guide to the engineers who implement and test the system. It may also help users understand the system.
- A TLA<sup>+</sup> specification is a formal description to which tools can be applied to help find errors in the design and to help in testing the system. The most useful tool written so far for this purpose is the TLC model checker, described in Chapter 14.

Whether the benefit justifies the effort of writing the specification depends on the nature of the project. Specification is not an end in itself; it is just a tool that an engineer should be able to use when appropriate.

## 7.2 What to Specify

Although we talk about specifying a system, that's not what we do. A specification is a mathematical model of a particular view of some part of a system. When writing a specification, the first thing you must choose is exactly what part of the system you want to model. Sometimes the choice is obvious; often it isn't. The cache-coherence protocol of a real multiprocessor computer may be intimately connected with how the processors execute instructions. Finding an abstraction that describes the coherence protocol while suppressing the details of instruction execution may be difficult. It may require defining an interface between the processor and the memory that doesn't exist in the actual system design.

The primary purpose of a specification is to help avoid errors. You should specify those parts of the system for which a specification is most likely to reveal errors. TLA<sup>+</sup> is particularly effective at revealing concurrency errors—ones that arise through the interaction of asynchronous components. So, when writing a TLA<sup>+</sup> specification, you will probably concentrate your efforts on the parts of the system that are most likely to have such errors. If that's not where you should be concentrating your efforts, then you probably shouldn't be using TLA<sup>+</sup>.

## 7.3 The Grain of Atomicity

After choosing what part of the system to specify, you must choose the specification's level of abstraction. The most important aspect of the level of abstraction is the grain of atomicity, the choice of what system changes are represented as a single step of a behavior. Sending a message in an actual system involves multiple suboperations, but we usually represent it as a single step. On the other hand, the sending of a message and its receipt are usually represented as separate steps when specifying a distributed system.

The same sequence of system operations is represented by a shorter sequence of steps in a coarser-grained representation than in a finer-grained one. This almost always makes the coarser-grained specification simpler than the finer-grained one. However, the finer-grained specification more accurately describes the behavior of the actual system. A coarser-grained specification may fail to reveal important details of the system.

There is no simple rule for deciding on the grain of atomicity. However, there is one way of thinking about granularity that can help. To describe it, we need the TLA<sup>+</sup> action-composition operator "·". If A and B are actions, then the action  $A \cdot B$  is executed by executing first A then B as a single step. More precisely,  $A \cdot B$  is the action defined by letting  $s \to t$  be an  $A \cdot B$  step iff there exists a state u such that  $s \to u$  is an A step and  $u \to t$  is a B step.

When determining the grain of atomicity, we must decide whether to represent the execution of an operation as a single step or as a sequence of steps, each corresponding to the execution of a suboperation. Let's consider the simple case of an operation consisting of two suboperations that are executed sequentially, where those suboperations are described by the two actions R and L. (Executing R enables L and disables R.) When the operation's execution is represented by two steps, each of those steps is an R step or an L step. The operation is then described with the action  $R \vee L$ . When its execution is represented by a single step, the operation is described with the action  $R \cdot L$ . Let S2 be the finer-grained specification in which the operation is executed in two steps, and let S1 be the coarser-grained specification in which it is executed as a single  $R \cdot L$  step. To choose the grain of atomicity, we must choose whether to take S1 or S2 as the specification. Let's examine the relation between the two specifications.

We can transform any behavior  $\sigma$  satisfying S1 into a behavior  $\widehat{\sigma}$  satisfying S2 by replacing each step  $s \stackrel{R\cdot L}{\to} t$  with the pair of steps  $s \stackrel{R}{\to} u \stackrel{L}{\to} t$ , for some state u. If we regard  $\sigma$  as being equivalent to  $\widehat{\sigma}$ , then we can regard S1 as being a strengthened version of S2—one that allows fewer behaviors. Specification S1 requires that each R step be followed immediately by an L step, while S2 allows behaviors in which other steps come between the R and L steps. To choose the appropriate grain of atomicity, we must decide whether those additional behaviors allowed by S2 are important.

The additional behaviors allowed by S2 are not important if the actual system executions they describe are also described by behaviors allowed by S1. So, we can ask whether each behavior  $\tau$  satisfying S2 has a corresponding behavior  $\tilde{\tau}$  satisfying S1 that is, in some sense, equivalent to  $\tau$ . One way to construct  $\tilde{\tau}$  from  $\tau$  is to transform a sequence of steps

$$(7.1) \quad \stackrel{R}{s \to u_1} \xrightarrow{A_1} \stackrel{A_2}{\to} u_2 \xrightarrow{A_2} u_3 \dots u_n \xrightarrow{A_n} \stackrel{L}{\to} u_{n+1} \xrightarrow{L} t$$

into the sequence

$$(7.2) \quad s \xrightarrow{A_1} v_1 \dots v_{k-2} \xrightarrow{A_k} v_{k-1} \xrightarrow{R} v_k \xrightarrow{L} v_{k+1} \xrightarrow{A_{k+1}} v_{k+2} \dots v_{n+1} \xrightarrow{A_n} t$$

where the  $A_i$  are other system actions that can be executed between the R and L steps. Both sequences start in state s and end in state t, but the intermediate states may be different.

<sup>&</sup>lt;sup>1</sup>We actually describe the operation with an ordinary action, like the ones we've been writing, that is equivalent to  $R \cdot L$ . The operator " $\cdot$ " rarely appears in an actual specification. If you're ever tempted to use it, look for a better way to write the specification; you can probably find one.

When is such a transformation possible? An answer can be given in terms of commutativity relations. We say that actions A and B commute if performing them in either order produces the same result. Formally, A and B commute iff  $A \cdot B$  is equivalent to  $B \cdot A$ . A simple sufficient condition for commutativity is that two actions commute if (i) each one leaves unchanged any variable whose value may be changed by the other, and (ii) neither enables or disables the other. It's not hard to see that we can transform (7.1) to (7.2) in the following two cases:

- R commutes with each  $A_i$ . (In this case, k = n.)
- L commutes with each  $A_i$ . (In this case, k = 0.)

In general, if an operation consists of a sequence of m subactions, we must decide whether to choose the finer-grained representation  $O_1 \vee O_2 \vee \ldots \vee O_m$  or the coarser-grained one  $O_1 \cdot O_2 \cdots O_m$ . The generalization of the transformation from (7.1) to (7.2) is one that transforms an arbitrary behavior satisfying the finer-grained specification into one in which the sequence of  $O_1, O_2, \ldots, O_m$  steps come one right after the other. Such a transformation is possible if all but one of the actions  $O_i$  commute with every other system action. Commutativity can be replaced by weaker conditions, but it is the most common case.

By commuting actions and replacing a sequence  $s \overset{O_1}{\to} \cdots \overset{O_m}{\to} t$  of steps by a single  $O_1 \cdots O_m$  step, you may be able to transform any behavior of a finer-grained specification into a corresponding behavior of a coarser-grained one. But that doesn't mean that the coarser-grained specification is just as good as the finer-grained one. The sequences (7.1) and (7.2) are not the same, and a sequence of  $O_i$  steps is not the same as a single  $O_1 \cdots O_m$  step. Whether you can consider the transformed behavior to be equivalent to the original one, and use the coarser-grained specification, depends on the particular system you are specifying and on the purpose of the specification. Understanding the relation between finer- and coarser-grained specifications can help you choose between them; it won't make the choice for you.

#### 7.4 The Data Structures

Another aspect of a specification's level of abstraction is the accuracy with which it describes the system's data structures. For example, should the specification of a program interface describe the actual layout of a procedure's arguments in memory, or should the arguments be represented more abstractly?

To answer such a question, you must remember that the purpose of the specification is to help catch errors. A precise description of the layout of procedure arguments will help prevent errors caused by misunderstandings about that layout, but at the cost of complicating the program interface's specification. The

cost is justified only if such errors are likely to be a real problem and the TLA<sup>+</sup> specification provides the best way to avoid them.

If the purpose of the specification is to catch errors caused by the asynchronous interaction of concurrently executing components, then detailed descriptions of data structures will be a needless complication. So, you will probably want to use high-level, abstract descriptions of the system's data structures in the specification. For example, to specify a program interface, you might introduce constant parameters to represent the actions of calling and returning from a procedure—parameters analogous to *Send* and *Reply* of the memory interface described in Section 5.1 (page 45).

## 7.5 Writing the Specification

Once you've chosen the part of the system to specify and the level of abstraction, you're ready to start writing the TLA<sup>+</sup> specification. We've already seen how this is done; let's review the steps.

First, pick the variables and define the type invariant and initial predicate. In the course of doing this, you will determine the constant parameters and assumptions about them that you need. You may also have to define some additional constants.

Next, write the next-state action, which forms the bulk of the specification. Sketching a few sample behaviors may help you get started. You must first decide how to decompose the next-state action as the disjunction of actions describing the different kinds of system operations. You then define those actions. The goal is to make the action definitions as compact and easy to read as possible, which requires carefully structuring them. One way to reduce the size of a specification is to define state predicates and state functions that are used in several different action definitions. When writing the action definitions, you will determine which of the standard modules you need and will add the appropriate EXTENDS statement. You may also have to define some constant operators for the data structures that you are using.

You must now write the temporal part of the specification. If you want to specify liveness properties, you have to choose the fairness conditions, as described below in Chapter 8. You then combine the initial predicate, next-state action, and any fairness conditions you've chosen into the definition of a single temporal formula that is the specification.

Finally, you can assert theorems about the specification. If nothing else, you probably want to add a type-correctness theorem.

#### 7.6 Some Further Hints

Here are a few miscellaneous suggestions that may help you write better specifications.

#### Don't be too clever.

Cleverness can make a specification hard to read—and even wrong. The formula  $q = \langle h' \rangle \circ q'$  may look like a nice, short way of writing

$$(7.3) \quad (h' = Head(q)) \land (q' = Tail(q))$$

But not only is  $q = \langle h' \rangle \circ q'$  harder to understand than (7.3), it's also wrong. We don't know what  $a \circ b$  equals if a and b are not both sequences, so we don't know whether h' = Head(q) and q' = Tail(q) are the only values of h' and q' that satisfy  $q = \langle h' \rangle \circ q'$ . There could be other values of h' and q', which are not sequences, that satisfy the formula.

In general, the best way to specify the new value of a variable v is with a conjunct of the form v' = exp or  $v' \in exp$ , where exp is a state function—an expression with no primes.

#### A type invariant is not an assumption.

Type invariance is a property of a specification, not an assumption. When writing a specification, we usually define a type invariant. But that's just a definition; a definition is not an assumption. Suppose you define a type invariant that asserts that a variable n is of type Nat. You may be tempted then to think that a conjunct n' > 7 in an action asserts that n' is a natural number greater than 7. It doesn't. The formula n' > 7 asserts only that n' > 7. It is satisfied if  $n' = \sqrt{96}$  as well as if n' = 8. Since we don't know whether or not "abc" > 7 is true, it might be satisfied even if n' = "abc". The meaning of the formula is not changed just because you've defined a type invariant that asserts  $n \in Nat$ .

In general, you may want to describe the new value of a variable x by asserting some property of x'. However, the next-state action should imply that x' is an element of some suitable set. For example, a specification might define<sup>2</sup>

$$\begin{array}{lll} Action1 & \triangleq & (n' > 7) \ \land \ \dots \\ Action2 & \triangleq & (n' \leq 6) \ \land \ \dots \\ Next & \triangleq & (n' \in Nat) \ \land \ (Action1 \lor Action2) \end{array}$$

<sup>&</sup>lt;sup>2</sup>An alternative approach is to define Next to equal  $Action1 \lor Action2$  and to let the specification be  $Init \land \Box[Next]... \land \Box(n \in Nat)$ . But it's usually better to stick to the simple form  $Init \land \Box[Next]...$  for specifications.

#### Don't be too abstract.

Suppose a user interacts with the system by typing on a keyboard. We could describe the interaction abstractly with a variable typ and an operator parameter KeyStroke, where the action KeyStroke("a", typ, typ') represents the user typing an "a". This is the approach we took in describing the communication between the processors and the memory in the MemoryInterface module on page 48.

A more concrete description would be to let kbd represent the state of the keyboard, perhaps letting  $kbd = \{\}$  mean that no key is depressed, and  $kbd = \{$ "a" $\}$  mean that the a key is depressed. The typing of an a is represented by two steps, a  $[kbd = \{\}] \rightarrow [kbd = \{$ "a" $\}]$  step represents the pressing of the a key, and a  $[kbd = \{$ "a" $\}] \rightarrow [kbd = \{\}]$  step represents its release. This is the approach we took in the asynchronous interface specifications of Chapter 3.

The abstract interface is simpler; typing an a is represented by a single KeyStroke("a", typ, typ') step instead of a pair of steps. However, using the concrete representation leads us naturally to ask: what if the user presses the a key and, before releasing it, presses the b key? That's easy to describe with the concrete representation. The state with both keys depressed is  $kbd = \{"a", "b"\}$ . Pressing and releasing a key are represented simply by the two actions

$$Press(k) \stackrel{\triangle}{=} kbd' = kbd \cup \{k\}$$
  $Release(k) \stackrel{\triangle}{=} kbd' = kbd \setminus \{k\}$ 

The possibility of having two keys depressed cannot be expressed with the simple abstract interface. To express it abstractly, we would have to replace the parameter KeyStroke with two parameters PressKey and ReleaseKey, and we would have to express explicitly the property that a key can't be released until it has been depressed, and vice-versa. The more concrete representation is then simpler.

We might decide that we don't want to consider the possibility of two keys being depressed, and that we prefer the abstract representation. But that should be a conscious decision. Our abstraction should not blind us to what can happen in the actual system. When in doubt, it's safer to use a concrete representation that more accurately describes the real system. That way, you are less likely to overlook real problems.

#### Don't assume values that look different are unequal.

The rules of TLA<sup>+</sup> do not imply that  $1 \neq$  "a". If the system can send a message that is either a string or a number, represent the message as a record with a type and value field—for example,

$$[type \mapsto \text{``String''}, \ value \mapsto \text{``a''}] \quad \text{or} \quad [type \mapsto \text{``Nat''}, \ value \mapsto 1]$$

We know that these two values are different because they have different type fields.

#### Move quantification to the outside.

Specifications are usually easier to read if  $\exists$  is moved outside disjunctions and  $\forall$  is moved outside conjunctions. For example, instead of

```
Up \stackrel{\triangle}{=} \exists e \in Elevator : \dots

Down \stackrel{\triangle}{=} \exists e \in Elevator : \dots

Move \stackrel{\triangle}{=} Up \vee Down
```

it's usually better to write

$$\begin{array}{lll} Up(e) & \stackrel{\triangle}{=} & \dots \\ Down(e) & \stackrel{\triangle}{=} & \dots \\ Move & \stackrel{\triangle}{=} & \exists \ e \in Elevator : \ Up(e) \lor Down(e) \end{array}$$

#### Prime only what you mean to prime.

When writing an action, be careful where you put your primes. The expression f[e]' equals f'[e']; it equals f'[e] only if e' = e, which need not be true if the expression e contains variables. Be especially careful when priming an operator whose definition contains a variable. For example, suppose x is a variable and op is defined by

$$op(a) \stackrel{\triangle}{=} x + a$$

Then op(y)' equals (x+y)', which equals x'+y', while op(y') equals x+y'. There is no way to use op and ' to write the expression x'+y. (Writing op'(y) doesn't work because it's illegal—you can prime only an expression, not an operator.)

#### Write comments as comments.

Don't put comments into the specification itself. I have seen people write things like the following action definition:

$$\begin{array}{ccc} A & \triangleq & \vee \wedge & x \geq 0 \\ & \wedge & \dots \\ & & \vee \wedge & x < 0 \\ & \wedge & \text{FALSE} \end{array}$$

The second disjunct is meant to indicate that the writer intended A not to be enabled when x < 0. But that disjunct is completely redundant, since  $F \land \text{FALSE}$  equals FALSE, and  $F \lor \text{FALSE}$  equals F, for any formula F. So the second disjunct of the definition serves only as a form of comment. It's better to write

## 7.7 When and How to Specify

Specifications are often written later than they should be. Engineers are usually under severe time constraints, and they may feel that writing a specification will slow them down. Only after a design has become so complex that they need help understanding it do most engineers think about writing a precise specification.

Writing a specification helps you think clearly. Thinking clearly is hard; we can use all the help we can get. Making specification part of the design process can improve the design.

I have described how to write a specification assuming that the system design already exists. But it's better to write the specification as the system is being designed. The specification will start out being incomplete and probably incorrect. For example, an initial specification of the write-through cache of Section 5.6 (page 54) might include the definition

∧ UNCHANGED ⟨memInt, wmem, buf, cache⟩

Some system functionality will at first be omitted; it can be included later by adding new disjuncts to the next-state action. Tools can be applied to these preliminary specifications to help find design errors.

# Part II More Advanced Topics

## Chapter 8

# Liveness and Fairness

The specifications we have written so far say what a system must *not* do. The clock must not advance from 11 to 9; the receiver must not receive a message if the FIFO is empty. They don't require that the system ever actually do anything. The clock need never tick; the sender need never send any messages. Our specifications have described what are called *safety properties*. If a safety property is violated, it is violated at some particular point in the behavior—by a step that advances the clock from 11 to 9, or that reads the wrong value from memory. Therefore, we can talk about a safety property being satisfied by a finite behavior, which means that it has not been violated by any step so far.

We now learn how to specify that something *does* happen—that the clock keeps ticking, or that a value is eventually read from memory. We specify *liveness* properties—ones that cannot be violated at any particular instant. Only by examining an entire infinite behavior can we tell that the clock has stopped ticking, or that a message is never sent.

We express liveness properties as temporal formulas. This means that, to add liveness conditions to your specifications, you have to understand temporal logic—the logic of temporal formulas. The chapter begins, in Section 8.1, with a more rigorous look at what a temporal formula means. To understand a logic, you have to understand what its true formulas are. Section 8.2 is about temporal tautologies, the true formulas of temporal logic. Sections 8.4–8.7 describe how to use temporal formulas to specify liveness properties. Section 8.8 completes our study of temporal logic by examining the temporal quantifier  $\blacksquare$ . Finally, Section 8.9 reviews what we've done and explains why the undisciplined use of temporal logic is dangerous.

This chapter is the only one that contains proofs. It would be nice if you learned to write similar proofs yourself, but it doesn't matter if you don't. The proofs are here because studying them can help you develop the intuitive understanding of temporal formulas that you need to write specifications—

an understanding that makes the truth of a simple temporal tautology like  $\Box\Box F \equiv \Box F$  as obvious as the truth of a simple theorem about numbers like  $\forall n \in Nat : 2*n > n$ .

Many readers will find that this chapter taxes their mathematical ability. Don't worry if you have trouble understanding it. Treat this chapter as an exercise to stretch your mind and prepare you to add liveness properties to your specifications. And remember that liveness properties are likely to be the least important part of your specification. You will probably not lose much if you simply omit them.

#### 8.1 Temporal Formulas

Recall that a state assigns a value to every variable, and a behavior is an infinite sequence of states. A temporal formula is true or false of a behavior. Formally, a temporal formula F assigns a Boolean value, which we write  $\sigma \models F$ , to a behavior  $\sigma$ . We say that F is true of  $\sigma$ , or that  $\sigma$  satisfies F, iff  $\sigma \models F$  equals TRUE. To define the meaning of a temporal formula F, we have to explain how to determine the value of  $\sigma \models F$  for any behavior  $\sigma$ . For now, we consider only temporal formulas that don't contain the temporal existential quantifier  $\exists$ .

It's easy to define the meaning of a Boolean combination of temporal formulas in terms of the meanings of those formulas. The formula  $F \wedge G$  is true of a behavior  $\sigma$  iff both F and G are true of  $\sigma$ , and  $\neg F$  is true of  $\sigma$  iff F is not true of  $\sigma$ . These definitions are written more formally as

$$\sigma \models (F \land G) \ \stackrel{\triangle}{=} \ (\sigma \models F) \land (\sigma \models G) \qquad \sigma \models \neg F \ \stackrel{\triangle}{=} \ \neg (\sigma \models F)$$

These are the definitions of the meaning of  $\land$  and of  $\neg$  as operators on temporal formulas. The meanings of the other Boolean operators are similarly defined. We can also define in this way the ordinary predicate-logic quantifiers  $\forall$  and  $\exists$  as operators on temporal formulas—for example:

$$\sigma \models (\exists r : F) \triangleq \exists r : (\sigma \models F)$$

Ordinary quantification over constant sets is defined the same way. For example, if S is an ordinary constant expression—that is, one containing no variables—then

$$\sigma \models (\forall r \in S : F) \triangleq \forall r \in S : (\sigma \models F)$$

Quantifiers are discussed further in Section 8.8 below.

All the unquantified temporal formulas that we've seen have been Boolean combinations of three simple kinds of formulas, which have the following meanings:

• A state predicate, viewed as a temporal formula, is true of a behavior iff it is true in the first state of the behavior.

State function and state predicate are defined on page 25.

- A formula  $\Box P$ , where P is a state predicate, is true of a behavior iff P is true in every state of the behavior.
- A formula  $\square[N]_v$ , where N is an action and v is a state function, is true of a behavior iff every successive pair of steps in the behavior is a  $[N]_v$  step.

Since a state predicate is an action that contains no primed variables, we can both combine and generalize these three kinds of temporal formulas into the two kinds of formulas A and  $\Box A$ , where A is an action. I'll first explain the meanings of these two kinds of formulas, and then define the operator  $\Box$  in general. To do this, I will use the notation that  $\sigma_i$  is the  $(i+1)^{\text{st}}$  state of the behavior  $\sigma$ , for any natural number i, so  $\sigma$  is the behavior  $\sigma_0 \to \sigma_1 \to \sigma_2 \to \cdots$ .

We interpret an arbitrary action A as a temporal formula by defining  $\sigma \models A$  to be true iff the first two states of  $\sigma$  are an A step. That is, we define  $\sigma \models A$  to be true iff  $\sigma_0 \to \sigma_1$  is an A step. In the special case when A is a state predicate,  $\sigma_0 \to \sigma_1$  is an A step iff A is true in state  $\sigma_0$ , so this definition of  $\sigma \models A$  generalizes our interpretation of a state predicate as a temporal formula.

We have already seen that  $\square[N]_v$  is true of a behavior iff each step is a  $[N]_v$  step. This leads us to define  $\sigma \models \square A$  to be true iff  $\sigma_n \to \sigma_{n+1}$  is an A step, for all natural numbers n.

We now generalize from the definition of  $\sigma \models \Box A$  for an action A to the definition of  $\sigma \models \Box F$  for an arbitrary temporal formula F. We defined  $\sigma \models \Box A$  to be true iff  $\sigma_n \to \sigma_{n+1}$  is an A step for all n. This is true iff A, interpreted as a temporal formula, is true of a behavior whose first step is  $\sigma_n \to \sigma_{n+1}$ , for all n. Let's define  $\sigma^{+n}$  to be the suffix of  $\sigma$  obtained by deleting its first n states:

$$\sigma^{+n} \stackrel{\triangle}{=} \sigma_n \to \sigma_{n+1} \to \sigma_{n+2} \to \cdots$$

Then  $\sigma_n \to \sigma_{n+1}$  is the first step of  $\sigma^{+n}$ , so  $\sigma \models \Box A$  is true iff  $\sigma^{+n} \models A$  is true for all n. In other words

$$\sigma \models \Box A \equiv \forall n \in Nat : \sigma^{+n} \models A$$

The obvious generalization is

$$\sigma \models \Box F \ \stackrel{\triangle}{=} \ \forall \, n \in \mathit{Nat} \, : \, \sigma^{+n} \models F$$

for any temporal formula F. In other words,  $\sigma$  satisfies  $\Box F$  iff every suffix  $\sigma^{+n}$  of  $\sigma$  satisfies F. This defines the meaning of the temporal operator  $\Box$ .

We have now defined the meaning of any temporal formula built from actions (including state predicates), Boolean operators, and the  $\Box$  operator. For example:

$$\sigma \models \Box((x=1) \Rightarrow \Box(y>0))$$

$$\equiv \forall n \in Nat : \sigma^{+n} \models ((x=1) \Rightarrow \Box(y>0))$$

$$\equiv \forall n \in Nat : (\sigma^{+n} \models (x=1)) \Rightarrow (\sigma^{+n} \models \Box(y>0))$$
By the meaning of  $\Box$ .
$$\equiv \forall n \in Nat : (\sigma^{+n} \models (x=1)) \Rightarrow$$

$$(\forall m \in Nat : (\sigma^{+n})^{+m} \models (y>0))$$
By the meaning of  $\Box$ .

Thus,  $\sigma \models \Box((x=1) \Rightarrow \Box(y>0))$  is true iff, for all  $n \in Nat$ , if x=1 is true in state  $\sigma_n$ , then y>0 is true in all states  $\sigma_{n+m}$  with  $m \geq 0$ .

To understand temporal formulas intuitively, think of  $\sigma_n$  as the state of the universe at time instant n during the behavior  $\sigma^{.1}$  For any state predicate P, the expression  $\sigma^{+n} \models P$  asserts that P is true at time n. Thus,  $\Box((x=1) \Rightarrow \Box(y>0))$  asserts that, any time x=1 is true, y>0 is true from then on. For an arbitrary temporal formula F, we also interpret  $\sigma^{+n} \models F$  as the assertion that F is true at time instant n. The formula  $\Box F$  then asserts that F is true at all times. We can therefore read  $\Box$  as always or henceforth or from then on.

We saw in Section 2.2 that a specification should allow stuttering steps—ones that leave unchanged all the variables appearing in the formula. A stuttering step represents a change only to some part of the system not described by the formula; adding it to the behavior should not affect the truth of the formula. We say that a formula F is invariant under stuttering<sup>2</sup> iff adding or deleting a stuttering step to a behavior  $\sigma$  does not affect whether  $\sigma$  satisfies F. A sensible formula should be invariant under stuttering. There's no point writing formulas that aren't sensible, so TLA allows you to write only temporal formulas that are invariant under stuttering.

A state predicate (viewed as a temporal formula) is invariant under stuttering, since its truth depends only on the first state of a behavior, and adding a stuttering step doesn't change the first state. An arbitrary action is not invariant under stuttering. For example, the action  $[x' = x + 1]_x$  is satisfied by a behavior  $\sigma$  in which x is left unchanged in the first step and incremented by 2 in the second step; it isn't satisfied by the behavior obtained by removing the initial stuttering step from  $\sigma$ . However, the formula  $\Box[x' = x + 1]_x$  is invariant under stuttering, since it is satisfied by a behavior iff every step that changes x is an x' = x + 1 step—a condition not affected by adding or deleting stuttering steps.

In general, the formula  $\Box[A]_v$  is invariant under stuttering, for any action A and state function v. However,  $\Box A$  is not invariant under stuttering for an arbitrary action A. For example,  $\Box(x'=x+1)$  can be made false by adding a step that does not change x. So, even though we have assigned a meaning to  $\Box(x'=x+1)$ , it isn't a legal TLA formula.

Invariance under stuttering is preserved by  $\square$  and by the Boolean operators—that is, if F and G are invariant under stuttering, then so are  $\square F$ ,  $\neg F$ ,  $F \land G$ ,  $\forall x \in S : F$ , etc. So, state predicates, formulas of the form  $\square[N]_v$ , and all formulas obtainable from them by applying  $\square$  and Boolean operators are invariant under stuttering.

<sup>&</sup>lt;sup>1</sup>It is because we think of  $\sigma_n$  as the state at time n, and because we usually measure time starting from 0, that I number the states of a behavior starting with 0 rather than 1.

<sup>&</sup>lt;sup>2</sup>This is a completely new sense of the word *invariant*; it has nothing to do with the concept of invariance discussed already.

We now examine five especially important classes of formulas that are constructed from arbitrary temporal formulas F and G. We introduce new operators for expressing the first three.

 $\Diamond F$  is defined to equal  $\neg \Box \neg F$ . It asserts that F is not always false, which means that F is true at some time:

$$\begin{split} \sigma &\models \Diamond F \\ &\equiv \sigma \models \neg \Box \neg F & \text{By definition of } \Diamond. \\ &\equiv \neg (\sigma \models \Box \neg F) & \text{By the meaning of } \neg. \\ &\equiv \neg (\forall \, n \in Nat : \sigma^{+n} \models \neg F) & \text{By the meaning of } \Box. \\ &\equiv \neg (\forall \, n \in Nat : \neg (\sigma^{+n} \models F)) & \text{By the meaning of } \neg. \\ &\equiv \exists \, n \in Nat : \sigma^{+n} \models F & \text{Because } \neg \forall \neg \text{ is equivalent to } \exists. \end{split}$$

We usually read  $\diamondsuit$  as *eventually*, taking eventually to include now.

 $F \rightsquigarrow G$  is defined to equal  $\Box(F \Rightarrow \Diamond G)$ . The same kind of calculation we just did for  $\sigma \models \Diamond F$  shows

$$\sigma \models (F \leadsto G) \equiv \\ \forall n \in Nat : (\sigma^{+n} \models F) \Rightarrow (\exists m \in Nat : (\sigma^{+(n+m)} \models G))$$

The formula  $F \rightsquigarrow G$  asserts that whenever F is true, G is eventually true—that is, G is true then or at some later time. We read  $\rightsquigarrow$  as leads to.

I pronounce  $\langle A \rangle_v$  as angle A sub v.

$$\langle A \rangle_v \stackrel{\triangle}{=} A \wedge (v' \neq v)$$

so  $\Diamond \langle A \rangle_v$  asserts that eventually an  $\langle A \rangle_v$  step occurs. We think of  $\Diamond \langle A \rangle_v$  as the formula obtained by applying the operator  $\Diamond$  to  $\langle A \rangle_v$ , although technically it's not because  $\langle A \rangle_v$  isn't a temporal formula.

 $\Box \Diamond F$  asserts that at all times, F is true then or at some later time. For time 0, this implies that F is true at some time  $n_0 \geq 0$ . For time  $n_0 + 1$ , it implies that F is true at some time  $n_1 \geq n_0 + 1$ . For time  $n_1 + 1$ , it implies that F is true at some time  $n_2 \geq n_1 + 1$ . Continuing the process, we see that F is true at an infinite sequence of time instants  $n_0, n_1, n_2, \ldots$  So,  $\Box \Diamond F$  implies that F is true at infinitely many instants. Conversely, if F is true at infinitely many instants, then, at every instant, F must be true at some later instant, so  $\Box \Diamond F$  is true. Therefore,  $\Box \Diamond F$  asserts that F is infinitely often true. In particular,  $\Box \Diamond \langle A \rangle_v$  asserts that infinitely many  $\langle A \rangle_v$  steps occur.

 $\Diamond \Box F$  asserts that eventually (at some time), F becomes true and remains true thereafter. In other words,  $\Diamond \Box F$  asserts that F is eventually always true. In particular,  $\Diamond \Box [N]_v$  asserts that, eventually, every step is a  $[N]_v$  step.

The operators  $\square$  and  $\diamondsuit$  have higher precedence (bind more tightly) than the Boolean operators, so  $\diamondsuit F \vee \square G$  means  $(\diamondsuit F) \vee (\square G)$ . The operator  $\leadsto$  has lower precedence than  $\land$  and  $\lor$ .

# 8.2 Temporal Tautologies

A temporal theorem is a temporal formula that is satisfied by all behaviors. In other words, F is a theorem iff  $\sigma \models F$  equals TRUE for all behaviors  $\sigma$ . For example, the HourClock module asserts that  $HC \Rightarrow \Box HCini$  is a theorem, where HC and HCini are the formulas defined in the module. This theorem expresses a property of the hour clock.

The formula  $\Box HCini \Rightarrow HCini$  is also a theorem. However, it tells us nothing about the hour clock because it's true regardless of how HCini is defined. For example, substituting x > 7 for HCini yields the theorem  $\Box(x > 7) \Rightarrow (x > 7)$ . A formula like  $\Box HCini \Rightarrow HCini$  that is true when any formulas are substituted for its identifiers is called a tautology. To distinguish them from the tautologies of ordinary logic, tautologies containing temporal operators are sometimes called temporal tautologies.

Let's prove that  $\Box HCini \Rightarrow HCini$  is a temporal tautology. To avoid confusing the arbitrary identifier HCini in this tautology with the formula HCini defined in the HourClock module, let's replace it by F, so the tautology becomes  $\Box F \Rightarrow F$ . There are axioms and inference rules for temporal logic from which we can prove any temporal tautology that, like  $\Box F \Rightarrow F$ , contains no quantifiers. However, it's often easier and more instructive to prove them directly from the meanings of the operators. We prove that  $\Box F \Rightarrow F$  is a tautology by proving that  $\sigma \models (\Box F \Rightarrow F)$  equals TRUE, for any behavior  $\sigma$  and any formula F. The proof is simple:

$$\sigma \models (\Box F \Rightarrow F) \equiv (\sigma \models \Box F) \Rightarrow (\sigma \models F)$$
By the meaning of  $\Rightarrow$ .
$$\equiv (\forall n \in Nat : \sigma^{+n} \models F) \Rightarrow (\sigma \models F)$$
By definition of  $\Box$ .
$$\equiv (\forall n \in Nat : \sigma^{+n} \models F) \Rightarrow (\sigma^{+0} \models F)$$
By definition of  $\sigma^{+0}$ .
$$\equiv \text{TRUE}$$
By predicate logic.

The temporal tautology  $\Box F \Rightarrow F$  asserts the obvious fact that, if F is true at all times, then it's true at time 0. Such a simple tautology should be obvious once you become accustomed to thinking in terms of temporal formulas. Here are three more simple tautologies, along with their English translations.

$$\neg \Box F \equiv \Diamond \neg F$$

F is not always true iff it is eventually false.

$$\Box(F \land G) \equiv (\Box F) \land (\Box G)$$

F and G are both always true iff F is always true and G is always true. Another way of saying this is that  $\square$  distributes over  $\wedge$ .

$$\Diamond(F \lor G) \equiv (\Diamond F) \lor (\Diamond G)$$

F or G is eventually true iff F is eventually true or G is eventually true. Another way of saying this is that  $\diamondsuit$  distributes over  $\lor$ .

At the heart of the proof of each of these tautologies is a tautology of predicate logic. For example, the proof that  $\Box$  distributes over  $\land$  relies on the fact that  $\forall$  distributes over  $\land$ :

$$\begin{split} \sigma &\models (\Box (F \land G) \equiv (\Box F) \land (\Box G)) \\ &\equiv (\sigma \models \Box (F \land G)) \equiv (\sigma \models (\Box F) \land (\Box G)) & \text{By the meaning of } \Xi. \\ &\equiv (\sigma \models \Box (F \land G)) \equiv (\sigma \models \Box F) \land (\sigma \models \Box G) & \text{By the meaning of } \land. \\ &\equiv (\forall \, n \in Nat : \, \sigma^{+n} \models (F \land G)) \equiv & \text{By definition of } \Box. \\ &\quad (\forall \, n \in Nat : \, \sigma^{+n} \models F) \land (\forall \, n \in Nat : \, \sigma^{+n} \models G) \\ &\equiv \text{TRUE} & \text{By the predicate-logic tautology} \ (\forall \, x \in S : P \land Q) \equiv (\forall \, x \in S : P) \land (\forall \, x \in S : Q). \end{split}$$

The operator  $\square$  doesn't distribute over  $\vee$ , nor does  $\diamondsuit$  distribute over  $\wedge$ . For example,  $\square((n \geq 0) \vee (n < 0))$  is not equivalent to  $(\square(n \geq 0) \vee \square(n < 0))$ ; the first formula is true for any behavior in which n is always a number, but the second is false for a behavior in which n assumes both positive and negative values. However, the following two formulas are tautologies:

$$(\Box F) \lor (\Box G) \Rightarrow \Box (F \lor G) \qquad \Diamond (F \land G) \Rightarrow (\Diamond F) \land (\Diamond G)$$

Either of these tautologies can be derived from the other by substituting  $\neg F$  for F and  $\neg G$  for G. Making this substitution in the second tautology yields

TRUE 
$$\equiv \diamondsuit((\neg F) \land (\neg G)) \Rightarrow (\diamondsuit \neg F) \land (\diamondsuit \neg G)$$
 By substitution in the second tautology.  $\equiv \diamondsuit \neg (F \lor G) \Rightarrow (\diamondsuit \neg F) \land (\diamondsuit \neg G)$  Because  $(\neg P \land \neg Q) \equiv \neg (P \lor Q)$ .  $\equiv \neg \Box (F \lor G) \Rightarrow (\neg \Box F) \land (\neg \Box G)$  Because  $\lozenge \neg H \equiv \neg \Box H$ .  $\equiv \neg \Box (F \lor G) \Rightarrow \neg ((\Box F) \lor (\Box G))$  Because  $(\neg P \land \neg Q) \equiv \neg (P \lor Q)$ .  $\equiv (\Box F) \lor (\Box G) \Rightarrow \Box (F \lor G)$  Because  $(\neg P \Rightarrow \neg Q) \equiv (Q \Rightarrow P)$ .

This pair of tautologies illustrates a general law: from any temporal tautology, we obtain a *dual* tautology by making the replacements

$$\square \leftarrow \diamondsuit \qquad \diamondsuit \leftarrow \square \qquad \land \leftarrow \lor \qquad \lor \leftarrow \land$$

and reversing the direction of all implications. (Any  $\equiv$  or  $\neg$  is left unchanged.) As in the example above, the dual tautology can be proved from the original by replacing each identifier with its negation and applying the (dual) tautologies  $\Diamond \neg F \equiv \neg \Box F$  and  $\neg \Diamond F \equiv \Box \neg F$  along with propositional-logic reasoning.

Another important pair of dual tautologies assert that  $\Box \diamondsuit$  distributes over  $\lor$  and  $\diamondsuit \Box$  distributes over  $\land$ :

$$(8.1) \quad \Box \Diamond (F \lor G) \equiv (\Box \Diamond F) \lor (\Box \Diamond G) \qquad \qquad \Diamond \Box (F \land G) \equiv (\Diamond \Box F) \land (\Diamond \Box G)$$

The first asserts that F or G is true infinitely often iff F is true infinitely often or G is true infinitely often. Its truth should be fairly obvious, but let's prove it. To reason about  $\Box \diamondsuit$ , it helps to introduce the symbol  $\exists_{\infty}$ , which means there exist infinitely many. In particular,  $\exists_{\infty} i \in Nat : P(i)$  means that P(i) is true for infinitely many natural numbers i. On page 91, we showed that  $\Box \diamondsuit F$  asserts that F is true infinitely often. Using  $\exists_{\infty}$ , we can express this as

$$(8.2) \quad (\sigma \models \Box \Diamond F) \equiv (\exists_{\infty} i \in Nat : \sigma^{+i} \models F)$$

The same reasoning proves the following more general result, where P is any operator:

$$(8.3) \quad (\forall n \in Nat : \exists m \in Nat : P(n+m)) \equiv \exists_{\infty} i \in Nat : P(i)$$

Here is another useful tautology involving  $\exists_{\infty}$ , where P and Q are arbitrary operators and S is an arbitrary set:

$$(8.4) \quad (\exists_{\infty} i \in S : P(i) \lor Q(i)) \equiv (\exists_{\infty} i \in S : P(i)) \lor (\exists_{\infty} i \in S : Q(i))$$

Using these results, it's now easy to prove that  $\Box \Diamond$  distributes over  $\lor$ :

$$\sigma \models \Box \Diamond (F \vee G) 
\equiv \exists_{\infty} i \in Nat : \sigma^{+i} \models (F \vee G) 
\equiv (\exists_{\infty} i \in Nat : \sigma^{+i} \models F) \vee (\exists_{\infty} i \in Nat : \sigma^{+i} \models G) 
\equiv (\sigma \models \Box \Diamond F) \vee (\sigma \models \Box \Diamond G)$$
By (8.2).
By (8.2).
By (8.2).

From this, we deduce the dual tautology, that  $\Diamond \Box$  distributes over  $\land$ .

In any TLA tautology, replacing a temporal formula by an action yields a tautology—a formula that is true for all behaviors—even if that formula isn't a legal TLA formula. (Remember that we have defined the meaning of nonTLA formulas like  $\Box(x'=x+1)$ .) We can apply the rules of logic to transform those nonTLA tautologies into TLA tautologies. Among these rules are the following dual equivalences, which are easy to check:

$$[A \wedge B]_v \equiv [A]_v \wedge [B]_v \qquad \langle A \vee B \rangle_v \equiv \langle A \rangle_v \vee \langle B \rangle_v$$

(The second asserts that an  $A \vee B$  step that changes v is either an A step that changes v or a B step that changes v.)

As an example of substituting actions for temporal formulas in TLA tautologies, let's substitute  $\langle A \rangle_v$  and  $\langle B \rangle_v$  for F and G in the first tautology of (8.1) to get

$$(8.5) \quad \Box \Diamond (\langle A \rangle_v \vee \langle B \rangle_v) \equiv (\Box \Diamond \langle A \rangle_v) \vee (\Box \Diamond \langle B \rangle_v)$$

This isn't a TLA tautology, because  $\Box \Diamond (\langle A \rangle_v \vee \langle B \rangle_v)$  isn't a TLA formula. However, a general rule of logic tells us that replacing a subformula by an equivalent one yields an equivalent formula. Substituting  $\langle A \vee B \rangle_v$  for  $\langle A \rangle_v \vee \langle B \rangle_v$  in (8.5) gives us the following TLA tautology:

$$\Box \Diamond \langle A \vee B \rangle_v \equiv (\Box \Diamond \langle A \rangle_v) \vee (\Box \Diamond \langle B \rangle_v)$$

# 8.3 Temporal Proof Rules

A proof rule is a rule for deducing true formulas from other true formulas. For example, the *Modus Ponens* Rule of propositional logic tells us that, for any formulas F and G, if we have proved F and  $F \Rightarrow G$ , then we can deduce G. Since the laws of propositional logic hold for temporal logic as well, we can apply the *Modus Ponens* Rule when reasoning about temporal formulas. Temporal logic also has some proof rules of its own. One is

**Generalization Rule** From F we can infer  $\Box F$ , for any temporal formula F.

This rule asserts that, if F is true for all behaviors, then so is  $\Box F$ . To prove it, we must show that, if  $\sigma \models F$  is true for every behavior  $\sigma$ , then  $\tau \models \Box F$  is true for every behavior  $\tau$ . The proof is easy:

```
\begin{array}{lll} \tau \models \Box F & \equiv & \forall \, n \in \mathit{Nat} \, : \, \tau^{+\,n} \models F & \text{By definition of } \Box. \\ & \equiv & \forall \, n \in \mathit{Nat} \, : \, \text{TRUE} & \text{By the assumption that } \sigma \models F \text{ equals True, for all } \sigma. \\ & \equiv & \text{TRUE} & \text{By predicate logic.} \end{array}
```

Another temporal proof rule is

**Implies Generalization Rule** From  $F \Rightarrow G$  we can infer  $\Box F \Rightarrow \Box G$ , for any temporal formulas F and G.

The Generalization Rule can be derived from the Implies Generalization Rule and the tautology TRUE =  $\Box$ TRUE by substituting TRUE for F and F for G.

The difference between a temporal proof rule and a temporal tautology can be confusing. In propositional logic, every proof rule has a corresponding tautology. The *Modus Ponens* Rule, which asserts that we can deduce G by proving F and  $F\Rightarrow G$ , implies the tautology  $F\wedge(F\Rightarrow G)\Rightarrow G$ . But in temporal logic, a proof rule need not imply a tautology. The Generalization Rule, which states that we can deduce  $\Box F$  by proving F, does not imply that  $F\Rightarrow\Box F$  is a tautology. The rule means that, if  $\sigma\models F$  is true for all  $\sigma$ , then  $\sigma\models\Box F$  is true for all  $\sigma$ . That's different from the (false) assertion that  $F\Rightarrow\Box F$  is a tautology, which would mean that  $\sigma\models(F\Rightarrow\Box F)$  is true for all  $\sigma$ . For example,  $\sigma\models(F\Rightarrow\Box F)$  equals FALSE if F is a state predicate that is true in the first state of  $\sigma$  and is false in some other state of  $\sigma$ . Forgetting the distinction between a proof rule and a tautology is a common source of mistakes when using temporal logic.

### 8.4 Weak Fairness

It's easy to specify liveness properties with the temporal operators  $\Box$  and  $\Diamond$ . For example, consider the hour-clock specification of module HourClock in Figure 2.1 on page 20. We can require that the clock never stops by asserting that there must be infinitely many HCnxt steps. The obvious way to write this assertion is  $\Box \Diamond HCnxt$ , but that's not a legal TLA formula because HCnxt is an action, not a temporal formula. However, an HCnxt step advances the value hr of the clock, so it changes hr. Therefore, an HCnxt step is also an HCnxt step that changes hr—that is, it's an  $\langle HCnxt \rangle_{hr}$  step. We can thus write the liveness property that the clock never stops as  $\Box \Diamond \langle HCnxt \rangle_{hr}$ . So, we can take  $HC \land \Box \Diamond \langle HCnxt \rangle_{hr}$  to be the specification of a clock that never stops.

Before continuing, I must make a confession and then lead you on a brief digression about subscripts. Let me first confess that the argument I just gave, that we can write  $\Box \diamondsuit \langle HCnxt \rangle_{hr}$  in place of  $\Box \diamondsuit HCnxt$ , was sloppy (a polite term for wrong). Not every HCnxt step changes hr. Consider a state in which hr has some value that is not a number—perhaps a value  $\infty$ . An HCnxt step that starts in such a state sets the new value of hr to  $\infty + 1$ . We don't know what  $\infty + 1$  equals; it might or might not equal  $\infty$ . If it does, then the HCnxt step leaves hr unchanged, so it is not an  $\langle HCnxt \rangle_{hr}$  step. Fortunately, states in which the value of hr is not a number are irrelevant. Because we are conjoining the liveness condition to the safety specification HC, we care only about behaviors that satisfy HC. In all such behaviors, hr is always a number, and every HCnxt step is an  $\langle HCnxt \rangle_{hr}$  step. Therefore,  $HC \wedge \Box \diamondsuit \langle HCnxt \rangle_{hr}$  is equivalent to the nonTLA formula  $HC \wedge \Box \diamondsuit HCnxt$ .

When writing liveness properties, the syntax of TLA often forces us to write  $\langle A \rangle_v$  instead of A, for some action A. As in the case of HCnxt, the safety specification usually implies that any A step changes some variable. To avoid having to think about which variables A actually changes, we generally take the subscript v to be the tuple of all variables, which is changed iff any variable changes. But what if A does allow stuttering steps? It's silly to assert that a stuttering step eventually occurs, since such an assertion is not invariant under stuttering. So, if A does allow stuttering steps, we want to require not that an A step eventually occurs, but that a nonstuttering A step occurs—that is, an  $\langle A \rangle_v$  step, where v is the tuple of all the specification's variables. The syntax of TLA forces us to say what we should mean.

When discussing formulas, I will usually ignore the angle brackets and subscripts. For example, I might describe  $\Box \Diamond \langle HCnxt \rangle_{hr}$  as the assertion that there are infinitely many HCnxt steps, rather than infinitely many  $\langle Hnxt \rangle_{hr}$ , which is what it really asserts. This finishes the digression; we now return to specifying liveness conditions.

<sup>&</sup>lt;sup>3</sup>Even though  $HC \land \Box \diamondsuit HCnxt$  is not a TLA formula, its meaning has been defined, so we can determine whether it is equivalent to a TLA formula.

Let's modify specification Spec of module Channel (Figure 3.2 on page 30) to require that every value sent is eventually received. We do this by conjoining a liveness condition to Spec. The analog of the liveness condition for the clock is  $\Box \diamondsuit \langle Rcv \rangle_{chan}$ , which asserts that there are infinitely many Rcv steps. However, only a value that has been sent can be received, so this condition would also require that infinitely many values be sent—a requirement we don't want to make. We want to permit behaviors in which no value is ever sent, so no value is ever received. We require only that any value that is sent is eventually received.

To assure that all values that should be received are eventually received, it suffices to require only that the next value to be received eventually is received. (When that value has been received, the one after it becomes the next value to be received, so it must eventually be received, and so on.) More precisely, we need only require it always to be the case that, if there is a value to be received, then the next value to be received eventually is received. The next value is received by a Rcv step, so the requirement is<sup>4</sup>

$$\Box$$
 (There is an unreceived value  $\Rightarrow \Diamond \langle Rcv \rangle_{chan}$ )

There is an unreceived value iff action Rcv is enabled, meaning that it is possible to take a Rcv step. TLA<sup>+</sup> defines ENABLED A to be the predicate that is true iff action A is enabled. The liveness condition can then be written

(8.6) 
$$\Box$$
 (ENABLED  $\langle Rcv \rangle_{chan} \Rightarrow \Diamond \langle Rcv \rangle_{chan}$ )

In the ENABLED formula, it doesn't matter if we write Rcv or  $\langle Rcv \rangle_{chan}$ . We add the angle brackets so the two actions appearing in the formula are the same.

In any behavior satisfying the safety specification HC, it's always possible to take an HCnxt step that changes hr. Action  $\langle HCnxt \rangle_{hr}$  is therefore always enabled, so ENABLED  $\langle HCnxt \rangle_{hr}$  is true throughout such a behavior. Since  $\text{TRUE} \Rightarrow \Diamond \langle HCnxt \rangle_{hr}$  is equivalent to  $\Diamond \langle HCnxt \rangle_{hr}$ , we can replace the liveness condition  $\Box \Diamond \langle HCnxt \rangle_{hr}$  for the hour clock with

$$\Box$$
(ENABLED  $\langle HCnxt \rangle_{hr} \Rightarrow \Diamond \langle HCnxt \rangle_{hr})$ 

This suggests the following general liveness condition for an action A:

$$\Box$$
(ENABLED  $\langle A \rangle_v \Rightarrow \Diamond \langle A \rangle_v)$ 

This condition asserts that, if A ever becomes enabled, then an A step will eventually occur—even if A remains enabled for only a fraction of a nanosecond and is never again enabled. The obvious practical difficulty of implementing such a condition suggests that it's too strong. So, we replace it with the weaker formula  $\operatorname{WF}_v(A)$ , defined to equal

(8.7) 
$$\Box(\Box \text{ENABLED } \langle A \rangle_v \Rightarrow \Diamond \langle A \rangle_v)$$

 $<sup>{}^4\</sup>Box(F\Rightarrow \Diamond G)$  equals  $F\rightsquigarrow G$ , so we could write this formula more compactly with  $\leadsto$ . However, it's more convenient to keep it in the form  $\Box(F\Rightarrow \Diamond G)$ 

This formula asserts that, if A ever becomes forever enabled, then an A step must eventually occur. WF stands for Weak Fairness, and the condition  $WF_v(A)$  is called weak fairness on A. We'll soon see that our liveness conditions for the clock and the channel can be written as WF formulas. But first, let's examine (8.7) and the following two formulas, which turn out to be equivalent to it:

- (8.8)  $\Box \Diamond (\neg \text{ENABLED} \langle A \rangle_v) \lor \Box \Diamond \langle A \rangle_v$
- $(8.9) \quad \Diamond \Box (\text{ENABLED } \langle A \rangle_v) \Rightarrow \Box \Diamond \langle A \rangle_v$

These three formulas can be expressed in English as

- (8.7) It's always the case that, if A is enabled forever, then an A step eventually occurs.
- (8.8) A is infinitely often disabled, or infinitely many A steps occur.
- (8.9) If A is eventually enabled forever, then infinitely many A steps occur.

The equivalence of these three formulas isn't obvious. Trying to deduce their equivalence from the English expressions often leads to confusion. The best way to avoid confusion is to use mathematics. We show that the three formulas are equivalent by proving that (8.7) is equivalent to (8.8) and that (8.8) is equivalent to (8.9). Instead of proving that they are equivalent for an individual behavior, we can use tautologies that we've already seen to prove their equivalence directly. Here's a proof that (8.7) is equivalent to (8.8). Studying it will help you learn to write liveness conditions.

```
\begin{split} &\square \big( \square \text{ENABLED} \, \big\langle \, A \big\rangle_v \, \Rightarrow \Diamond \big\langle \, A \big\rangle_v \big) \\ &\equiv \, \square \big( \neg \square \text{ENABLED} \, \big\langle \, A \big\rangle_v \, \vee \Diamond \big\langle \, A \big\rangle_v \big) \quad \text{Because } (F \Rightarrow G) \equiv (\neg F \vee G). \\ &\equiv \, \square \big( \Diamond \neg \text{ENABLED} \, \big\langle \, A \big\rangle_v \, \vee \Diamond \big\langle \, A \big\rangle_v \big) \quad \text{Because } \neg \square F \equiv \Diamond \neg F. \\ &\equiv \, \square \Diamond \big( \neg \text{ENABLED} \, \big\langle \, A \big\rangle_v \, \vee \, \big\langle \, A \big\rangle_v \big) \quad \text{Because } \Diamond F \vee \Diamond G \equiv \Diamond (F \vee G). \\ &\equiv \, \square \Diamond \big( \neg \text{ENABLED} \, \big\langle \, A \big\rangle_v \, \rangle \, \vee \, \square \Diamond \big\langle \, A \big\rangle_v \quad \text{Because } \square \Diamond (F \vee G) \equiv \square \Diamond F \vee \square \Diamond G. \end{split}
```

The equivalence of (8.8) and (8.9) is proved as follows:

```
\Box \diamondsuit (\neg \text{ENABLED } \langle A \rangle_v) \lor \Box \diamondsuit \langle A \rangle_v
\equiv \neg \diamondsuit \Box (\text{ENABLED } \langle A \rangle_v) \lor \Box \diamondsuit \langle A \rangle_v \text{ Because } \Box \diamondsuit \neg F \equiv \Box \neg \Box F \equiv \neg \diamondsuit \Box F.
\equiv \diamondsuit \Box (\text{ENABLED } \langle A \rangle_v) \Rightarrow \Box \diamondsuit \langle A \rangle_v \text{ Because } (F \Rightarrow G) \equiv (\neg F \lor G).
```

We now show that the liveness conditions for the hour clock and the channel can be written as weak fairness conditions.

First, consider the hour clock. In any behavior satisfying HC, an  $\langle HCnxt \rangle_{hr}$  step is always enabled, so  $\Diamond \Box (\text{ENABLED} \langle HCnxt \rangle_{hr})$  equals TRUE. Therefore, HC implies that  $\text{WF}_{hr}(HCnxt)$ , which equals (8.9), is equivalent to formula  $\Box \Diamond \langle HCnxt \rangle_{hr}$ , our liveness condition for the hour clock.

Now, consider the channel. I claim that the liveness condition (8.6) can be replaced by  $WF_{chan}(Rcv)$ . More precisely, Spec implies that these two formulas are equivalent, so conjoining either of them to Spec yields equivalent specifications. The proof rests on the observation that, in any behavior satisfying Spec, once Rcv becomes enabled (because a value has been sent), it can be disabled only by a Rcv step (which receives the value). In other words, it's always the case that if Rcv is enabled, then it is enabled forever or a Rcv step eventually occurs. Stated formally, this observation asserts that Spec implies

(8.10) 
$$\Box$$
 (ENABLED  $\langle Rcv \rangle_{chan} \Rightarrow \Box$  (ENABLED  $\langle Rcv \rangle_{chan}) \lor \Diamond \langle Rcv \rangle_{chan}$ )

We show that we can take  $WF_{chan}(Rcv)$  as our liveness condition by showing that (8.10) implies the equivalence of (8.6) and  $WF_{chan}(Rcv)$ .

The proof is by purely temporal reasoning; we need no other facts about the channel specification. Both for compactness and to emphasize the generality of our reasoning, let's replace ENABLED  $\langle Rcv \rangle_{chan}$  by E and  $\langle Rcv \rangle_{chan}$  by A. Using version (8.7) of the definition of WF, we must prove

$$(8.11) \ \Box(E \Rightarrow \Box E \lor \Diamond A) \ \Rightarrow \ (\Box(E \Rightarrow \Diamond A) \ \equiv \ \Box(\Box E \Rightarrow \Diamond A))$$

So far, all our proofs have been by calculation. That is, we have proved that two formulas are equivalent, or that a formula is equivalent to TRUE, by proving a chain of equivalences. That's a good way to prove simple things, but it's usually better to tackle a complicated formula like (8.11) by splitting its proof into pieces. We have to prove that one formula implies the equivalence of two others. The equivalence of two formulas can be proved by showing that each implies the other. More generally, to prove that P implies  $Q \equiv R$ , we prove that  $P \wedge Q$  implies R and that  $P \wedge R$  implies Q. So, we prove (8.11) by proving the two formulas

$$(8.12) \ \Box(E \Rightarrow \Box E \lor \Diamond A) \land \Box(E \Rightarrow \Diamond A) \Rightarrow \Box(\Box E \Rightarrow \Diamond A)$$

$$(8.13) \ \Box(E \Rightarrow \Box E \lor \Diamond A) \land \Box(\Box E \Rightarrow \Diamond A) \Rightarrow \Box(E \Rightarrow \Diamond A)$$

Both (8.12) and (8.13) have the form  $\Box F \land \Box G \Rightarrow \Box H$ . We first show that, for any formulas F, G, and H, we can deduce  $\Box F \land \Box G \Rightarrow \Box H$  by proving  $F \land G \Rightarrow H$ . We do this by assuming  $F \land G \Rightarrow H$  and proving  $\Box F \land \Box G \Rightarrow \Box H$  as follows:

1.  $\Box(F \land G) \Rightarrow \Box H$ 

PROOF: By the assumption  $F \wedge G \Rightarrow H$  and the Implies Generalization Rule (page 95), substituting  $F \wedge G$  for F and H for G in the rule.

2.  $\Box F \land \Box G \Rightarrow \Box H$ 

PROOF: By step 1 and the tautology  $\Box(F \land G) \equiv \Box F \land \Box G$ .

This shows that we can deduce  $\Box F \land \Box G \Rightarrow \Box H$  by proving  $F \land G \Rightarrow H$ , for any F, G, and H. We can therefore prove (8.12) and (8.13) by proving

$$(8.14) (E \Rightarrow \Box E \lor \Diamond A) \land (E \Rightarrow \Diamond A) \Rightarrow (\Box E \Rightarrow \Diamond A)$$

$$(8.15) (E \Rightarrow \Box E \lor \Diamond A) \land (\Box E \Rightarrow \Diamond A) \Rightarrow (E \Rightarrow \Diamond A)$$

The proof of (8.14) is easy. In fact, we don't even need the first conjunct; we can prove  $(E \Rightarrow \Diamond A) \Rightarrow (\Box E \Rightarrow \Diamond A)$  as follows:

$$\begin{array}{ll} (E\Rightarrow \diamondsuit A) \\ & \equiv \quad (\Box E\Rightarrow E) \land (E\Rightarrow \diamondsuit A) \quad \text{Because } \Box E\Rightarrow E \text{ is a temporal tautology.} \\ & \Rightarrow \quad (\Box E\Rightarrow \diamondsuit A) \qquad \qquad \text{By the tautology } (P\Rightarrow Q) \land (Q\Rightarrow R)\Rightarrow (P\Rightarrow R). \end{array}$$

The proof of (8.15) uses only propositional logic. We deduce (8.15) by substituting E for P,  $\Box E$  for Q, and  $\Diamond A$  for R in the following propositional-logic tautology:

$$(P \Rightarrow Q \lor R) \land (Q \Rightarrow R) \Rightarrow (P \Rightarrow R)$$

A little thought should make the validity of this tautology seem obvious. If not, you can check it by constructing a truth table.

These proofs of (8.14) and (8.15) complete the proof that we can take  $WF_{chan}(Rcv)$  instead of (8.7) as our liveness condition for the channel.

# 8.5 The Memory Specification

## 8.5.1 The Liveness Requirement

Let's now strengthen the specification of the linearizable memory of Section 5.3 with the liveness requirement that every request must receive a response. (We don't require that a request ever be issued.) The liveness requirement is conjoined to the internal memory specification, formula *ISpec* of the *InternalMemory* module (Figure 5.2 on pages 52–53).

We want to express the liveness requirement in terms of weak fairness. To do this, we must understand when actions are enabled. The action Rsp(p) is enabled only if the action

$$(8.16)$$
 Reply $(p, buf[p], memInt, memInt')$ 

is enabled. Recall that the operator *Reply* is a constant parameter, declared in the *MemoryInterface* module (Figure 5.1 on page 48). Without knowing more about this operator, we can't say when action (8.16) is enabled.

Let's assume that Reply actions are always enabled. That is, for any processor p and reply r, and any old value miOld of memInt, there is a new value

miNew of memInt such that Reply(p, r, miOld, miNew) is true. For simplicity, we just assume that this is true for all p and r, and add the following assumption to the MemoryInterface module:

```
ASSUME \forall p, r, miOld : \exists miNew : Reply(p, r, miOld, miNew)
```

We should also make a similar assumption for *Send*, but we don't need it here. We will subscript our weak fairness formulas with the tuple of all variables, so let's give that tuple a name:

$$vars \triangleq \langle memInt, mem, ctl, buf \rangle$$

When processor p issues a request, it enables the Do(p) action, which remains enabled until a Do(p) step occurs. The weak fairness condition  $\mathrm{WF}_{vars}(Do(p))$  implies that this Do(p) step must eventually occur. A Do(p) step enables the Rsp(p) action, which remains enabled until a Rsp(p) step occurs. The weak fairness condition  $\mathrm{WF}_{vars}(Rsp(p))$  implies that this Rsp(p) step, which produces the desired response, must eventually occur. Hence, the requirement

(8.17) 
$$WF_{vars}(Do(p)) \wedge WF_{vars}(Rsp(p))$$

assures that every request issued by processor p must eventually receive a reply. We want this condition to hold for every processor p, so we can take, as the liveness condition for the memory specification, the formula

$$(8.18) \ \textit{Liveness} \ \stackrel{\triangle}{=} \ \forall \, p \in \textit{Proc} : \text{WF}_{vars}(\textit{Do}(p)) \land \text{WF}_{vars}(\textit{Rsp}(p))$$

The internal memory specification is then  $\mathit{ISpec} \wedge \mathit{Liveness}.$ 

## 8.5.2 Another Way to Write It

I find a single fairness condition simpler than the conjunction of fairness conditions. Seeing the conjunction of the two weak fairness formulas in the definition of *Liveness* leads me to ask if it can be replaced by a single weak fairness condition on  $Do(p) \vee Rsp(p)$ . Such a replacement isn't always possible; in general, the formulas  $\mathrm{WF}_v(A) \wedge \mathrm{WF}_v(B)$  and  $\mathrm{WF}_v(A \vee B)$  are not equivalent. However, in this case, we can replace the two fairness conditions with one. If we define

(8.19) Liveness2 
$$\stackrel{\triangle}{=} \forall p \in Proc : WF_{vars}(Do(p) \vee Rsp(p))$$

then  $ISpec \wedge Liveness2$  is equivalent to  $ISpec \wedge Liveness$ . As we will see, this equivalence holds because any behavior satisfying ISpec satisfies the following two properties:

DR1. Whenever Do(p) is enabled, Rsp(p) can never become enabled unless a Do(p) step eventually occurs.

DR2. Whenever Rsp(p) is enabled, Do(p) can never become enabled unless a Rsp(p) step eventually occurs.

These properties are satisfied because a request to p is issued by a Req(p) step, executed by a Do(p) step, and responded to by a Rsp(p) step; and then, the next request to p can be issued by a Req(p) step. Each of these steps becomes possible (the action enabled) only after the preceding one occurs.

Let's now show that DR1 and DR2 imply that the conjunction of weak fairness of Do(p) and of Rsp(p) is equivalent to weak fairness of  $Do(p) \vee Rsp(p)$ . For compactness, and to emphasize the generality of what we're doing, let's replace Do(p), Rsp(p), and vars by A, B, and v, respectively.

First, we must restate DR1 and DR2 as temporal formulas. The basic form of DR1 and DR2 is

Whenever F is true, G can never be true unless H is eventually true.

This is expressed in temporal logic as  $\Box(F \Rightarrow \Box \neg G \lor \Diamond H)$ . (The assertion "P unless Q" just means  $P \lor Q$ .) Adding suitable subscripts, we can therefore write DR1 and DR2 in temporal logic as

$$DR1 \triangleq \Box \left( \text{ENABLED} \langle A \rangle_v \Rightarrow \Box \neg \text{ENABLED} \langle B \rangle_v \lor \Diamond \langle A \rangle_v \right)$$

$$DR2 \triangleq \Box \left( \text{ENABLED} \langle B \rangle_v \Rightarrow \Box \neg \text{ENABLED} \langle A \rangle_v \lor \Diamond \langle B \rangle_v \right)$$

Our goal is to prove

$$(8.20) DR1 \wedge DR2 \Rightarrow (WF_v(A) \wedge WF_v(B) \equiv WF_v(A \vee B))$$

This is complicated, so we split the proof into pieces. As in the proof of (8.11) in Section 8.4 above, we prove an equivalence by proving two implications. To prove (8.20), we prove the two theorems

$$DR1 \wedge DR2 \wedge \mathrm{WF}_v(A) \wedge \mathrm{WF}_v(B) \Rightarrow \mathrm{WF}_v(A \vee B)$$
  
$$DR1 \wedge DR2 \wedge \mathrm{WF}_v(A \vee B) \Rightarrow \mathrm{WF}_v(A) \wedge \mathrm{WF}_v(B)$$

We prove them by showing that they are true for an arbitrary behavior  $\sigma$ . In other words, we prove

(8.21) 
$$(\sigma \models DR1 \land DR2 \land WF_v(A) \land WF_v(B)) \Rightarrow (\sigma \models WF_v(A \lor B))$$
  
(8.22)  $(\sigma \models DR1 \land DR2 \land WF_v(A \lor B)) \Rightarrow (\sigma \models WF_v(A) \land WF_v(B))$ 

These formulas seem daunting. Whenever you have trouble proving something, try a proof by contradiction; it gives you an extra hypothesis for free—namely, the negation of what you're trying to prove. Proofs by contradiction are especially useful in temporal logic. To prove (8.21) and (8.22) by contradiction, we need to compute  $\neg(\sigma \models \mathrm{WF}_v(C))$  for an action C. From the definition (8.7) of WF, we easily get

$$(8.23) \ (\sigma \models \mathrm{WF}_v(C)) \equiv \\ \forall n \in Nat : (\sigma^{+n} \models \Box \, \mathrm{ENABLED} \, \langle \, C \, \rangle_v) \Rightarrow (\sigma^{+n} \models \Diamond \langle \, C \, \rangle_v)$$

This and the tautology

$$\neg(\forall x \in S : P \Rightarrow Q) \equiv (\exists x \in S : P \land \neg Q)$$

of predicate logic yields

$$(8.24) \neg (\sigma \models \operatorname{WF}_{v}(C)) \equiv \\ \exists n \in \operatorname{Nat} : (\sigma^{+n} \models \square \operatorname{ENABLED} \langle C \rangle_{v}) \land \neg (\sigma^{+n} \models \Diamond \langle C \rangle_{v})$$

We also need two further results, both of which are derived from the tautology  $\langle A \vee B \rangle_v \equiv \langle A \rangle_v \vee \langle B \rangle_v$ . Combining this tautology with the temporal tautology  $\Diamond (F \vee G) \equiv \Diamond F \vee \Diamond G$  yields

$$(8.25) \diamondsuit \langle A \lor B \rangle_v \equiv \diamondsuit \langle A \rangle_v \lor \diamondsuit \langle B \rangle_v$$

Combining the tautology with the observation that an action  $C \vee D$  is enabled iff action C or action D is enabled yields

(8.26) Enabled 
$$\langle A \vee B \rangle_v \equiv \text{Enabled } \langle A \rangle_v \vee \text{Enabled } \langle B \rangle_v$$

We can now prove (8.21) and (8.22). To prove (8.21), we assume that  $\sigma$  satisfies DR1, DR2,  $WF_v(A)$ , and  $WF_v(B)$ , but it does not satisfy  $WF_v(A \vee B)$ , and we obtain a contradiction. By (8.24), the assumption that  $\sigma$  does not satisfy  $WF_v(A \vee B)$  means that there exists some number n such that

(8.27) 
$$\sigma^{+n} \models \Box \text{ ENABLED } \langle A \vee B \rangle_v$$

$$(8.28) \neg (\sigma^{+n} \models \Diamond \langle A \vee B \rangle_v)$$

We obtain a contradiction from (8.27) and (8.28) as follows:

1.  $\neg(\sigma^{+n} \models \Diamond \langle A \rangle_v) \land \neg(\sigma^{+n} \models \Diamond \langle B \rangle_v)$ 

PROOF: By (8.28) and (8.25), using the tautology  $\neg (P \lor Q) \equiv (\neg P \land \neg Q)$ .

- 2. (a)  $(\sigma^{+n} \models \text{ENABLED} \langle A \rangle_v) \Rightarrow (\sigma^{+n} \models \Box \neg \text{ENABLED} \langle B \rangle_v)$ 
  - (b)  $(\sigma^{+n} \models \text{ENABLED} \langle B \rangle_v) \Rightarrow (\sigma^{+n} \models \Box \neg \text{ENABLED} \langle A \rangle_v)$

PROOF: By definition of DR1, the assumption  $\sigma \models DR1$  implies

$$(\sigma^{+n} \models \text{ENABLED } \langle A \rangle_v) \Rightarrow$$
  
 $(\sigma^{+n} \models \Box \neg \text{ENABLED } \langle B \rangle_v) \lor (\sigma^{+n} \models \Diamond \langle A \rangle_v)$ 

and part (a) then follows from 1. The proof of (b) is similar.

- 3. (a)  $(\sigma^{+n} \models \text{enabled } \langle A \rangle_v) \Rightarrow (\sigma^{+n} \models \Box \text{enabled } \langle A \rangle_v)$ 
  - (b)  $(\sigma^{+n} \models \text{ENABLED} \langle B \rangle_v) \Rightarrow (\sigma^{+n} \models \square \text{ENABLED} \langle B \rangle_v)$

PROOF: Part (a) follows from 2(a), (8.27), (8.26), and the temporal tautology  $\Box(F \lor G) \land \Box \neg G \Rightarrow \Box F$ 

The proof of part (b) is similar.

4. (a) 
$$(\sigma^{+n} \models \text{ENABLED} \langle A \rangle_v) \Rightarrow (\sigma^{+n} \models \Diamond \langle A \rangle_v)$$
  
(b)  $(\sigma^{+n} \models \text{ENABLED} \langle B \rangle_v) \Rightarrow (\sigma^{+n} \models \Diamond \langle B \rangle_v)$ 

PROOF: The assumption  $\sigma \models \operatorname{WF}_v(A)$  and (8.23) imply

$$(\sigma^{+n} \models \Box \text{ENABLED} \langle A \rangle_v) \Rightarrow (\sigma^{+n} \models \Diamond \langle A \rangle_v)$$

Part (a) follows from this and 3(a). The proof of part (b) is similar.

5. 
$$(\sigma^{+n} \models \Diamond \langle A \rangle_v) \lor (\sigma^{+n} \models \Diamond \langle B \rangle_v)$$

PROOF: Since  $\Box F$  implies F, for any F, (8.27) and (8.26) imply  $(\sigma^{+n} \models \text{ENABLED } \langle A \rangle_v) \vee (\sigma^{+n} \models \text{ENABLED } \langle B \rangle_v)$ 

Steps 1 and 5 provide the required contradiction.

We can prove (8.22) by assuming that  $\sigma$  satisfies DR1, DR2, and  $WF_v(A \vee B)$ , and then proving that it satisfies  $WF_v(A)$  and  $WF_v(B)$ . We prove only that it satisfies  $WF_v(A)$ ; the proof for  $WF_v(B)$  is similar. The proof is by contradiction; we assume that  $\sigma$  does not satisfy  $WF_v(A)$  and obtain a contradiction. By (8.24), the assumption that  $\sigma$  does not satisfy  $WF_v(A)$  means that there exists some number n such that

(8.29) 
$$\sigma^{+n} \models \Box \text{ ENABLED } \langle A \rangle_v$$

$$(8.30) \neg (\sigma^{+n} \models \Diamond \langle A \rangle_v)$$

We obtain the contradiction as follows:

1.  $\sigma^{+n} \models \Diamond \langle A \vee B \rangle_v$ 

PROOF: From (8.29) and (8.26) we deduce  $\sigma^{+n} \models \Box \text{ ENABLED } \langle A \vee B \rangle_v$ . By the assumption  $\sigma \models \mathrm{WF}_v(A \vee B)$  and (8.23), this implies  $\sigma^{+n} \models \Diamond \langle A \vee B \rangle_v$ .

2.  $\sigma^{+n} \models \Box \neg \text{ENABLED} \langle B \rangle_v$ 

PROOF: From (8.29) we deduce  $\sigma^{+n} \models \text{ENABLED } \langle A \rangle_v$ , which by the assumption  $\sigma \models DR1$  and the definition of DR1 implies

$$(\sigma^{+n} \models \Box \neg \text{ENABLED} \langle B \rangle_v) \lor (\sigma^{+n} \models \Diamond \langle A \rangle_v)$$

The assumption (8.30) then implies  $\sigma^{+n} \models \Box \neg \text{ENABLED} \langle B \rangle_v$ .

3.  $\neg (\sigma^{+n} \models \Diamond \langle B \rangle_v)$ 

PROOF: The definition of ENABLED implies  $\neg$  ENABLED  $\langle B \rangle_v \Rightarrow \neg \langle B \rangle_v$ . (A  $\langle B \rangle_v$  step can occur only when it is enabled.) From this, simple temporal reasoning implies

$$(\sigma^{+n} \models \Box \neg \text{ENABLED} \langle B \rangle_v) \Rightarrow \neg (\sigma^{+n} \models \Diamond \langle B \rangle_v)$$

(A formal proof uses the Implies Generalization Rule and the tautology  $\Box \neg F \equiv \neg \diamondsuit F$ .) We then deduce  $\neg (\sigma^{+n} \models \diamondsuit \langle B \rangle_v)$  from 2.

4.  $\neg (\sigma^{+n} \models \Diamond \langle A \vee B \rangle_v)$ 

PROOF: By (8.30), 3, and (8.25), using the tautology  $\neg P \land \neg Q \equiv \neg (P \lor Q)$ .

Steps 1 and 4 provide the necessary contradiction. This completes our proof of (8.22), which completes our proof of (8.20).

#### 8.5.3 A Generalization

Formula (8.20) provides a rule for replacing the conjunction of weak fairness requirements on two actions with weak fairness of their disjunction. We now generalize it from two actions A and B to n actions  $A_1, \ldots, A_n$ . The generalization of DR1 and DR2 is

$$DR(i,j) \stackrel{\triangle}{=} \Box (\text{ENABLED } \langle A_i \rangle_v \Rightarrow \Box \neg \text{ENABLED } \langle A_j \rangle_v \lor \Diamond \langle A_i \rangle_v)$$

If we substitute  $A_1$  for A and  $A_2$  for B, then DR1 becomes DR(1,2) and DR2 becomes DR(2,1). The generalization of (8.20) is

$$(8.31) (\forall i, j \in 1 ... n : (i \neq j) \Rightarrow DR(i, j)) \Rightarrow (WF_v(A_1) \wedge ... \wedge WF_v(A_n) \equiv WF_v(A_1 \vee ... \vee A_n))$$

To decide if you can replace the conjunction of weak fairness conditions by a single one in a specification, you will probably find it easier to use the following informal statement of (8.31):

**WF** Conjunction Rule If  $A_1, \ldots, A_n$  are actions such that, for any distinct i and j, whenever  $\langle A_i \rangle_v$  is enabled,  $\langle A_j \rangle_v$  cannot become enabled unless an  $\langle A_i \rangle_v$  step occurs, then  $\operatorname{WF}_v(A_1) \wedge \ldots \wedge \operatorname{WF}_v(A_n)$  is equivalent to  $\operatorname{WF}_v(A_1 \vee \ldots \vee A_n)$ .

Perhaps the best way to think of this rule is as an assertion about an arbitrary individual behavior  $\sigma$ . Its hypothesis is then that  $\sigma \models DR(i,j)$  holds for all distinct i and j; its conclusion is

$$\sigma \models (\mathrm{WF}_{v}(A_{1}) \wedge \ldots \wedge \mathrm{WF}_{v}(A_{n}) \equiv \mathrm{WF}_{v}(A_{1} \vee \ldots \vee A_{n}))$$

To replace  $\operatorname{WF}_v(A_1) \wedge \ldots \wedge \operatorname{WF}_v(A_n)$  by  $\operatorname{WF}_v(A_1 \vee \ldots \vee A_n)$  in a specification, you have to check that any behavior satisfying the safety part of the specification also satisfies DR(i,j), for all distinct i and j.

Conjunction and disjunction are special cases of quantification:

$$F_1 \lor \dots \lor F_n \equiv \exists i \in 1 \dots n : F_i$$
  
$$F_1 \land \dots \land F_n \equiv \forall i \in 1 \dots n : F_i$$

We can therefore easily restate the WF Conjunction Rule as a condition on when  $\forall i \in S : \mathrm{WF}_v(A_i)$  and  $\mathrm{WF}_v(\exists i \in S : A_i)$  are equivalent, for a finite set S. The resulting rule is actually valid for any set S:

**WF** Quantifier Rule If, for all  $i \in S$ , the  $A_i$  are actions such that, for any distinct i and j in S, whenever  $\langle A_i \rangle_v$  is enabled,  $\langle A_j \rangle_v$  cannot become enabled unless an  $\langle A_i \rangle_v$  step occurs, then  $\forall i \in S : \operatorname{WF}_v(A_i)$  is equivalent to  $\operatorname{WF}_v(\exists i \in S : A_i)$ .

# 8.6 Strong Fairness

We define  $SF_v(A)$ , strong fairness of action A, to be either of the following two equivalent formulas:

- $(8.32) \diamondsuit \Box (\neg \text{ enabled } \langle A \rangle_v) \lor \Box \diamondsuit \langle A \rangle_v$
- (8.33)  $\square \Diamond \text{ENABLED} \langle A \rangle_v \Rightarrow \square \Diamond \langle A \rangle_v$

Intuitively, these two formulas assert

- (8.32) A is eventually disabled forever, or infinitely many A steps occur.
- (8.33) If A is infinitely often enabled, then infinitely many A steps occur.

The proof that (8.32) and (8.33) are equivalent is similar to the proof on page 98 that the two formulations (8.8) and (8.9) of  $WF_v(A)$  are equivalent.

Definition (8.32) of  $SF_v(A)$  is obtained from definition (8.8) of  $WF_v(A)$  by replacing  $\Box \Diamond (\neg \text{ENABLED} \langle A \rangle_v)$  with  $\Diamond \Box (\neg \text{ENABLED} \langle A \rangle_v)$ . Since  $\Diamond \Box F$  (eventually always F) is stronger than (implies)  $\Box \Diamond F$  (infinitely often F) for any formula F, strong fairness is stronger than weak fairness. We can express weak and strong fairness as follows:

- ullet Weak fairness of A asserts that an A step must eventually occur if A is continuously enabled.
- Strong fairness of A asserts that an A step must eventually occur if A is continually enabled.

Continuously means without interruption. Continually means repeatedly, possibly with interruptions.

Strong fairness need not be strictly stronger than weak fairness. Weak and strong fairness of an action A are equivalent iff A infinitely often disabled implies that either A eventually becomes forever disabled, or else infinitely many A steps occur. This is expressed formally by the tautology

$$(\operatorname{WF}_{v}(A) \equiv \operatorname{SF}_{v}(A)) \equiv (\Box \Diamond (\neg \operatorname{enabled} \langle A \rangle_{v}) \Rightarrow \Diamond \Box (\neg \operatorname{enabled} \langle A \rangle_{v}) \vee \Box \Diamond \langle A \rangle_{v})$$

In the channel example, weak and strong fairness of Rcv are equivalent because Spec implies that, once enabled, Rcv can be disabled only by a Rcv step. Hence, if Rcv is disabled infinitely often, then it either eventually remains disabled forever, or else it is disabled infinitely often by Rcv steps.

The analogs of the WF Conjunction and WF Quantifier Rules (page 105) hold for strong fairness—for example:

**SF Conjunction Rule** If  $A_1, \ldots, A_n$  are actions such that, for any distinct i and j, whenever action  $A_i$  is enabled, action  $A_j$  cannot become enabled until an  $A_i$  step occurs, then  $SF_v(A_1) \wedge \ldots \wedge SF_v(A_n)$  is equivalent to  $SF_v(A_1 \vee \ldots \vee A_n)$ .

Strong fairness can be more difficult to implement than weak fairness, and it is a less common requirement. A strong fairness condition should be used in a specification only if it is needed. When strong and weak fairness are equivalent, the fairness property should be written as weak fairness.

Liveness properties can be subtle. Expressing them with ad hoc temporal formulas can lead to errors. We will specify liveness as the conjunction of weak and/or strong fairness properties whenever possible—and it almost always is possible. Having a uniform way of expressing liveness makes specifications easier to understand. Section 8.9.2 below discusses an even more compelling reason for using fairness to specify liveness.

# 8.7 The Write-Through Cache

Let's now add liveness to the write-through cache, specified in Figure 5.5 on pages 57–59. We want our specification to guarantee that every request eventually receives a response, without requiring that any requests are issued. This requires fairness on all the actions that make up the next-state action *Next* except for the following:

- A Req(p) action, which issues a request.
- An Evict(p, a) action, which evicts an address from the cache.
- A MemQWr action, if memQ contains only write requests and is not full (has fewer than QLen elements). Since a response to a write request can be issued before the value is written to memory, failing to execute a MemQWr action can prevent a response only if it prevents the dequeuing of a read operation in memQ or the enqueuing of an operation (because memQ is full).

For simplicity, let's require fairness for the MemQWr action too; we'll weaken this requirement later. Our liveness condition then has to assert fairness of the actions

$$MemQWr \quad MemQRd \quad Rsp(p) \quad RdMiss(p) \quad DoRd(p) \quad DoWr(p)$$

for all p in Proc. We now must decide whether to assert weak or strong fairness for these actions. Weak and strong fairness are equivalent for an action that, once enabled, remains enabled until it is executed. This is the case for all of these actions except DoRd(p), RdMiss(p), and DoWr(p).

The DoRd(p) action can be disabled by an Evict step that evicts the requested data from the cache. In this case, fairness of other actions should imply that the data will eventually be returned to the cache, re-enabling DoRd(p).

The data cannot be evicted again until the DoRd(p) action is executed, and weak fairness then suffices to ensure that the necessary DoRd(p) step eventually occurs.

The RdMiss(p) and DoWr(p) actions append a request to the memQ queue. They are disabled if that queue is full. A RdMiss(p) or DoWr(p) could be enabled and then become disabled because a RdMiss(q) or DoWr(q), for a different processor q, appends a request to memQ. We therefore need strong fairness for the RdMiss(p) and DoWr(p) actions. So, the fairness conditions we need are

```
Weak Fairness for Rsp(p), DoRd(p), MemQWr, and MemQRd
```

Strong Fairness for RdMiss(p) and DoWr(p).

As before, let's define *vars* to be the tuple of all variables.

$$vars \stackrel{\triangle}{=} \langle memInt, wmem, buf, ctl, cache, memQ \rangle$$

We could just write the liveness condition as

$$(8.34) \land \forall p \in Proc : \land \operatorname{WF}_{vars}(Rsp(p)) \land \operatorname{WF}_{vars}(DoRd(p)) \\ \land \operatorname{SF}_{vars}(RdMiss(p)) \land \operatorname{SF}_{vars}(DoWr(p)) \\ \land \operatorname{WF}_{vars}(MemQWr) \land \operatorname{WF}_{vars}(MemQRd)$$

However, I prefer replacing the conjunction of fairness conditions by a single fairness condition on a disjunction, as we did in Section 8.5 for the memory specification. The WF and SF Conjunction Rules (pages 105 and 106) imply that the liveness condition (8.34) can be rewritten as

$$(8.35) \land \forall p \in Proc : \land \operatorname{WF}_{vars}(Rsp(p) \lor DoRd(p)) \\ \land \operatorname{SF}_{vars}(RdMiss(p) \lor DoWr(p)) \\ \land \operatorname{WF}_{vars}(MemQWr \lor MemQRd)$$

We can now try to simplify (8.35) by moving the quantifier inside the WF and SF formulas. First, because  $\forall$  distributes over  $\land$ , we can rewrite the first conjunct of (8.35) as

```
(8.36) \land \forall p \in Proc : WF_{vars}(Rsp(p) \lor DoRd(p)) \\ \land \forall p \in Proc : SF_{vars}(RdMiss(p) \lor DoWr(p))
```

We can now try to apply the WF Quantifier Rule (page 105) to the first conjunct of (8.36) and the corresponding SF Quantifier Rule to its second conjunct. However, the WF quantifier rule doesn't apply to the first conjunct. It's possible for both  $Rsp(p) \vee DoRd(p)$  and  $Rsp(q) \vee DoRd(q)$  to be enabled at the same time, for two different processors p and q. The formula

(8.37) WF<sub>vars</sub>(
$$\exists p \in Proc : Rsp(p) \lor DoRd(p)$$
)

is satisfied by any behavior in which infinitely many Rsp(p) and DoRd(p) actions occur for some processor p. In such a behavior, Rsp(q) could be enabled for some other processor q without an Rsp(q) step ever occurring, making  $WF_{vars}(Rsp(q) \vee DoRd(q))$  false, which implies that the first conjunct of (8.36) is false. Hence, (8.37) is not equivalent to the first conjunct of (8.36). Similarly, the analogous rule for strong fairness cannot be applied to the second conjunct of (8.36). Formula (8.35) is as simple as we can make it.

Let's return to the observation that we don't have to execute MemQWr if the memQ queue contains only write requests and is not full. In other words, we have to execute MemQWr only if memQ is full or contains a read request. Let's define

$$QCond \stackrel{\triangle}{=} \lor Len(memQ) = QLen$$
  
 $\lor \exists i \in 1 ... Len(memQ) : memQ[i][2].op = "Rd"$ 

so we need eventually execute a MemQWr action only when it's enabled and QCond is true, which is the case iff the action  $QCond \wedge MemQWr$  is enabled. In this case, a MemQWr step is a  $QCond \wedge MemQWr$  step. Hence, it suffices to require weak fairness of the action  $QCond \wedge MemQWr$ . We can therefore replace the second conjunct of (8.35) with

$$WF_{vars}((QCond \wedge MemQWr) \vee MemQRd)$$

We would do this if we wanted the specification to describe the weakest liveness condition that implements the memory specification's liveness condition. However, if the specification were a description of an actual device, then that device would probably implement weak fairness on all MemQWr actions, so we would take (8.35) as the liveness condition.

## 8.8 Quantification

Section 8.1 describes the meaning of ordinary quantification of temporal formulas. For example, the meaning of the formula  $\forall r: F$ , for any temporal formula F, is defined by

$$\sigma \models (\forall \, r \, : \, F) \; \stackrel{\triangle}{=} \; \forall \, r \, : \, (\sigma \models F)$$

where  $\sigma$  is any behavior.

The symbol r in  $\exists r: F$  is usually called a bound variable. But we've been using the term variable to mean something else—something that's declared by a Variable statement in a module. The bound "variable" r is actually a constant

in these formulas—a value that is the same in every state of the behavior.<sup>5</sup> For example, the formula  $\exists r : \Box(x = r)$  asserts that x has the same value in every state of a behavior.

Bounded quantification over a constant set S is defined by

$$\sigma \models (\forall r \in S : F) \triangleq (\forall r \in S : \sigma \models F)$$
  
$$\sigma \models (\exists r \in S : F) \triangleq (\exists r \in S : \sigma \models F)$$

The symbol r is declared to be a constant in formula F. The expression S lies outside the scope of the declaration of r, so the symbol r cannot occur in S. It's easy to define the meanings of these formulas even if S is not a constant—for example, by letting  $\exists r \in S : F$  equal  $\exists r : (r \in S) \land F$ . However, for nonconstant S, it's better to write  $\exists r : (r \in S) \land F$  explicitly.

It's also easy to define the meaning of CHOOSE as a temporal operator. We can just let  $\sigma \models (\text{CHOOSE } r : F)$  be an arbitrary constant value r such that  $\sigma \models F$  equals TRUE, if such an r exists. However, a temporal CHOOSE operator is not needed for writing specifications, so CHOOSE r : F is not a legal TLA<sup>+</sup> formula if F is a temporal formula.

We now come to the temporal existential quantifier  $\exists$ . In the formula  $\exists x : F$ , the symbol x is declared to be a variable in F. Unlike  $\exists r : F$ , which asserts the existence of a single value r, the formula  $\exists x : F$  asserts the existence of a value for x in each state of a behavior. For example, if y is a variable, then the formula  $\exists x : \Box(x \in y)$  asserts that y always has some element x, so y is always a nonempty set. However, the element x could be different in different states, so the values of y in different states could be disjoint.

We have been using  $\exists$  as a hiding operator, thinking of  $\exists x : F$  as F with variable x hidden. The precise definition of  $\exists$  is a bit tricky because, as discussed in Section 8.1, the formula  $\exists x : F$  should be invariant under stuttering. Intuitively,  $\exists x : F$  is satisfied by a behavior  $\sigma$  iff F is satisfied by a behavior  $\tau$  that is obtained from  $\sigma$  by adding and/or deleting stuttering steps and changing the value of x. A precise definition appears in Section 16.2.4 (page 314). However, for writing specifications, you can simply think of  $\exists x : F$  as F with x hidden.

TLA also has a temporal universal quantifier  $\forall$ , defined by

$$\forall x : F \triangleq \neg \exists x : \neg F$$

This operator is hardly ever used. TLA<sup>+</sup> does not allow bounded versions of the operators  $\blacksquare$  and  $\blacktriangledown$ .

 $<sup>^5</sup>$ Logicians use the term *flexible variable* for a TLA variable, and the term *rigid variable* for a symbol like r that represents a constant.

# 8.9 Temporal Logic Examined

#### 8.9.1 A Review

Let's look at the shapes of the specifications that we've written so far. We started with the simple form

(8.38) 
$$Init \wedge \Box [Next]_{vars}$$

where Init is the initial predicate, Next the next-state action, and vars the tuple of all variables. This kind of specification is, in principle, quite straightforward. We then introduced hiding, using  $\exists$  to bind variables that should not appear in the specification. Those bound variables, also called hidden or internal variables, serve only to help describe how the values of the free variables (also called visible variables) change.

Hiding variables is easy enough, and it is mathematically elegant and philosophically satisfying. However, in practice, it doesn't make much difference to a specification. A comment can also tell a reader that a variable should be regarded as internal. Explicit hiding allows implementation to mean implication. A lower-level specification that describes an implementation can be expected to imply a higher-level specification only if the higher-level specification's internal variables, whose values don't really matter, are explicitly hidden. Otherwise, implementation means implementation under a refinement mapping. (See Section 5.8.) However, as explained in Section 10.8 below, implementation often involves a refinement of the visible variables as well.

To express liveness, the specification (8.38) is strengthened to the form

(8.39) 
$$Init \wedge \Box [Next]_{vars} \wedge Liveness$$

where Liveness is the conjunction of formulas of the form  $WF_{vars}(A)$  and/or  $SF_{vars}(A)$ , for actions A. (I'm considering universal quantification to be a form of conjunction.)

#### 8.9.2 Machine Closure

In the specifications of the form (8.39) we've written so far, the actions A whose fairness properties appear in formula Liveness have one thing in common: they are all subactions of the next-state action Next. An action A is a subaction of Next iff every A step is a Next step. Equivalently, A is a subaction of Next iff A implies Next. In almost all specifications of the form (8.39), formula Liveness

<sup>&</sup>lt;sup>6</sup>We can also use the following weaker definition of subaction: A is a subaction of formula (8.38) iff, for every state s of every behavior satisfying (8.38), if A is enabled in state s then  $Next \wedge A$  is also enabled in s.

should be the conjunction of weak and/or strong fairness formulas for subactions of *Next*. I'll now explain why.

When we look at the specification (8.39), we expect *Init* to constrain the initial state, *Next* to constrain what steps may occur, and *Liveness* to describe only what must eventually happen. However, consider the following formula:

$$(8.40) (x = 0) \land \Box [x' = x + 1]_x \land WF_x((x > 99) \land (x' = x - 1))$$

The first two conjuncts of (8.40) assert that x is initially 0 and that any step either increments x by 1 or leaves it unchanged. Hence, they imply that if x ever exceeds 99, then it forever remains greater than 99. The weak fairness property asserts that, if this happens, then x must eventually be decremented by 1—contradicting the second conjunct. Hence, (8.40) implies that x can never exceed 99, so it is equivalent to

$$(x = 0) \land \Box [(x < 99) \land (x' = x + 1)]_x$$

Conjoining the weak fairness property to the first two conjuncts of (8.40) forbids an x' = x + 1 step when x = 99.

A specification of the form (8.39) is called *machine closed* iff the conjunct *Liveness* constrains neither the initial state nor what steps may occur. A more general way to express this is as follows. Let a finite behavior be a finite sequence of states.<sup>7</sup> We say that a finite behavior  $\sigma$  satisfies a safety property S iff the behavior obtained by adding infinitely many stuttering steps to the end of  $\sigma$  satisfies S. If S is a safety property, then we define the pair of formulas S, L to be machine closed iff every finite behavior that satisfies S can be extended to an infinite behavior that satisfies  $S \wedge L$ . We call (8.39) machine closed if the pair of formulas  $Init \wedge \Box[Next]_{vars}$ , Liveness is machine closed.

We seldom want to write a specification that isn't machine closed. If we do write one, it's usually by mistake. Specification (8.39) is guaranteed to be machine closed if *Liveness* is the conjunction of weak and/or strong fairness properties for subactions of *Next*.<sup>8</sup> This condition doesn't hold for specification (8.40), which is not machine closed, because  $(x > 99) \land (x' = x - 1)$  is not a subaction of x' = x + 1.

Liveness requirements are philosophically satisfying. A specification of the form (8.38), which specifies only a safety property, allows behaviors in which the system does nothing. Therefore, the specification is satisfied by a system that does nothing. Expressing liveness requirements with fairness properties is less satisfying. These properties are subtle and it's easy to get them wrong.

<sup>&</sup>lt;sup>7</sup>A finite behavior therefore isn't a behavior, which is an infinite sequence of states. Mathematicians often abuse language in this way.

<sup>&</sup>lt;sup>8</sup>More precisely, this is the case for a finite or countably infinite conjunction of properties of the form WF<sub>v</sub>(A) and/or SF<sub>v</sub>(A), where each  $\langle A \rangle_v$  is a subaction of Next. This result also holds for the weaker definition of subaction in the footnote on the preceding page.

It requires some thought to determine that the liveness condition for the writethrough cache, formula (8.35) on page 108, does imply that every request receives a reply.

It's tempting to express liveness properties more directly, without using fairness properties. For example, it's easy to write a temporal formula asserting for the write-through cache that every request receives a response. When processor p issues a request, it sets ctl[p] to "rdy". We just have to assert that, for every processor p, whenever a state in which ctl[p] = "rdy" is true occurs, there will eventually be a Rsp(p) step:

$$(8.41) \ \forall p \in Proc : \Box((ctl[p] = \text{"rdy"}) \Rightarrow \Diamond \langle Rsp(p) \rangle_{vars})$$

While such formulas are appealing, they are dangerous. It's very easy to make a mistake and write a specification that isn't machine closed.

Except in unusual circumstances, you should express liveness with fairness properties for subactions of the next-state action. These are the most straightforward specifications, and hence the easiest to write and to understand. Most system specifications, even if very detailed and complicated, can be written in this straightforward manner. The exceptions are usually in the realm of subtle, high-level specifications that attempt to be very general. An example of such a specification appears in Section 11.2.

## 8.9.3 Machine Closure and Possibility

Machine closure can be thought of as a possibility condition. For example, machine closure of the pair S,  $\Box \Diamond \langle A \rangle_v$  asserts that for every finite behavior  $\sigma$  satisfying S, it is possible to extend  $\sigma$  to an infinite behavior satisfying S in which infinitely many  $\langle A \rangle_v$  actions occur. If we regard S as a system specification, so a behavior that satisfies S represents a possible execution of the system, then we can restate machine closure of S,  $\Box \Diamond \langle A \rangle_v$  as follows: in any system execution, it is always possible for infinitely many  $\langle A \rangle_v$  actions to occur.

TLA specifications express safety and liveness properties, not possibility properties. A safety property asserts that something is impossible—for example, the system cannot take a step that doesn't satisfy the next-state action. A liveness property asserts that something must eventually happen. System requirements are sometimes stated informally in terms of what is possible. Most of the time, when examined rigorously, these requirements can be expressed with liveness and/or safety properties. (The most notable exceptions are statistical properties, such as assertions about the probability that something happens.) We are never interested in specifying that something might happen. It's never useful to know that the system might produce the right answer. We never have to specify that the user might type an "a"; we must specify what happens if he does.

Machine closure is a property of a pair of formulas, not of a system. Although a possibility property is never a useful assertion about a system, it can be a useful assertion about a specification. A specification S of a system with keyboard input should always allow the user to type an "a". So, every finite behavior satisfying S should be extendable to an infinite behavior satisfying S in which infinitely many "a"s are typed. If the action  $\langle A \rangle_v$  represents the typing of an "a", then saying that the user should always be able to type infinitely many "a"s is equivalent to saying that the pair S,  $\Box \Diamond \langle A \rangle_v$  should be machine closed. If S,  $\Box \Diamond \langle A \rangle_v$  isn't machine closed, then it could become impossible for the user ever to type an "a". Unless the system is allowed to lock the keyboard, this would mean that there was something wrong with the specification.

This kind of possibility property can be proved. For example, to prove that it's always possible for the user to type infinitely many "a"s, we show that conjoining suitable fairness conditions on the input actions implies that the user *must* type infinitely many "a"s. However, proofs of this kind of simple property don't seem to be worth the effort. When writing a specification, you should make sure that possibilities allowed by the real system are allowed by the specification. Once you are aware of what should be possible, you will usually have little trouble ensuring that the specification makes it possible. You should also make sure that what the system *must* do is implied by the specification's fairness conditions. This can be more difficult.

## 8.9.4 Refinement Mappings and Fairness

Section 5.8 (page 62) describes how to prove that the write-through memory implements the memory specification. We have to prove  $Spec \Rightarrow \overline{ISpec}$ , where Spec is the specification of the write-through memory, ISpec is the internal specification of the memory (with the internal variables made visible), and, for any formula F, we let  $\overline{F}$  mean F with expressions omem, octl, and obuf substituted for the variables mem, ctl, and buf. We could rewrite this implication as (5.3) because substitution (overbarring) distributes over operators like  $\land$  and  $\Box$ , so we had

$$\overline{IInit} \land \Box [INext]_{\langle memInt, mem, ctl, buf \rangle}$$

$$\equiv \overline{IInit} \land \Box [INext]_{\langle memInt, mem, ctl, buf \rangle} \quad \text{Because $^-$ distributes over $\wedge$.}$$

$$\equiv \overline{IInit} \land \Box [\overline{INext}]_{\langle memInt, mem, ctl, buf \rangle} \quad \text{Because $^-$ distributes over $\square[\cdots]_{...}$.}$$

$$\equiv \overline{IInit} \land \Box [\overline{INext}]_{\langle memInt, mem, ctl, buf \rangle} \quad \text{Because $^-$ distributes over $\langle ... \rangle$.}$$

$$\equiv \overline{IInit} \land \Box [\overline{INext}]_{\langle memInt, mem, ctl, buf \rangle} \quad \text{Because $\overline{memInt} = memInt.}$$

Adding liveness to the specifications adds conjuncts to the formulas Spec and ISpec. Suppose we take formula Liveness2, defined in (8.19) on page 101, as

the liveness property of ISpec. Then  $\overline{ISpec}$  has the additional term  $\overline{Liveness2}$ , which can be simplified as follows:

```
\begin{array}{ll} \textit{Liveness2} \\ & \equiv \overline{\forall \ p \in \textit{Proc} : \text{WF}_{\textit{vars}}(\textit{Do}(p) \lor \textit{Rsp}(p))} \\ & \equiv \forall \ p \in \textit{Proc} : \overline{\text{WF}_{\textit{vars}}(\textit{Do}(p) \lor \textit{Rsp}(p))} \end{array} \quad \text{By definition of } \textit{Liveness2}. \\ & \equiv \forall \ p \in \textit{Proc} : \overline{\text{WF}_{\textit{vars}}(\textit{Do}(p) \lor \textit{Rsp}(p))} \end{array} \quad \text{Because $^-$ distributes over $\forall$ .}
```

But we cannot automatically move the  $\bar{}$  inside the WF because substitution does not, in general, distribute over ENABLED, and hence it does not distribute over WF or SF. For the specifications and refinement mappings that occur in practice, including this one, simply replacing each  $\overline{\mathrm{WF}_v(A)}$  by  $\mathrm{WF}_{\overline{v}}(\overline{A})$  and each  $\overline{\mathrm{SF}_v(A)}$  by  $\mathrm{SF}_{\overline{v}}(\overline{A})$  does give the right result. However, you don't have to depend on this. You can instead expand the definitions of WF and SF to get, for example:

$$\overline{\mathrm{WF}_v(A)} \ \equiv \ \overline{\square \diamondsuit \neg \mathrm{ENABLED} \, \langle A \rangle_v \, \vee \, \square \diamondsuit \langle A \rangle_v} \quad \text{By definition of WF.}$$

$$\equiv \ \square \diamondsuit \neg \overline{\mathrm{ENABLED} \, \langle A \rangle_v \, \vee \, \square \diamondsuit \langle \overline{A} \rangle_{\overline{v}}} \quad \text{By distributivity of } \overline{-}.$$

You can compute the ENABLED predicates "by hand" and then perform the substitution. When computing ENABLED predicates, it suffices to consider only states satisfying the safety part of the specification, which usually means that ENABLED  $\langle A \rangle_v$  equals ENABLED A. You can then compute ENABLED predicates using the following rules:

- 1. Enabled  $(A \vee B) \equiv (\text{Enabled } A) \vee (\text{Enabled } B), \text{ for any actions } A$  and B
- 2. Enabled  $(P \wedge A) \equiv P \wedge (\text{enabled } A)$ , for any state predicate P and action A.
- 3. ENABLED  $(A \wedge B) \equiv (\text{ENABLED } A) \wedge (\text{ENABLED } B)$ , if A and B are actions such that the same variable does not appear primed in both A and B.
- 4. ENABLED  $(x' = exp) \equiv \text{TRUE}$  and ENABLED  $(x' \in exp) \equiv (exp \neq \{\})$ , for any variable x and state function exp.

For example:

### 8.9.5 The Unimportance of Liveness

While philosophically important, in practice the liveness property of (8.39) is not as important as the safety part,  $Init \land \Box [Next]_{vars}$ . The ultimate purpose of writing a specification is to avoid errors. Experience shows that most of the benefit from writing and using a specification comes from the safety part. On the other hand, the liveness property is usually easy enough to write. It typically constitutes less than five percent of a specification. So, you might as well write the liveness part. However, when looking for errors, most of your effort should be devoted to examining the safety part.

### 8.9.6 Temporal Logic Considered Confusing

The most general type of specification I've discussed so far has the form

$$(8.42) \exists v_1, \ldots, v_n : Init \wedge \Box [Next]_{vars} \wedge Liveness$$

where *Liveness* is the conjunction of fairness properties of subactions of *Next*. This is a very restricted class of temporal-logic formulas. Temporal logic is quite expressive, and one can combine its operators in all sorts of ways to express a wide variety of properties. This suggests the following approach to writing a specification: express each property that the system must satisfy with a temporal formula, and then conjoin all these formulas. For example, formula (8.41) above expresses the property of the write-through cache that every request eventually receives a response.

This approach is philosophically appealing. It has just one problem: it's practical for only the very simplest of specifications—and even for them, it seldom works well. The unbridled use of temporal logic produces formulas that are hard to understand. Conjoining several of these formulas produces a specification that is impossible to understand.

The basic form of a TLA specification is (8.42). Most specifications should have this form. We can also use this kind of specification as a building block. Chapters 9 and 10 describe situations in which we write a specification as a conjunction of such formulas. Section 10.7 introduces an additional temporal operator  $\stackrel{t}{\Rightarrow}$  and explains why we might want to write a specification  $F\stackrel{t}{\Rightarrow} G$ , where F and G have the form (8.42). But such specifications are of limited practical use. Most engineers need only know how to write specifications of the form (8.42). Indeed, they can get along quite well with specifications of the form (8.38) that express only safety properties and don't hide any variables.

# Chapter 9

# Real Time

With a liveness property, we can specify that a system must eventually respond to a request. We cannot specify that it must respond within the next 100 years. To specify timely response, we must use a real-time property.

A system that does not respond within our lifetime isn't very useful, so we might expect real-time specifications to be common. They aren't. Formal specifications are most often used to describe what a system does rather than how long it takes to do it. However, you may someday want to specify real-time properties of a system. This chapter tells you how.

## 9.1 The Hour Clock Revisited

Let's return to our specification of the simple hour clock in Chapter 2, which asserts that the variable hr cycles through the values 1 through 12. We now add the requirement that the clock keep correct time. For centuries, scientists have represented the real-time behavior of a system by introducing a variable, traditionally t, whose value is a real number that represents time. A state in which t=-17.51 represents a state of the system at time -17.51, perhaps measured in seconds elapsed since 00:00 UT on 1 January 2000. In TLA<sup>+</sup> specifications, I prefer to use the variable now rather than t. For linguistic convenience, I will usually assume that the unit of time is the second, though we could just as well choose any other unit.

Unlike sciences such as physics and chemistry, computer science studies systems whose behavior can be described by a sequence of discrete states, rather than by states that vary continuously with time. We consider the hour clock's display to change directly from reading 12 to reading 1, and ignore the continuum of intermediate states that occur in the physical display. This means that we pretend that the change is instantaneous (happens in 0 seconds). So, a

Remember that a state is an assignment of values to all variables. real-time specification of the clock might allow the step

$$\begin{bmatrix} hr &= 12\\ now &= \sqrt{2.47} \end{bmatrix} \ \rightarrow \ \begin{bmatrix} hr &= 1\\ now &= \sqrt{2.47} \end{bmatrix}$$

The value of now advances between changes to hr. If we wanted to specify how long it takes the display to change from 12 to 1, we would have to introduce an intermediate state that represents a changing display—perhaps by letting hr assume some intermediate value such as 12.5, or by adding a Boolean-valued variable chg whose value indicates whether the display is changing. We won't do this, but will be content to specify an hour clock in which we consider the display to change instantaneously.

The value of now changes between changes to hr. Just as we represent a continuously varying clock display by a variable whose value changes in discrete steps, we let the value of now change in discrete steps. A behavior in which now increases in femtosecond increments would be an accurate enough description of continuously changing time for our specification of the hour clock. In fact, there's no need to choose any particular granularity of time; we can let now advance by arbitrary amounts between clock ticks. (Since the value of hr is unchanged by steps that change now, the requirement that the clock keep correct time will rule out behaviors in which now changes by too much in a single step.)

What real-time condition should our hour clock satisfy? We might require that it always display the time correctly to within  $\rho$  seconds, for some real number  $\rho$ . However, this is not typical of the real-time requirements that arise in actual systems. Instead, we require that the clock tick approximately once per hour. More precisely, we require that the interval between ticks be one hour plus or minus  $\rho$  seconds, for some positive number  $\rho$ . Of course, this requirement allows the time displayed by the clock eventually to drift away from the actual time. But that's what real clocks do if they are not reset.

We could start our specification of the real-time clock from scratch. However, we still want the hour clock to satisfy the specification HC of module HourClock (Figure 2.1 on page 20). We just want to add an additional real-time requirement. So, we will write the specification as the conjunction of HC and a formula requiring that the clock tick every hour, plus or minus  $\rho$  seconds. This requirement is the conjunction of two separate conditions: that the clock tick at most once every  $3600 - \rho$  seconds, and at least once every  $3600 + \rho$  seconds.

To specify these requirements, we introduce a variable that records how much time has elapsed since the last clock tick. Let's call it t for timer. The value of t is set to 0 by a step that represents a clock tick—namely, by an HCnxt step. Any step that represents the passing of s seconds should advance t by s. A step represents the passing of time iff it changes now, and such a step represents the passage of now' - now seconds. So, the change to the timer t is described by the action

$$TNext \stackrel{\triangle}{=} t' = \text{IF } HCnxt \text{ THEN } 0 \text{ ELSE } t + (now' - now)$$

We let t initially equal 0, so we consider the initial state to be one in which the clock has just ticked. The specification of how t changes is then a formula asserting that t initially equals 0, and that every step is a TNext step or else leaves unchanged all relevant variables—namely, t, hr, and now. This formula is

$$Timer \stackrel{\Delta}{=} (t=0) \wedge \Box [TNext]_{\langle t, hr, now \rangle}$$

The requirement that the clock tick at least once every  $3600 + \rho$  seconds means that it's always the case that at most  $3600 + \rho$  seconds have elapsed since the last HCnxt step. Since t always equals the elapsed time since the last HCnxt step, this requirement is expressed by the formula

$$MaxTime \stackrel{\triangle}{=} \Box (t \leq 3600 + \rho)$$

(Since we can't measure time with perfect accuracy, it doesn't matter whether we use < or  $\le$  in this formula. When we generalize from this example, it is a bit more convenient to use  $\le$ .)

The requirement that the clock tick at most once every  $3600 - \rho$  seconds means that, whenever an HCnxt step occurs, at least  $3600 - \rho$  seconds have elapsed since the previous HCnxt step. This suggests the condition

$$(9.1) \quad \Box(HCnxt \Rightarrow (t \ge 3600 - \rho))$$

However, (9.1) isn't a legal TLA formula because  $HCnxt \Rightarrow ...$  is an action (a formula containing primes), and a TLA formula asserting that an action is always true must have the form  $\Box[A]_v$ . We don't care about steps that leave hr unchanged, so we can replace (9.1) by the TLA formula

$$MinTime \stackrel{\triangle}{=} \Box [HCnxt \Rightarrow (t \ge 3600 - \rho)]_{hr}$$

The desired real-time constraint on the clock is expressed by the conjunction of these three formulas:

$$HCTime \triangleq Timer \land MaxTime \land MinTime$$

Formula HCTime contains the variable t, and the specification of the real-time clock should describe only the changes to hr (the clock display) and now (the time). So, we have to hide t. Hiding is expressed in  $TLA^+$  by the temporal existential quantifier  $\exists$ , introduced in Section 4.3 (page 41). However, as explained in that section, we can't simply write  $\exists$  t: HCTime. We must define HCTime in a module that declares t, and then use a parametrized instantiation of that module. This is done in Figure 9.1 on page 121. Instead of defining HCTime in a completely separate module, I have defined it in a submodule named Inner of the module RealTimeHourClock containing the specification of the real-time hour clock. Note that all the symbols declared and defined in the main module

In the generalization,  $\geq$  will be more convenient than >.

up to that point can be used in the submodule. Submodule *Inner* is instantiated in the main module with the statement

$$I(t) \stackrel{\triangle}{=} \text{INSTANCE } Inner$$

The t in HCTime can then be hidden by writing  $\exists t: I(t)! HCTime$ .

The formula  $HC \wedge (\exists t: I(t)! HCTime)$  describes the possible changes to the value of hr, and relates those changes to the value of now. But it says very little about how the value of now can change. For example, it allows the following behavior:

$$\begin{bmatrix} hr & = 11 \\ now & = 23.5 \end{bmatrix} \rightarrow \begin{bmatrix} hr & = 11 \\ now & = 23.4 \end{bmatrix} \rightarrow \begin{bmatrix} hr & = 11 \\ now & = 23.5 \end{bmatrix} \rightarrow \begin{bmatrix} hr & = 11 \\ now & = 23.4 \end{bmatrix} \rightarrow \cdots$$

Because time can't go backwards, such a behavior doesn't represent a physical possibility. Everyone knows that time only increases, so there's no need to forbid this behavior if the only purpose of our specification is to describe the hour clock. However, a specification should also allow us to reason about a system. If the clock ticks approximately once per hour, then it can't stop. However, as the behavior above shows, the formula  $HC \wedge (\exists t: I(t)!HCTime)$  by itself allows the clock to stop. To infer that it can't, we also need to state how *now* changes.

We define a formula RTnow that specifies the possible changes to now. This formula does not specify the granularity of the changes to now; it allows a step to advance now by a microsecond or by a century. However, we have decided that a step that changes hr should leave now unchanged, which implies that a step that changes now should leave hr unchanged. Therefore, steps that change now are described by the following action, where Real is the set of all real numbers:

$$NowNext \stackrel{\triangle}{=} \land now' \in \{r \in Real : r > now\}$$
  $now'$  can equal any real number  $> now$ .  $\land$  UNCHANGED  $hr$ 

Formula RTnow should also allow steps that leave now unchanged. The initial value of now is an arbitrary real number (we can start the system at any time), so the safety part of RTnow is

$$(now \in Real) \wedge \Box [NowNext]_{now}$$

The liveness condition we want is that now should increase without bound. Simple weak fairness of the NowNext action isn't good enough, because it allows "Zeno" behaviors such as

Weak fairness is discussed in Chapter 8.

$$[now = .9] \rightarrow [now = .99] \rightarrow [now = .999] \rightarrow [now = .9999] \rightarrow \cdots$$

in which the value of now remains bounded. Weak fairness of the action  $NowNext \wedge (now' > r)$  implies that eventually a NowNext step will occur in which the new value of now is greater than r. (This action is always enabled, so weak fairness implies that infinitely many such actions must occur.) Asserting

```
- Module RealTimeHourClock —
EXTENDS Reals, HourClock
VARIABLE now
                     The current time, measured in seconds.
CONSTANT Rho
                     A positive real number.
ASSUME (Rho \in Real) \land (Rho > 0)
                                                    - module Inner -
   Variable t
   TNext \triangleq t' = \text{IF } HCnxt \text{ THEN } 0 \text{ ELSE } t + (now' - now)
             \stackrel{\Delta}{=} (t=0) \wedge \Box [TNext]_{(t,hr,now)} t is the elapsed time since the last HCnxt step.
   MaxTime \stackrel{\triangle}{=} \Box (t \leq 3600 + Rho)
                                                              t is always at most 3600 + Rho.
   MinTime \stackrel{\triangle}{=} \Box [HCnxt \Rightarrow t \geq 3600 - Rho]_{hr} An HCnxt step can occur only if t \geq 3600 - Rho.
   HCTime \stackrel{\triangle}{=} Timer \wedge MaxTime \wedge MinTime
I(t) \stackrel{\triangle}{=} \text{INSTANCE } Inner
NowNext \triangleq \land now' \in \{r \in Real : r > now\} A NowNext step can advance now by any amount
                                                              while leaving hr unchanged.
                  \wedge unchanged hr
RTnow \stackrel{\triangle}{=} \land now \in Real
                                                                             RTnow specifies how time may change.
                \wedge \Box [NowNext]_{now}
                \land \forall r \in Real : WF_{now}(NowNext \land (now' > r))
RTHC \stackrel{\Delta}{=} HC \wedge RTnow \wedge (\exists t : I(t)! HCTime) The complete specification.
```

**Figure 9.1:** The real-time specification of an hour clock that ticks every hour, plus or minus Rho seconds.

this for all real numbers r implies that now grows without bound, so we take as the fairness condition<sup>1</sup>

$$\forall r \in Real : WF_{now}(NowNext \land (now' > r))$$

The complete specification RTHC of the real-time hour clock, with the definition of formula RTnow, is in the RealTimeHourClock module of Figure 9.1 on this page. That module extends the standard Reals module, which defines the set Real of real numbers.

<sup>&</sup>lt;sup>1</sup>An equivalent condition is  $\forall r \in Real : \Diamond(now > r)$ , but I like to express fairness with WF and SF formulas.

# 9.2 Real-Time Specifications in General

In Section 8.4 (page 96), we saw that the appropriate generalization of the liveness requirement that the hour clock tick infinitely often is weak fairness of the clock-tick action. There is a similar generalization for real-time specifications. Weak fairness of an action A asserts that if A is continuously enabled, then an A step must eventually occur. The real-time analog is that if A is continuously enabled for  $\epsilon$  seconds, then an A step must occur. Since an HCnxt action is always enabled, the requirement that the clock tick at least once every  $3600 + \rho$  seconds can be expressed in this way by letting A be HCnxt and  $\epsilon$  be  $3600 + \rho$ .

The requirement that an HCnxt action occur at most once every  $3600 - \rho$  seconds can be similarly generalized to the condition that an action A must be continuously enabled for at least  $\delta$  seconds before an A step can occur.

The first condition, the upper bound  $\epsilon$  on how long A can be enabled without an A step occurring, is vacuously satisfied if  $\epsilon$  equals Infinity—a value defined in the Reals module to be greater than any real number. The second condition, the lower bound  $\delta$  on how long A must be enabled before an A step can occur, is vacuously satisfied if  $\delta$  equals 0. So, nothing is lost by combining both of these conditions into a single formula containing  $\delta$  and  $\epsilon$  as parameters. I now define such a formula, which I call a real-time bound condition.

The weak fairness formula  $\operatorname{WF}_v(A)$  actually asserts weak fairness of the action  $\langle A \rangle_v$ , which equals  $A \wedge (v' \neq v)$ . The subscript v is needed to rule out stuttering steps. Since the truth of a meaningful formula can't depend on whether or not there are stuttering steps, it makes no sense to say that an A step did or did not occur if that step could be a stuttering step. For this reason, the corresponding real-time condition must also be a condition on an action  $\langle A \rangle_v$ , not on an arbitrary action A. In most cases of interest, v is the tuple of all variables that occur in A. I therefore define the real-time bound formula  $RTBound(A, v, \delta, \epsilon)$  to assert that

- An  $\langle A \rangle_v$  step cannot occur until  $\langle A \rangle_v$  has been continuously enabled for at least  $\delta$  time units since the last  $\langle A \rangle_v$  step—or since the beginning of the behavior.
- $\langle A \rangle_v$  can be continuously enabled for at most  $\epsilon$  time units before an  $\langle A \rangle_v$  step occurs.

 $RTBound(A, v, \delta, \epsilon)$  generalizes the formula  $\exists t: I(t)! HCTime$  of the real-time hour-clock specification, and it can be defined in the same way, using a submodule. However, the definition can be structured a little more compactly as

$$RTBound(A, v, D, E) \triangleq \text{Let } Timer(t) \triangleq \dots$$

$$\dots \qquad \dots \qquad \dots \qquad \dots \qquad \qquad \exists t : Timer(t) \wedge \dots$$

For the TLA<sup>+</sup> specification, I have replaced  $\delta$  and  $\epsilon$  by D and E.

We first define Timer(t) to be a temporal formula asserting that t always equals the length of time that  $\langle A \rangle_v$  has been continuously enabled since the last  $\langle A \rangle_v$  step. The value of t should be set to 0 by an  $\langle A \rangle_v$  step or a step that disables  $\langle A \rangle_v$ . A step that advances now should increment t by now' - now iff  $\langle A \rangle_v$  is enabled. Changes to t are therefore described by the action

$$TNext(t) \triangleq t' = \text{IF } \langle A \rangle_v \lor \neg (\text{ENABLED } \langle A \rangle_v)'$$
  
 $THEN \ 0$   
 $ELSE \ t + (now' - now)$ 

We are interested in the meaning of Timer(t) only when v is a tuple whose components include all the variables that may appear in A. In this case, a step that leaves v unchanged cannot enable or disable  $\langle A \rangle_v$ . So, the formula Timer(t) should allow steps that leave t, v, and now unchanged. Letting the initial value of t be 0, we define

$$Timer(t) \stackrel{\Delta}{=} (t = 0) \wedge \Box [TNext(t)]_{\langle t, v, now \rangle}$$

Formulas MaxTime and MinTime of the real-time hour clock's specification have the obvious generalizations:

• MaxTime(t) asserts that t is always less than or equal to E:

$$MaxTime(t) \stackrel{\triangle}{=} \Box(t \leq E)$$

• MinTime(t) asserts that an  $\langle A \rangle_v$  step can occur only if  $t \geq D$ :

$$MinTime(t) \triangleq \Box [A \Rightarrow (t \geq D)]_v$$

(An equally plausible definition of MinTime(t) is  $\Box[\langle A \rangle_v \Rightarrow (t \geq D)]_v$ , but the two are, in fact, equivalent.)

We then define RTBound(A, v, D, E) to equal

$$\exists t : Timer(t) \land MaxTime(t) \land MinTime(t)$$

We must also generalize formula RTnow of the real-time hour clock's specification. That formula describes how now changes, and it asserts that hr remains unchanged when now changes. The generalization is the formula RTnow(v), which replaces hr with an arbitrary state function v that will usually be the tuple of all variables, other than now, appearing in the specification. Using these definitions, the specification RTHC of the real-time hour clock can be written

$$HC \wedge RTnow(hr) \wedge RTBound(HCnxt, hr, 3600 - Rho, 3600 + Rho)$$

The *RealTime* module, with its definitions of *RTBound* and *RTnow*, appears in Figure 9.2 on page 125.

Strong fairness strengthens weak fairness by requiring an A step to occur not just if action A is continuously enabled, but if it is repeatedly enabled. Being

repeatedly enabled includes the possibility that it is also repeatedly disabled. We can similarly strengthen our real-time bound conditions by defining a stronger formula  $SRTBound(A, v, \delta, \epsilon)$  to assert that

- An  $\langle A \rangle_v$  step cannot occur until  $\langle A \rangle_v$  has been enabled for a total of at least  $\delta$  time units since the last  $\langle A \rangle_v$  step—or since the beginning of the behavior.
- $\langle A \rangle_v$  can be enabled for a total of at most  $\epsilon$  time units before an  $\langle A \rangle_v$  step occurs.

If  $\epsilon < Infinity$ , then  $RTBound(A, v, \delta, \epsilon)$  implies that an  $\langle A \rangle_v$  step must occur if  $\langle A \rangle_v$  is continuously enabled for  $\epsilon$  seconds. Hence, if  $\langle A \rangle_v$  is ever enabled forever, infinitely many  $\langle A \rangle_v$  steps must occur. Thus,  $RTBound(A, v, \delta, \epsilon)$  implies weak fairness of A. More precisely,  $RTBound(A, v, \delta, \epsilon)$  and RTnow(v) together imply  $WF_v(A)$ . However,  $SRTBound(A, v, \delta, \epsilon)$  does not similarly imply strong fairness of A. It allows behaviors in which  $\langle A \rangle_v$  is enabled infinitely often but never executed—for example, A can be enabled for  $\epsilon/2$  seconds, then for  $\epsilon/4$  seconds, then for  $\epsilon/8$  seconds, and so on. For this reason, SRTBound does not seem to be of much practical use, so I won't bother defining it formally.

# 9.3 A Real-Time Caching Memory

Let's now use the *RealTime* module to write a real-time versions of the linearizable memory specification of Section 5.3 (page 51) and the write-through cache specification of Section 5.6 (page 54). We obtain the real-time memory specification by strengthening the specification in module *Memory* (Figure 5.3 on page 53) to require that the memory responds to a processor's requests within *Rho* seconds. The complete memory specification *Spec* of module *Memory* was obtained by hiding the variables *mem*, *ctl*, and *buf* in the internal specification *ISpec* of module *InternalMemory*. It's generally easier to add a real-time constraint to an internal specification, where the constraints can mention the internal (hidden) variables. So, we first add the timing constraint to *ISpec* and then hide the internal variables.

To specify that the system must respond to a processor request within Rho seconds, we add an upper-bound timing constraint for an action that becomes enabled when a request is issued, and that becomes disabled (possibly by being executed) only when the processor responds to the request. In specification ISpec, responding to a request requires two actions—Do(p) to perform the operation internally, and Rsp(p) to issue the response. Neither of these actions is the one we want; we have to define a new action for the purpose. There is a pending request for processor p iff ctl[p] equals "rdy". So, we assert that the

#### MODULE RealTime

This module declares the variable now, which represents real time, and defines operators for writing real-time specifications. Real-time constraints are added to a specification by conjoining it with RTnow(v) and formulas of the form  $RTBound(A, v, \delta, \epsilon)$  for actions A, where v is the tuple of all specification variables and  $0 \le \delta \le \epsilon \le Infinity$ .

EXTENDS Reals

VARIABLE now The value of now is a real number that represents the current time, in unspecified units.

 $RTBound(A, v, \delta, \epsilon)$  asserts that an  $\langle A \rangle_v$  step can occur only after  $\langle A \rangle_v$  has been continuously enabled for  $\delta$  time units since the last  $\langle A \rangle_v$  step (or the beginning of the behavior), and it must occur before  $\langle A \rangle_v$  has been continuously enabled for more than  $\epsilon$  time units since the last  $\langle A \rangle_v$  step (or the beginning of the behavior).

```
RTBound(A, v, D, E) \triangleq \\ \text{LET } TNext(t) \triangleq t' = \text{IF } \langle A \rangle_v \vee \neg (\text{ENABLED } \langle A \rangle_v)' \qquad Timer(t) \text{ asserts that } t \text{ is the length } \\ \text{THEN } 0 \qquad \qquad \text{of time } \langle A \rangle_v \text{ has been continuously } \\ \text{ELSE } t + (now' - now) \qquad \text{enabled without an } \langle A \rangle_v \text{ step occurring.} \\ Timer(t) \triangleq (t = 0) \wedge \Box [TNext(t)]_{\langle t, v, now \rangle} \\ MaxTime(t) \triangleq \Box (t \leq E) \quad \text{Asserts that } t \text{ is always} \leq E. \\ MinTime(t) \triangleq \Box [A \Rightarrow (t \geq D)]_v \quad \text{Asserts that an } \langle A \rangle_v \text{ step can occur only if } t \geq D. \\ \text{IN } \exists t : Timer(t) \wedge MaxTime(t) \wedge MinTime(t)
```

RTnow(v) asserts that now is a real number that is increased without bound, in arbitrary increments, by steps that leave v unchanged.

```
RTnow(v) \triangleq \text{LET } NowNext \triangleq \land now' \in \{r \in Real : r > now\} \\ \land \text{UNCHANGED } v \text{IN } \land now \in Real \\ \land \Box [NowNext]_{now} \\ \land \forall r \in Real : \text{WF}_{now}(NowNext \land (now' > r))
```

**Figure 9.2:** The *RealTime* module for writing real-time specifications.

following action cannot be enabled for more than *Rho* seconds without being executed:

$$Respond(p) \triangleq (ctl[p] \neq "rdy") \land (ctl'[p] = "rdy")$$

The complete specification is formula *RTSpec* of module *RTMemory* in Figure 9.3 on the next page. To permit variables *mem*, *ctl*, and *buf* to be hidden, the *RTMemory* module contains a submodule *Inner* that extends module *InternalMemory*.

Having added a real-time constraint to the specification of a linearizable memory, let's strengthen the specification of the write-through cache so it sat-

```
- module RTMemory -
A specification that strengthens the linearizable memory specification of Section 5.3 by requiring that a response
be sent to every processor request within Rho seconds.
EXTENDS MemoryInterface, RealTime
CONSTANT Rho
ASSUME (Rho \in Real) \land (Rho > 0)
                                                 MODULE Inner
  We introduce a submodule so we can hide the variables mem, ctl, and buf.
  EXTENDS Internal Memory
  Respond(p) \triangleq
                                                  Respond(p) is enabled when a request is received from p; it is
        (ctl[p] \neq \text{"rdy"}) \land (ctl'[p] = \text{"rdy"})
                                                  disabled when a Respond(p) step issues the response.
  RTISpec \stackrel{\Delta}{=} \land ISpec
                                                                                 We assert an upper-bound delay
                   \land \forall p \in Proc : RTBound(Respond(p), ctl, 0, Rho)
                                                                                 of Rho on Respond(p), for all
                                                                                 processors p.
                   \land RTnow(\langle memInt, mem, ctl, buf \rangle)
Inner(mem, ctl, buf) \stackrel{\Delta}{=} INSTANCE Inner
RTSpec \triangleq \exists mem, ctl, buf : Inner(mem, ctl, buf)!RTISpec
```

**Figure 9.3:** A real-time version of the linearizable memory specification.

isfies that constraint. The object is not just to add any real-time constraint that does the job—that's easy to do by using the same constraint that we added to the memory specification. We want to write a specification of a real-time algorithm—a specification that tells an implementer how to meet the real-time constraints. This is generally done by placing real-time bounds on the original actions of the untimed specification, not by adding time bounds on a new action, as we did for the memory specification. An upper-bound constraint on the response time should be achieved by enforcing upper-bound constraints on the system's actions.

If we try to achieve a bound on response time by adding real-time bounds to the write-through cache specification's actions, we encounter the following problem. Operations by different processors "compete" with one another to enqueue operations on the finite queue memQ. For example, when servicing a write request for processor p, the system must execute a DoWr(p) action to enqueue the operation to the tail of memQ. That action is not enabled if memQ is full. The DoWr(p) action can be continually disabled by the system performing DoWr or RdMiss actions for other processors. That's why, to guarantee liveness—that each request eventually receives a response—in Section 8.7 (page 107) we had to assert strong fairness of DoWr and RdMiss actions. The only way to ensure

that a DoWr(p) action is executed within some length of time is to use lower-bound constraints on the actions of other processors to ensure that they cannot perform DoWr or RdMiss actions too frequently. Although such a specification is possible, it is not the kind of approach anyone is likely to take in practice.

The usual method of enforcing real-time bounds on accesses to a shared resource is to schedule the use of the resource by different processors. So, let's modify the write-through cache to add a scheduling discipline to actions that enqueue operations on memQ. We use round-robin scheduling, which is probably the easiest one to implement. Suppose processors are numbered from 0 through N-1. Round-robin scheduling means that an operation for processor p is the next one to be enqueued after an operation for processor q iff there is not an operation for any of the processors (q+1) % N, (q+2) % N, ..., (p-1) % N waiting to be put on memQ.

To express this formally, we first let the set Proc of processors equal the set 0..(N-1) of integers. We normally do this by defining Proc to equal 0..(N-1). However, we want to reuse the parameters and definitions from the write-through cache specification, and that's easiest to do by extending module WriteThroughCache. Since Proc is a parameter of that module, we can't define it. We therefore let N be a new constant parameter and let Proc = 0..(N-1) be an assumption.<sup>2</sup>

To implement round-robin scheduling, we use a variable lastP that equals the last processor whose operation was enqueued to memQ. We define the operator position so that p is the  $position(p)^{th}$  processor after lastP in the round-robin order:

$$position(p) \triangleq \text{CHOOSE } i \in 1 ... N : p = (lastP + i) \% N$$

(Thus, position(lastP) equals N.) An operation for processor p can be the next to access memQ iff there is no operation for a processor q with position(q) < position(p) ready to access it—that is, iff canGoNext(p) is true, where

$$canGoNext(p) \stackrel{\triangle}{=} \forall q \in Proc : (position(q) < position(p)) \Rightarrow \neg \text{ENABLED} (RdMiss(q) \lor DoWr(q))$$

We then define RTRdMiss(p) and RTDoWr(p) to be the same as RdMiss(p) and DoWr(p), respectively, except that they have the additional enabling condition canGoNext(p), and they set lastP to p. The other subactions of the next-state action are the same as before, except that they must also leave lastP unchanged.

For simplicity, we assume a single upper bound of *Epsilon* on the length of time any of the actions of processor p can remain enabled without being executed—except for the Evict(p, a) action, which we never require to happen. In general, suppose  $A_1, \ldots, A_k$  are actions such that (i) no two of them are

 $<sup>^2</sup>$ We could also instantiate module WriteThroughCache with 0...(N-1) substituted for Proc; but that would require declaring the other parameters of WriteThroughCache, including the ones from the MemoryInterface module.

ever simultaneously enabled, and (ii) once any  $A_i$  becomes enabled, it must be executed before another  $A_j$  can be enabled. In this case, a single RTBound constraint on  $A_1 \vee \ldots \vee A_k$  is equivalent to separate constraints on all the  $A_i$ . We can therefore place a single constraint on the disjunction of all the actions of processor p, except that we can't use the same constraint for both DoRd(p) and RTRdMiss(p) because an Evict(p, a) step could disable DoRd(p) and enable RTRdMiss(p). We therefore use a separate constraint for RTRdMiss(p).

We assume an upper bound of Delta on the time MemQWr or MemQRd can be enabled without dequeuing an operation from memQ. The variable memQ represents a physical queue between the bus and the main memory, and Delta must be large enough so an operation inserted into an empty queue will reach the memory and be dequeued within Delta seconds.

We want the real-time write-through cache to implement the real-time memory specification. This requires an assumption relating Delta, Epsilon, and Rho to assure that the memory specification's timing constraint is satisfied—namely, that the delay between when the memory receives a request from processor p and when it responds is at most Rho. Determining this assumption requires computing an upper bound on that delay. Finding the smallest upper bound is hard; it's easier to show that

$$2*(N+1)*Epsilon + (N+QLen)*Delta$$

is an upper bound. So we assume that this value is less than or equal to Rho.

The complete specification appears in Figure 9.4 on the following two pages. The module also asserts as a theorem that the specification *RTSpec* of the real-time write-through cache implements (implies) the real-time memory specification, formula *RTSpec* of module *RTMemory*.

### 9.4 Zeno Specifications

I have described the formula  $RTBound(HCnxt, hr, \delta, \epsilon)$  as asserting that an HCnxt step must occur within  $\epsilon$  seconds of the previous HCnxt step. However, implicit in this description is a notion of causality that is not present in the formula. It would be just as accurate to describe the formula as asserting that now cannot advance by more than  $\epsilon$  seconds before the next HCnxt step occurs. The formula doesn't tell us whether this condition is met by causing the clock to tick or by preventing time from advancing. Indeed, the formula is satisfied by a "Zeno" behavior:<sup>3</sup>

$$\begin{bmatrix} hr & = 11 \\ now & = 0 \end{bmatrix} \ \rightarrow \ \begin{bmatrix} hr & = 11 \\ now & = \epsilon/2 \end{bmatrix} \ \rightarrow \ \begin{bmatrix} hr & = 11 \\ now & = 3\epsilon/4 \end{bmatrix} \ \rightarrow \ \begin{bmatrix} hr & = 11 \\ now & = 7\epsilon/8 \end{bmatrix} \ \rightarrow \ \cdots$$

<sup>&</sup>lt;sup>3</sup>The Greek philosopher Zeno posed the paradox that an arrow first had to travel half the distance to its target, then the next quarter of the distance, then the next eighth, and so on; thus it should not be able to land within a finite length of time.

```
— MODULE RTWriteThroughCache -
EXTENDS WriteThroughCache, RealTime
Constant N
                                                    We assume that the set Proc of processors
                                                    equals 0 .. N-1.
Assume (N \in Nat) \land (Proc = 0 ... N - 1)
CONSTANTS Delta, Epsilon, Rho Some real-time bounds on actions.
ASSUME \land (Delta \in Real) \land (Delta > 0)
          \land (Epsilon \in Real) \land (Epsilon > 0)
          \land (Rho \in Real) \land (Rho > 0)
          \wedge 2 * (N+1) * Epsilon + (N + QLen) * Delta \leq Rho
We modify the write-through cache specification to require that operations for different processors are enqueued
on memQ in round-robin order.
VARIABLE lastP The last processor to enqueue an operation on memQ.
RTInit \stackrel{\Delta}{=} Init \land (lastP \in Proc) Initially, lastP can equal any processor.
position(p) \stackrel{\Delta}{=} p is the position(p)^{th} processor after lastP in the round-robin order.
  Choose i \in 1 ... N : p = (lastP + i) \% N
canGoNext(p) \stackrel{\Delta}{=} True if processor p can be the next to enqueue an operation on memQ.
  \forall q \in Proc : (position(q) < position(p)) \Rightarrow \neg \text{ENABLED} (RdMiss(q) \lor DoWr(q))
RTRdMiss(p) \stackrel{\Delta}{=} \land canGoNext(p) Actions RTRdMiss(p) and RTDoWr(p) are the same as RdMiss(p)
                      \land RdMiss(p)
                                            and DoWr(p) except that they are not enabled unless p is the next
                                            processor in the round-robin order ready to enqueue an operation
                      \wedge lastP' = p
                                            on memQ, and they set lastP to p.
RTDoWr(p) \stackrel{\triangle}{=} \wedge canGoNext(p)
                     \wedge DoWr(p)
                     \wedge lastP' = p
RTNext \stackrel{\triangle}{=} \lor \exists p \in Proc : RTRdMiss(p) \lor RTDoWr(p)
                                                                               The next-state action RTNext
                                                                               is the same as Next except with
               \lor \land \lor \exists p \in Proc : \lor Req(p) \lor Rsp(p) \lor DoRd(p)
                                                                               RTRdMiss(p) and RTDoWr(p)
                                       \vee \exists a \in Adr : Evict(p, a)
                                                                               replaced by RdMiss(p) and
                     \lor MemQWr \lor MemQRd
                                                                               DoWr(p), and with other
                  \land UNCHANGED lastP
                                                                               actions modified to leave lastP
                                                                               unchanged.
```

Figure 9.4a: A real-time version of the write-through cache (beginning).

 $vars \stackrel{\triangle}{=} \langle memInt, wmem, buf, ctl, cache, memQ, lastP \rangle$ 

```
RTSpec \triangleq
                                                                            We put an upper-bound de-
                                                                            lay of Delta on MemQWr and
  \land RTInit \land \Box [RTNext]_{vars}
                                                                            MemQRd actions (which dequeue
  \land RTBound(MemQWr \lor MemQRd, vars, 0, Delta)
                                                                            operations from memQ), and an
  \land \forall p \in Proc : \land RTBound(RTDoWr(p) \lor DoRd(p) \lor Rsp(p),
                                                                            upper-bound delay of Epsilon on
                                                                            other actions.
                                     vars, 0, Epsilon)
                    \land RTBound(RTRdMiss(p), vars, 0, Epsilon)
  \land RTnow(vars)
       \stackrel{\Delta}{=} Instance RTMemory
RTM
THEOREM RTSpec \Rightarrow RTM!RTSpec
```

Figure 9.4b: A real-time version of the write-through cache (end).

in which  $\epsilon$  seconds never pass. We rule out such Zeno behaviors by conjoining to our specification the formula RTnow(hr)—more precisely by conjoining its liveness conjunct

```
\forall r \in Real : WF_{now}(Next \land (now' > r))
```

which implies that time advances without bound. Let's call this formula NZ (for Non-Zeno).

Zeno behaviors pose no problem; they are trivially forbidden by conjoining NZ. A problem does exist if a specification allows only Zeno behaviors. For example, suppose we conjoined to the untimed hour-clock's specification the condition  $RTBound(HCnxt, hr, \delta, \epsilon)$  for some  $\delta$  and  $\epsilon$  with  $\delta > \epsilon$ . This would assert that the clock must wait at least  $\delta$  seconds before ticking, but must tick within a shorter length of time. In other words, the clock could never tick. Only a Zeno behavior, in which  $\epsilon$  seconds never elapsed, can satisfy this specification. Conjoining NZ to this specification yields a formula that allows no behaviors—that is, a formula equivalent to FALSE.

This example is an extreme case of what is called a Zeno specification. A Zeno specification is one for which there exists a finite behavior  $\sigma$  that satisfies the safety part but cannot be extended to an infinite behavior that satisfies both the safety part and NZ.<sup>4</sup> In other words, the only complete behaviors satisfying the safety part that extend  $\sigma$  are Zeno behaviors. A specification that is not Zeno is, naturally enough, said to be non-Zeno. By the definition of machine closure (in Section 8.9.2 on page 111), a specification is non-Zeno iff it is machine closed. More precisely, it is non-Zeno iff the pair of properties consisting of the safety part of the specification (the conjunction of the untimed specification, the real-time bound conditions, and the safety part of the RTnow formula) and NZ is machine closed.

<sup>&</sup>lt;sup>4</sup>Recall that, on page 112, a finite behavior  $\sigma$  was defined to satisfy a safety property P iff adding infinitely many stuttering steps to the end of  $\sigma$  produces a behavior that satisfies P.

A Zeno specification is one in which the requirement that time increases without bound rules out some finite behaviors that would otherwise be allowed. Such a specification is likely to be incorrect because the real-time bound conditions are probably constraining the system in unintended ways. In this respect, Zeno specifications are much like other non-machine-closed specifications.

Section 8.9.2 mentions that the conjunction of fairness conditions on subactions of the next-state relation produces a machine closed specification. There is an analogous result for RTBound conditions and non-Zeno specifications. A specification is non-Zeno if it is the conjunction of (i) a formula of the form  $Init \land \Box[Next]_{vars}$ , (ii) the formula RTnow(vars), and (iii) a finite number of formulas of the form  $RTBound(A_i, vars, \delta_i, \epsilon_i)$ , where for each i

- $0 \le \delta_i \le \epsilon_i \le Infinity$
- $A_i$  is a subaction of the next-state action Next.
- No step is both an  $A_i$  and an  $A_j$  step, for any  $A_j$  with  $j \neq i$ .

The definition of a subaction appears on page 111.

In particular, this implies that the specification RTSpec of the real-time write-through cache in module RTWriteThroughCache is non-Zeno.

This result does not apply to the specification of the real-time memory in module RTMemory (Figure 9.3 on page 126) because the action Respond(p) is not a subaction of the next-state action INext of formula ISpec. The specification is nonetheless non-Zeno, because any finite behavior  $\sigma$  that satisfies the specification can be extended to one in which time advances without bound. For example, we can first extend  $\sigma$  to respond to all pending requests immediately (in 0 time), and then extend it to an infinite behavior by adding steps that just increase now.

increase *now*.

It's easy to construct an example in which conjoining an *RTBound* formula for an action that is not a subaction of the next-state action produces a Zeno

$$(9.2) \quad HC \land RTBound(hr' = hr - 1, hr, 0, 3600) \land RTnow(hr)$$

specification. For example, consider the formula

where HC is the specification of the hour clock. The next-state action HCnxt of HC asserts that hr is either incremented by 1 or changes from 12 to 1. The RTBound formula asserts that now cannot advance for 3600 or more seconds without an hr' = hr - 1 step occurring. Since HC asserts that every step that changes hr is an HCnxt step, the safety part of (9.2) is satisfied only by behaviors in which now increases by less than 3600 seconds. Since the complete specification (9.2) contains the conjunct NZ, which asserts that now increases without bound, it is equivalent to FALSE, and is thus a Zeno specification.

When a specification describes how a system is implemented, the real-time constraints are likely to be expressed as *RTBound* formulas for subactions of the next-state action. These are the kinds of formulas that correspond fairly directly to an implementation. For example, module *RTWriteThroughCache* 

 $\begin{array}{c} INext \text{ is defined} \\ \text{on page 53} \end{array}$ 

describes an algorithm for implementing a memory, and it has real-time bounds on subactions of the next-state action. On the other hand, more abstract, higher-level specifications—ones describing what a system is supposed to do rather than how to do it—are less likely to have real-time constraints expressed in this way. Thus, the high-level specification of the real-time memory in module RTMemory contains an RTBound formula for an action that is not a subaction of the next-state action.

### 9.5 Hybrid System Specifications

A system described by a  $TLA^+$  specification is a physical entity. The specification's variables represent some part of the physical state—the display of a clock, or the distribution of charge in a piece of silicon that implements a memory cell. In a real-time specification, the variable now is different from the others because we are not abstracting away the continuous nature of time. The specification allows now to assume any of a continuum of values. The discrete states in a behavior mean that we are observing the state of the system, and hence the value of now, at a sequence of discrete instants.

There may be physical quantities other than time whose continuous nature we want to represent in a specification. For an air traffic control system, we might want to represent the positions and velocities of the aircraft. For a system controlling a nuclear reactor, we might want to represent the physical parameters of the reactor itself. A specification that represents such continuously varying quantities is called a *hybrid system specification*.

As an example, consider a system that, among other things, controls a switch that influences the one-dimensional motion of some object. Suppose the object's position p obeys one of the following laws, depending on whether the switch is off or on:

(9.3) 
$$d^2p/dt^2 + c * dp/dt + f[t] = 0$$
  
 $d^2p/dt^2 + c * dp/dt + f[t] + k * p = 0$ 

where c and k are constants, f is some function, and t represents time. At any instant, the future position of the object is determined by the object's current position and velocity. So, the state of the object is described by two variables—namely, its position p and its velocity w. These variables are related by w = dp/dt.

We describe this system with a TLA<sup>+</sup> specification in which the variables p and w are changed only by steps that change now—that is, steps representing the passage of time. We specify the changes to the discrete system state and any real-time constraints as before. However, we replace RTnow(v) with a formula having the following next-state action, where Integrate and D are explained

below, and v is the tuple of all discrete variables:

The second conjunct asserts that p' and w' equal the expressions obtained by solving the appropriate differential equation for the object's position and velocity at time now', assuming that their values at time now are p and w. The differential equation is specified by D, while Integrate is a general operator for solving (integrating) an arbitrary differential equation.

To specify the differential equation satisfied by the object, let's suppose that switchOn is a Boolean-valued state variable that describes the position of the switch. We can then rewrite the pair of equations (9.3) as

$$d^2p/dt^2 + c * dp/dt + f[t] + (\text{if } switchOn \text{ Then } k * p \text{ else } 0) = 0$$

We then define the function D so this equation can be written as

$$D[t, p, dp/dt, d^2p/dt^2] = 0$$

Using the TLA<sup>+</sup> notation for defining functions of multiple arguments, which is explained in Section 16.1.7 on page 301, the definition is

$$D[t, p0, p1, p2 \in Real] \triangleq p2 + c * p1 + f[t] + (\text{IF } switchOn \text{ Then } k * p0 \text{ else } 0)$$

We obtain the desired specification if the operator *Integrate* is defined so that  $Integrate(D, t_0, t_1, \langle x_0, \dots, x_{n-1} \rangle)$  is the value at time  $t_1$  of the n-tuple

$$\langle x, dx/dt, \ldots, d^{n-1}/dt^{n-1} \rangle$$

where x is a solution to the differential equation

$$D[t, x, dx/dt, \dots, d^n x/ct^n] = 0$$

whose  $0^{\text{th}}$  through  $(n-1)^{\text{st}}$  derivatives at time  $t_0$  are  $x_0, \ldots, x_{n-1}$ . The definition of *Integrate* appears in the *DifferentialEquations* module of Section 11.1.3 (page 174).

In general, a hybrid-system specification is similar to a real-time specification, except that the formula RTnow(v) is replaced by one that describes the changes to all variables that represent continuously changing physical quantities. The Integrate operator will allow you to specify those changes for many hybrid systems. Some systems will require different operators. For example, describing the evolution of some physical quantities might require an operator for describing the solution to a partial differential equation. However, if you can describe the evolution mathematically, then it can be specified in  $TLA^+$ .

Hybrid system specifications still seem to be of only academic interest, so I won't say any more about them. If you do have occasion to write one, this brief discussion should indicate how you can do it.

### 9.6 Remarks on Real Time

Real-time constraints are used most often to place an upper bound on how long it can take the system to do something. In this capacity, they can be considered a strong form of liveness, specifying not just that something must eventually happen, but when it must happen. In very simple specifications, such as the hour clock and the write-through cache, real-time constraints usually replace liveness conditions. More complicated specifications can assert both real-time constraints and liveness properties.

The real-time specifications I have seen have not required very complicated timing constraints. They have been specifications either of fairly simple algorithms in which timing constraints are crucial to correctness, or of more complicated systems in which real time appears only through the use of simple timeouts to ensure liveness. I suspect that people don't build systems with complicated real-time constraints because it's too hard to get them right.

I've described how to write a real-time specification by conjoining RTnow and RTBound formulas to an untimed specification. One can prove that all real-time specifications can be written in this form. In fact, it suffices to use RTBound formulas only for subactions of the next-state action. However, this result is of theoretical interest only because the resulting specification can be incredibly complicated. The operators RTnow and RTBound solve all the real-time specification problems that I have encountered; but I haven't encountered enough to say with confidence that they're all you will ever need. Still, I am quite confident that, whatever real-time properties you have to specify, it will not be hard to express them in  $TLA^+$ .

# Chapter 10

# **Composing Specifications**

Systems are usually described in terms of their components. In the specifications we've written so far, the components have been represented as separate disjuncts of the next-state action. For example, the FIFO system pictured on page 35 is specified in module *InnerFIFO* on page 38 by representing the three components with the following disjuncts of the next-state action:

Sender:  $\exists msg \in Message : SSend(msg)$ 

Buffer:  $BufRcv \lor BufSend$ 

Receiver: RRcv

In this chapter, we learn how to specify the components separately and compose their specifications to form a single system specification. Most of the time, there's no point doing this. The two ways of writing the specification differ by only a few lines—a trivial difference in a specification of hundreds or thousands of lines. Still, you may encounter a situation in which it's better to specify a system as a composition.

First, we must understand what it means to compose specifications. We usually say that a TLA formula specifies the correct behavior of a system. However, as explained in Section 2.3 (page 18), a behavior actually represents a possible history of the entire universe, not just of the system. So, it would be more accurate to say that a TLA formula specifies a universe in which the system behaves correctly. Building a system that implements a specification F means constructing the universe so it satisfies F. (Fortunately, correctness of the system depends on the behavior of only a tiny part of the universe, and that's the only part we must build.) Composing two systems whose specifications are F and G means making the universe satisfy both F and G, which is the same as making it satisfy  $F \wedge G$ . Thus, the specification of the composition of two systems is the conjunction of their specifications.

Writing a specification as the composition of its components therefore means writing the specification as a conjunction, each conjunct of which can be viewed as the specification of a component. While the basic idea is simple, the details are not always obvious. To simplify the exposition, I begin by considering only safety properties, ignoring liveness and largely ignoring hiding. Liveness and hiding are discussed in Section 10.6.

# 10.1 Composing Two Specifications

Let's return once again to the simple hour clock, with no liveness or real-time requirement. In Chapter 2, we specified such a clock whose display is represented by the variable hr. We can write that specification as

$$(hr \in 1 \dots 12) \wedge \Box [HCN(hr)]_{hr}$$

where HCN is defined by

$$HCN(h) \triangleq h' = (h \% 12) + 1$$

Now let's write a specification TwoClocks of a system composed of two separate hour clocks, whose displays are represented by the variables x and y. (The two clocks are not synchronized and are completely independent of one another.) We can just define TwoClocks to be the conjunction of the two clock specifications

$$TwoClocks \triangleq \wedge (x \in 1 ... 12) \wedge \Box [HCN(x)]_x \\ \wedge (y \in 1 ... 12) \wedge \Box [HCN(y)]_y$$

The following calculation shows how we can rewrite TwoClocks in the usual form as a "monolithic" specification with a single next-state action:<sup>1</sup>

$$Two Clocks \\ \equiv \wedge (x \in 1 ... 12) \wedge (y \in 1 ... 12) \\ \wedge \Box [HCN(x)]_x \wedge \Box [HCN(y)]_y \\ \equiv \wedge (x \in 1 ... 12) \wedge (y \in 1 ... 12) \\ \wedge \Box ([HCN(x)]_x \wedge [HCN(y)]_y) \\ \equiv \wedge (x \in 1 ... 12) \wedge (y \in 1 ... 12) \\ \otimes \wedge \Box (\wedge HCN(x) \vee x' = x) \\ \wedge \Box (\wedge HCN(y) \vee y' = y)$$
Because  $\Box (F \wedge G) \equiv (\Box F) \wedge (\Box G).$ 
By definition of  $[...]_x$  and  $[...]_y$ .

<sup>&</sup>lt;sup>1</sup>This calculation is informal because it contains formulas that are not legal TLA—namely, ones of the form  $\Box A$  where A is an action that doesn't have the syntactic form  $[B]_v$ . However, it can be done rigorously.

Thus, TwoClocks is equivalent to  $Init \wedge \Box [TCNxt]_{\langle x, y \rangle}$  where the next-state action TCNxt is

$$TCnxt \triangleq \forall HCN(x) \land HCN(y)$$

$$\forall HCN(x) \land (y' = y)$$

$$\forall HCN(y) \land (x' = x)$$

This next-state action differs from the ones we are used to writing because of the disjunct  $HCN(x) \wedge HCN(y)$ , which represents the simultaneous advance of the two displays. In the specifications we have written so far, different components never act simultaneously.

Up until now, we have been writing what are called *interleaving* specifications. In an interleaving specification, each step represents an operation of only one component. For example, in our FIFO specification, a (nonstuttering) step represents an action of either the sender, the buffer, or the receiver. For want of a better term, we describe as *noninterleaving* a specification that, like *TwoClocks*, does permit simultaneous actions by two components.

Suppose we want to write an interleaving specification of the two-clock system as the conjunction of two component specifications. One way is to replace the next-state actions HCN(x) and HCN(y) of the two components by two actions HCNx and HCNy so that, when we perform the analogous calculation to the one above, we get

$$\begin{pmatrix} \land (x \in 1 \dots 12) \land \Box [HCNx]_x \\ \land (y \in 1 \dots 12) \land \Box [HCNy]_y \end{pmatrix} \equiv \begin{pmatrix} \land (x \in 1 \dots 12) \land (y \in 1 \dots 12) \\ \land \Box [\lor HCNx \land (y' = y) \\ \lor HCNy \land (x' = x)]_{\langle x, y \rangle} \end{pmatrix}$$

From the calculation above, we see that this equivalence holds if the following three conditions are satisfied: (i) HCNx implies HCN(x), (ii) HCNy implies HCN(y), and (iii)  $HCNx \wedge HCNy$  implies x' = x or y' = y. (Condition (iii) implies that the disjunct  $HCNx \wedge HCNy$  of the next-state action is subsumed by one of the disjuncts  $HCNx \wedge (y' = y)$  and  $HCNy \wedge (x' = x)$ .) The common way

of satisfying these conditions is to let the next-state action of each clock assert that the other clock's display is unchanged. We do this by defining

$$HCNx \stackrel{\triangle}{=} HCN(x) \wedge (y'=y)$$
  $HCNy \stackrel{\triangle}{=} HCN(y) \wedge (x'=x)$ 

Another way to write an interleaving specification is simply to disallow simultaneous changes to both clock displays. We can do this by taking as our specification the formula

$$TwoClocks \wedge \Box[(x'=x) \vee (y'=y)]_{\langle x, y \rangle}$$

The second conjunct asserts that any step must leave x or y (or both) unchanged. Everything we have done for the two-clock system generalizes to any system comprising two components. The same calculation as above shows that if

$$(v_1'=v_1) \wedge (v_2'=v_2) \equiv (v'=v)$$
 This asserts that  $v$  is unchanged iff both  $v_1$  and  $v_2$  are.

then

$$(10.1) \begin{pmatrix} \wedge I_1 \wedge \square[N_1]_{v_1} \\ \wedge I_2 \wedge \square[N_2]_{v_2} \end{pmatrix} \equiv \begin{pmatrix} \wedge I_1 \wedge I_2 \\ \wedge \square[\vee N_1 \wedge N_2 \\ \vee N_1 \wedge (v_2' = v_2) \\ \vee N_2 \wedge (v_1' = v_1)]_v \end{pmatrix}$$

for any state predicates  $I_1$  and  $I_2$  and any actions  $N_1$  and  $N_2$ . The left-hand side of this equivalence represents the composition of two component specifications if  $v_k$  is a tuple containing the variables that describe the  $k^{\text{th}}$  component, for k = 1, 2, and v is the tuple of all the variables.

The equivalent formulas in (10.1) represent an interleaving specification if the first disjunct in the next-state action of the right-hand side is redundant, so it can be removed. This is the case if  $N_1 \wedge N_2$  implies that  $v_1$  or  $v_2$  is unchanged. The usual way to ensure that this condition is satisfied is by defining each  $N_k$  so it implies that the other component's tuple is left unchanged. Another way to obtain an interleaving specification is by conjoining the formula  $\Box[(v_1'=v_1) \vee (v_2'=v_2)]_v$ .

### 10.2 Composing Many Specifications

We can generalize (10.1) to the composition of any set C of components. Because universal quantification generalizes conjunction, the following rule is a generalization of (10.1):

Composition Rule For any set C, if

$$(\forall k \in C : v_k' = v_k) \equiv (v' = v)$$
 This asserts that  $v$  is unchanged iff all the  $v_k$  are.

then

$$\begin{split} (\forall \, k \in C \, : \, I_k \, \wedge \, \Box[N_k]_{v_k}) & \equiv \\ & \wedge \, \forall \, k \in C \, : \, I_k \\ & \wedge \, \Box \, \begin{bmatrix} \vee \, \exists \, k \in C \, : \, N_k \, \wedge \, (\forall \, i \in C \setminus \{k\} \, : \, v_i{}' = v_i) \\ & \vee \, \exists \, i, j \in C \, : \, (i \neq j) \, \wedge \, N_i \, \wedge \, N_j \, \wedge \, F_{ij} \end{bmatrix}_{v} \end{split}$$

for some actions  $F_{ij}$ .

The second disjunct of the next-state action is redundant, and we have an interleaving specification, if each  $N_i$  implies that  $v_j$  is unchanged, for all  $j \neq i$ . However, for this to hold,  $N_i$  must mention  $v_j$  for components j other than i. You might object to this approach—either on philosophical grounds, because you feel that the specification of one component should not mention the state of another component, or because mentioning other component's variables complicates the component's specification. An alternative approach is simply to assert interleaving. You can do this by conjoining the following formula, which states that no step changes both  $v_i$  and  $v_j$ , for any i and j with  $i \neq j$ :

$$\Box [\exists k \in C : \forall i \in C \setminus \{k\} : v_i' = v_i]_v$$

This conjunct can be viewed as a global condition, not attached to any component's specification.

For the left-hand side of the conclusion of the Composition Rule to represent the composition of separate components, the  $v_k$  need not be composed of separate variables. They could contain different "parts" of the same variable that describe different components. For example, our system might consist of a set Clock of separate, independent clocks, where clock k's display is described by the value of hr[k]. Then  $v_k$  would equal hr[k]. It's easy to specify such an array of clocks as a composition. Using the definition of HCN on page 136 above, we can write the specification as

(10.2) 
$$ClockArray \triangleq \forall k \in Clock : (hr[k] \in 1 ... 12) \land \Box [HCN(hr[k])]_{hr[k]}$$

This is a noninterleaving specification, since it allows simultaneous steps by different clocks.

Suppose we wanted to use the Composition Rule to express ClockArray as a monolithic specification. What would we substitute for v? Our first thought is to substitute hr for v. However, the hypothesis of the rule requires that v must be left unchanged iff hr[k] is left unchanged, for all  $k \in Clock$ . However, as explained in Section 6.5 on page 72, specifying the values of hr[k]' for all  $k \in Clock$  does not specify the value of hr. It doesn't even imply that hr is a function. We must substitute for v the function hrfcn defined by

$$(10.3) \ hrfcn \stackrel{\triangle}{=} [k \in Clock \mapsto hr[k]]$$

The function hrfcn equals hr iff hr is a function with domain Clock. Formula ClockArray does not imply that hr is always a function. It specifies the possible values of hr[k], for all  $k \in Clock$ , but it doesn't specify the value of hr. Even if we changed the initial condition to imply that hr is initially a function with domain Clock, formula ClockArray would not imply that hr is always a function. For example, it would still allow "stuttering" steps that leave each hr[k] unchanged, but change hr in unknown ways.

We might prefer to write a specification in which hr is a function with domain Clock. One way of doing this is to conjoin to the specification the formula  $\Box IsFcnOn(hr, Clock)$ , where IsFcnOn(hr, Clock) asserts that hr is an arbitrary function with domain Clock. The operator IsFcnOn is defined by

$$IsFcnOn(f, S) \stackrel{\triangle}{=} f = [x \in S \mapsto f[x]]$$

We can view the formula  $\Box IsFcnOn(hr, Clock)$  as a global constraint on hr, while the value of hr[k] for each component k is described by that component's specification.

Now, suppose we want to write an interleaving specification of the array of clocks as the composition of specifications of the individual clocks. In general, the conjunction in the Composition Rule is an interleaving specification if each  $N_k$  implies that  $v_i$  is unchanged, for all  $i \neq k$ . So, we want the next-state action  $N_k$  of clock k to imply that hr[i] is unchanged for every clock i other than k. The most obvious way to do this is to define  $N_k$  to equal

We can express this formula more compactly using the EXCEPT construct. This construct applies only to functions, so we must choose whether or not to require hr to be a function. If hr is a function, then we can let  $N_k$  equal

The EXCEPT construct is explained in Section 5.2 on page 48.

(10.4) 
$$hr' = [hr \text{ EXCEPT } ! [k] = (hr[k] \% 12) + 1]$$

As noted above, we can ensure that hr is a function by conjoining the formula  $\Box IsFcnOn(hr, Clock)$  to the specification. Another way is to define the state function hrfcn by (10.3) on the preceding page and let N(k) equal

$$hrfcn' = [hrfcn \ EXCEPT \ ![k] = (hr[k] \% 12) + 1]$$

A specification is just a mathematical formula; as we've seen before, there are often many equivalent ways of writing a formula. Which one you choose is usually a matter of taste.

### 10.3 The FIFO

Let's now specify the FIFO, described in Chapter 4, as the composition of its three components—the Sender, the Buffer, and the Receiver. We start with the

10.3. THE FIFO 141

internal specification, in which the variable q occurs—that is, q is not hidden. First, we decide what part of the state describes each component. The variables in and out are channels. Recall that the Channel module (page 30) specifies a channel chan to be a record with val, rdy, and ack components. The Send action, which sends a value, modifies the val and val components; the Rcv action, which receives a value, modifies the ack component. So, the components' states are described by the following state functions:

Sender:  $\langle in.val, in.rdy \rangle$ 

Buffer:  $\langle in.ack, q, out.val, out.rdy \rangle$ 

Receiver: out.ack

Unfortunately, we can't reuse the definitions from the InnerFIFO module on page 38 for the following reason. The variable q, which is hidden in the final specification, is part of the Buffer component's internal state. Therefore, it should not appear in the specifications of the Sender or Receiver component. The Sender and Receiver actions defined in the InnerFIFO module all mention q, so we can't use them. We therefore won't bother reusing that module. However, instead of starting completely from scratch, we can make use of the Send and Rcv actions from the Channel module on page 30 to describe the changes to in and out.

Let's write a noninterleaving specification. The next-state actions of the components are then the same as the corresponding disjuncts of the *Next* action in module *InnerFIFO*, except that they do not mention the parts of the states belonging to the other components. These contain *Send* and *Rcv* actions, instantiated from the *Channel* module, which use the EXCEPT construct. As noted above, we can apply EXCEPT only to functions—and to records, which are functions. We therefore add to our specification the conjunct

Section 5.2 on page 48 explains why records are functions.

$$\Box(IsChannel(in) \land IsChannel(out))$$

where IsChannel(c) asserts that c is a channel—that is a record with val, ack, and rdy fields. Since a record with val, ack, and rdy fields is a function whose domain is {"val", "ack", "rdy"}, we can define IsChannel(c) to equal  $IsFcnOn(c, \{\text{"val"}, \text{"ack"}, \text{"rdy"}\})$ . However, it's just as easy to define formula IsChannel(c) directly by

$$IsChannel(c) \triangleq c = [ack \mapsto c.ack, val \mapsto c.val, rdy \mapsto c.rdy]$$

In writing this specification, we face the same problem as in our original FIFO specification of introducing the variable q and then hiding it. In Chapter 4, we solved this problem by introducing q in a separate InnerFIFO module, which is instantiated by the FIFO module that defines the final specification. We do essentially the same thing here, except that we introduce q in a submodule

instead of in a completely separate module. All the symbols declared and defined at the point where the submodule appears can be used within it. The submodule itself can be instantiated in the containing module anywhere after it appears. (Submodules are used in the *RealTimeHourClock* and *RTMemory* specifications on pages 121 and 126 of Chapter 9.)

There is one small problem to be solved before we can write a composite specification of the FIFO—how to specify the initial predicates. It makes sense for the initial predicate of each component's specification to specify the initial values of its part of the state. However the initial condition includes the requirements in.ack = in.rdy and out.ack = out.rdy, each of which relates the initial states of two different components. (These requirements are stated in module InnerFIFO by the conjuncts InChan!Init and OutChan!Init of the initial predicate Init.) There are three ways of expressing a requirement that relates the initial states of multiple components:

- Assert it in the initial conditions of all the components. Although symmetric, this seems needlessly redundant.
- Arbitrarily assign the requirement to one of the components. This intuitively suggests that we are assigning to that component the responsibility of ensuring that the requirement is met.
- Assert the requirement as a conjunct separate from either of the component specifications. This intuitively suggests that it is an assumption about how the components are put together, rather than a requirement of either component.

When we write an open-system specification, as described in Section 10.7 below, the intuitive suggestions of the last two approaches can be turned into formal requirements. I've taken the last approach and added

$$(in.ack = in.rdy) \land (out.ack = out.rdy)$$

as a separate condition. The complete specification is in module *CompositeFIFO* of Figure 10.1 on the next page. Formula *Spec* of this module is a noninterleaving specification; for example, it allows a single step that is both an *InChan!Send* step (the sender sends a value) and an *OutChan!Rev* step (the receiver acknowledges a value). Hence, it is not equivalent to the interleaving specification *Spec* of the *FIFO* module on page 41, which does not allow such a step.

### 10.4 Composition with Shared State

Thus far, we have been considering disjoint-state compositions—ones in which the components are represented by disjoint parts of the state, and a compo-

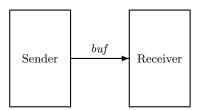
```
- MODULE CompositeFIFO
EXTENDS Naturals, Sequences
CONSTANT Message
Variables in, out
              \triangleq INSTANCE Channel WITH Data \leftarrow Message, chan \leftarrow in
OutChan \stackrel{\triangle}{=} INSTANCE Channel WITH Data \leftarrow Message, chan \leftarrow out
SenderInit \stackrel{\triangle}{=} (in.rdy \in \{0, 1\}) \land (in.val \in Message)
                                                                                                                 The Sender's
Sender \triangleq SenderInit \land \Box [\exists msg \in Message : InChan!Send(msg)]_{(in.val, in.rdy)}
                                                                                                                 specification.
                                           ——— Module InnerBuf -
   VARIABLE q
                                                                                          The Buffer's internal
   BufferInit \stackrel{\triangle}{=} \wedge in.ack \in \{0, 1\}
                                                                                          specification, with q
                       \wedge q = \langle \rangle
                                                                                          visible.
                       \land (out.rdy \in \{0, 1\}) \land (out.val \in Message)
   BufRcv \stackrel{\triangle}{=} \wedge InChan!Rcv
                     \land q' = Append(q, in.val)
                     \land UNCHANGED \langle out.val, out.rdy \rangle
   BufSend \stackrel{\Delta}{=} \land q \neq \langle \rangle
                     \land OutChan!Send(Head(q))
                     \wedge q' = Tail(q)
                     \land UNCHANGED in.ack
   InnerBuffer \triangleq BufferInit \wedge \Box [BufRcv \vee BufSend]_{(in.ack, q, out.val, out.rdy)}
Buf(q) \stackrel{\triangle}{=} INSTANCE InnerBuf
                                                        The Buffer's external specification
                                                         with q hidden.
Buffer \stackrel{\triangle}{=} \exists q : Buf(q)!InnerBuffer
ReceiverInit \triangleq out.ack \in \{0, 1\}
                                                                           The Receiver's
                                                                           specification.
Receiver \stackrel{\triangle}{=} ReceiverInit \wedge \Box [OutChan!Rcv]_{out.ack}
IsChannel(c) \stackrel{\triangle}{=} c = [ack \mapsto c.ack, val \mapsto c.val, rdy \mapsto c.rdy]
Spec \triangleq \land \Box(IsChannel(in) \land IsChannel(out))
                                                                         Asserts that in and out are always records.
             \land (in.ack = in.rdy) \land (out.ack = out.rdy)
                                                                        Relates different components' initial states.
             \land Sender \land Buffer \land Receiver
                                                                         Conjoins the three specifications.
```

**Figure 10.1:** A noninterleaving composite specification of the FIFO.

nent's next-state action describes changes only to its part of the state.<sup>2</sup> We now consider the case when this may not be possible.

#### 10.4.1 Explicit State Changes

We first examine the situation in which some part of the state cannot be partitioned among the different components, but the state change that each component performs is completely described by the specification. As an example, let's again consider a Sender and a Receiver that communicate with a FIFO buffer. In the system we studied in Chapter 4, sending or receiving a value required two steps. For example, the Sender executes a Send step to send a value, and it must then wait until the buffer executes a Rcv step before it can send another value. We simplify the system by replacing the Buffer component with a variable buf whose value is the sequence of values sent by the Sender but not yet received by the Receiver. This replaces the three-component system pictured on page 35 with this two-component one:



The Sender sends a value by appending it to the end of buf; the Receiver receives a value by removing it from the head of buf.

In general, the Sender performs some computation to produce the values that it sends, and the Receiver does some computation on the values that it receives. The system state consists of buf and two tuples s and r of variables that describe the Sender and Receiver states. In a monolithic specification, the system's next-state action is a disjunction  $Sndr \vee Rcvr$ , where Sndr and Rcvr describe steps taken by the Sender and Receiver, respectively. These actions are defined by

```
Sndr \triangleq & Rcvr \triangleq \\ \lor \land buf' = Append(buf, \ldots) & \lor \land buf \neq \langle \rangle \\ \land SComm & \land buf' = Tail(buf) \\ \land UNCHANGED r & \land RComm \\ \lor \land SCompute & \land UNCHANGED s \\ \land UNCHANGED \langle buf, r \rangle & \lor \land RCompute \\ \land UNCHANGED \langle buf, s \rangle
```

<sup>&</sup>lt;sup>2</sup>In an interleaving composition, a component specification may assert that the state of other components is *not* changed.

for some actions SComm, SCompute, RComm, and RCompute. For simplicity, we assume that neither Sndr nor Rcvr allows stuttering actions, so SCompute changes s and RCompute changes r. We now write the specification as the composition of separate specifications of the Sender and Receiver.

Splitting the initial predicate is straightforward. The initial conditions on s belong to the Sender's initial predicate; those on r belong to the Receiver's initial predicate; and the initial condition  $buf = \langle \, \rangle$  can be assigned arbitrarily to either of them.

Now let's consider the next-state actions NS and NR of the Sender and Receiver components. The trick is to define them by

$$NS \triangleq Sndr \lor (\sigma \land (s'=s))$$
  $NR \triangleq Rcvr \lor (\rho \land (r'=r))$ 

where  $\sigma$  and  $\rho$  are actions containing only the variable buf. Think of  $\sigma$  as describing possible changes to buf that are not caused by the Sender, and  $\rho$  as describing possible changes to buf that are not caused by the Receiver. Thus, NS permits any step that is either a Sndr step or one that leaves s unchanged and is a change to buf that can't be "blamed" on the Sender.

Suppose  $\sigma$  and  $\rho$  satisfy the following three conditions:

- $\forall d : (buf' = Append(buf, d)) \Rightarrow \rho$ A step that appends a value to buf is not caused by the Receiver.
- $(buf \neq \langle \rangle) \land (buf' = Tail(buf)) \Rightarrow \sigma$ A step that removes a value from the head of *buf* is not caused by the Sender.
- $(\sigma \wedge \rho) \Rightarrow (buf' = buf)$ A step that is caused by neither the Sender nor the Receiver cannot change buf.

Using obvious relations such as<sup>3</sup>

$$(buf' = buf) \land (buf \neq \langle \rangle) \land (buf' = Tail(buf)) \equiv FALSE$$

a computation like the one by which we derived (10.1) shows

$$\Box[NS]_{\langle buf,s\rangle} \land \Box[NR]_{\langle buf,r\rangle} \equiv \Box[Sndr \lor Rcvr]_{\langle buf,s,r\rangle}$$

Thus, NS and NR are suitable next-state actions for the components, if we choose  $\sigma$  and  $\rho$  to satisfy the three conditions above. There is considerable freedom in that choice. The strongest possible choices of  $\sigma$  and  $\rho$  are ones that describe exactly the changes permitted by the other component:

$$\sigma \triangleq (buf \neq \langle \rangle) \land (buf' = Tail(buf))$$
$$\rho \triangleq \exists d : buf' = Append(buf, d)$$

 $<sup>^{3}</sup>$ These relations are true only if buf is a sequence. A rigorous calculation requires the use of an invariant to assert that buf actually is a sequence.

We can weaken these definitions any way we want, so long as we maintain the condition that  $\sigma \wedge \rho$  implies that buf is unchanged. For example, we can define  $\sigma$  as above and let  $\rho$  equal  $\neg \sigma$ . The choice is a matter of taste.

I've been describing an interleaving specification of the Sender/Receiver system. Now let's consider a noninterleaving specification—one that allows steps in which both the Sender and the Receiver are computing. In other words, we want the specification to allow  $SCompute \wedge RCompute$  steps that leave buf unchanged. Let SSndr be the action that is the same as Sndr except it doesn't mention r, and let RRcvr be defined analogously. We then have

$$Sndr \equiv SSndr \wedge (r' = r)$$
  $Rcvr \equiv RRcvr \wedge (s' = s)$ 

A monolithic noninterleaving specification has the next-state action

$$Sndr \vee Rcvr \vee (SSndr \wedge RRcvr \wedge (buf' = buf))$$

It is the conjunction of component specifications having the next-state actions NS and NR defined by

$$NS \stackrel{\Delta}{=} SSndr \lor (\sigma \land (s'=s))$$
  $NR \stackrel{\Delta}{=} RRcvr \lor (\rho \land (r'=r))$ 

where  $\sigma$  and  $\rho$  are as above.

This two-process situation generalizes to the composition of any set C of components that share a variable or tuple of variables w. The interleaving case generalizes to the following rule, in which  $N_k$  is the next-state action of component k, the action  $\mu_k$  describes all changes to w that are attributed to some component other than k, the tuple  $v_k$  describes the private state of k, and v is the tuple formed by all the  $v_k$ :

#### Shared-State Composition Rule The four conditions

- 1.  $(\forall k \in C : v_k' = v_k) \equiv (v' = v)$  v is unchanged iff the private state  $v_k$  of every component is unchanged.
- 2.  $\forall i, k \in C : N_k \land (i \neq k) \Rightarrow (v_i' = v_i)$ The next-state action of any component k leaves the private state  $v_i$  of all other components i unchanged.
- 3.  $\forall i, k \in C : N_k \land (w' \neq w) \land (i \neq k) \Rightarrow \mu_i$ A step of any component k that changes w is a  $\mu_i$  step, for any other component i.
- 4.  $(\forall k \in C : \mu_k) \equiv (w' = w)$ A step is caused by no component iff it does not change w.

imply

$$(\forall k \in C : I_k \land \Box [N_k \lor (\mu_k \land (v_k' = v_k))]_{\langle w, v_k \rangle})$$
  
$$\equiv (\forall k \in C : I_k) \land \Box [\exists k \in C : N_k]_{\langle w, v \rangle}$$

Assumption 2 asserts that we have an interleaving specification. If we drop that assumption, then the right-hand side of the conclusion may not be a sensible specification, since a disjunct  $N_k$  may allow steps in which a variable of some other component assumes arbitrary values. However, if each  $N_k$  correctly determines the new values of component k's private state  $v_k$ , then the left-hand side will be a reasonable specification, though possibly a noninterleaving one (and not necessarily equivalent to the right-hand side).

#### 10.4.2 Composition with Joint Actions

Consider the linearizable memory of Chapter 5. As shown in the picture on page 45, it is a system consisting of a collection of processors, a memory, and an interface represented by the variable *memInt*. We now take it to be a two-component system, where the set of processors forms one component, called the *environment*, and the memory is the other component. Let's neglect hiding for now and consider only the internal specification, with all variables visible. We want to write the specification in the form

$$(10.5)$$
  $(IE \wedge \Box [NE]_{vE}) \wedge (IM \wedge \Box [NM]_{vM})$ 

where E refers to the environment component (the processors) and M to the memory component. The tuple vE of variables includes memInt and the variables of the environment component; the tuple vM includes memInt and the variables of the memory component. We must choose the formulas IE, NE, etc. so that (10.5), with internal variables hidden, is equivalent to the memory specification Spec of module Memory on page 53.

In the memory specification, communication between the environment and the memory is described by an action of the form

```
Send(p, d, memInt, memInt') or Reply(p, d, memInt, memInt')
```

where Send and Reply are unspecified operators declared in the MemoryInterface module (page 48). The specification says nothing about the actual value of memInt. So, not only do we not know how to split memInt into two parts that are each changed by only one of the components, we don't even know exactly how memInt changes.

The trick to writing the specification as a composition is to put the *Send* and *Reply* actions in the next-state actions of both components. We represent the sending of a value over *memInt* as a *joint action* performed by both the memory and the environment. The next-state actions have the following form:

```
NM \triangleq \exists p \in Proc : MRqst(p) \lor MRsp(p) \lor MInternal(p)

NE \triangleq \exists p \in Proc : ERqst(p) \lor ERsp(p)
```

where an  $MRqst(p) \land ERqst(p)$  step represents the sending of a request by processor p (part of the environment) to the memory, an  $MRsp(p) \land ERsp(p)$  step represents the sending of a reply by the memory to processor p, and an MInternal(p) step is an internal step of the memory component that performs the request. (There are no internal steps of the environment.)

The sending of a reply is controlled by the memory, which chooses what value is sent and when it is sent. The enabling condition and the value sent are therefore specified by the MRsp(p) action. Let's take the internal variables of the memory component to be the same variables mem, ctl, and buf as in the internal monolithic memory specification of module InternalMemory on pages 52 and 53. We can then let MRsp(p) be the same as the action Rsp(p) defined in that module. The ERsp(p) action should always be enabled, and it should allow any legal response to be sent. A legal response is an element of Val or the special value NoVal, so we can define ERsp(p) to equal<sup>4</sup>

```
\land \exists rsp \in Val \cup \{NoVal\} : Reply(p, rsp, memInt, memInt') \land \dots
```

where the "..." describes the new values of the environment's internal variables. The sending of a request is controlled by the environment, which chooses what value is sent and when it is sent. Hence, the enabling condition should be part of the ERqst(p) action. In the monolithic specification of the Internal-Memory module, that enabling condition was ctl[p] = "rdy". However, if ctl is an internal variable of the memory, it can't also appear in the environment specification. We therefore have to add a new variable whose value indicates whether a processor is allowed to send a new request. Let's use a Boolean variable rdy, where rdy[p] is true iff processor p can send a request. The value of rdy[p] is set false when p sends a request and is set true again when the corresponding response to p is sent. We can therefore define ERqst(p), and

```
ERqst(p) \triangleq \land rdy[p]
\land \exists req \in MReq : Send(p, req, memInt, memInt')
\land rdy' = [rdy \text{ EXCEPT }![p] = \text{FALSE}]
ERsp(p) \triangleq \land \exists rsp \in Val \cup \{NoVal\} :
Reply(p, rsp, memInt, memInt')
\land rdy' = [rdy \text{ EXCEPT }![p] = \text{TRUE}]
```

complete the definition of ERsp(p), as follows:

The memory's MRqst(p) action is the same as the Req(p) action of the Internal-Memory module, except without the enabling condition ctl[p] = "rdy".

<sup>&</sup>lt;sup>4</sup>The bound on the  $\exists$  isn't necessary. We can let the processor accept any value, not just a legal one, by taking  $\exists rsp : Reply(p, rsp, memInt, memInt')$  as the first conjunct. However, it's generally better to use bounded quantifiers when possible.

Finally, the memory's internal action MInternal(p) is the same as the Do(p) action of the InternalMemory module.

The rest of the specification is easy. The tuples vE and vM are  $\langle memInt, rdy \rangle$  and  $\langle memInt, mem, ctl, buf \rangle$ , respectively. Defining the initial predicates IE and IM is straightforward, except for the decision of where to put the initial condition  $memInt \in InitMemInt$ . We can put it in either IE or IM, in both, or else in a separate conjunct that belongs to neither component's specification. Let's put it in IM, which then equals the initial predicate IInit from the InternalMemory module. The final environment specification is obtained by hiding rdy in its internal specification; the final memory component specification is obtained by hiding mem, ctl, and buf in its internal specification. The complete specification appears in Figure 10.2 on the next page. I have not bothered to define IM, MRsp(p), or MInternal(p), since they equal IInit, Rsp(p), and Do(p) from the InternalMemory module, respectively.

What we've just done for the environment-memory system generalizes naturally to joint-action specifications of any two-component system in which part of the state cannot be considered to belong to either component. It also generalizes to systems in which any number of components share some part of the state. For example, suppose we want to write a composite specification of the linearizable memory system in which each processor is a separate component. The specification of the memory component would be the same as before. The next-state action of processor p would now be

```
ERqst(p) \lor ERsp(p) \lor OtherProc(p)
```

where ERqst(p) and ERsp(p) are the same as above, and an OtherProc(p) step represents the sending of a request by, or a response to, some processor other than p. Action OtherProc(p) represents p's participation in the joint action by which another processor q communicates with the memory component. It is defined to equal

```
\exists \ q \in Proc \setminus \{p\} : \forall \ \exists \ req \in MReq : Send(q, \ req, \ memInt, \ memInt') \\ \forall \ \exists \ rsp \in Val \cup \{NoVal\} : \\ Reply(q, \ rsp, \ memInt, \ memInt')
```

This example is rather silly because each processor must participate in communication actions that concern only other components. It would be better to change the interface to make memInt an array, with communication between processor p and the memory represented by a change to memInt[p]. A sensible example would require that a joint action represent a true interaction between all the components—for example, a barrier synchronization operation in which the components wait until they are all ready and then perform a synchronization step together.

```
— MODULE JointActionMemory —
EXTENDS MemoryInterface
            ———— Module InnerEnvironmentComponent —
  VARIABLE rdy
  IE \stackrel{\triangle}{=} rdy = [p \in Proc \mapsto TRUE]
  ERqst(p) \stackrel{\Delta}{=} \wedge rdy[p]
                    \land \exists reg \in MReg : Send(p, reg, memInt, memInt')
                    \wedge rdy' = [rdy \text{ EXCEPT } ![p] = \text{FALSE}]
  ERsp(p) \stackrel{\triangle}{=} \land \exists rsp \in Val \cup \{NoVal\} : Reply(p, rsp, memInt, memInt')
                    \wedge rdy' = [rdy \text{ EXCEPT } ![p] = \text{TRUE}]
  NE \stackrel{\Delta}{=} \exists p \in Proc : ERqst(p) \lor ERsp(p)
  IESpec \stackrel{\triangle}{=} IE \wedge \Box [NE]_{\langle memInt, rdy \rangle}
                        —— Module InnerMemoryComponent ———
  EXTENDS Internal Memory
  MRqst(p) \stackrel{\Delta}{=} \land \exists req \in MReq : \land Send(p, req, memInt, memInt')
                                            \wedge buf' = [buf \text{ EXCEPT } ![p] = req]
                                             \land ctl' = [ctl \text{ EXCEPT } ![p] = \text{"busy"}]
                     \land UNCHANGED mem
  NM \stackrel{\triangle}{=} \exists p \in Proc : MRqst(p) \lor Do(p) \lor Rsp(p)
 IMSpec \stackrel{\triangle}{=} IInit \wedge \Box [NM]_{\langle memInt, mem, ctl, buf \rangle}
IEnv(rdy) \triangleq INSTANCE\ InnerEnvironmentComponent
IMem(mem, ctl, buf) \stackrel{\triangle}{=} INSTANCE InnerMemoryComponent
Spec \triangleq \land \exists rdy : IEnv(rdy)!IESpec
            \land \exists mem, ctl, buf : IMem(mem, ctl, buf)!IMSpec
```

Figure 10.2: A joint-action specification of a linearizable memory.

# 10.5 A Brief Review

The basic idea of composing specifications is simple: a composite specification is the conjunction of formulas, each of which can be considered to be the specification of a separate component. This chapter has presented several techniques for writing a specification as a composition. Before going further, let's put these techniques in perspective.

### 10.5.1 A Taxonomy of Composition

We have seen three different ways of categorizing composite specifications:

Interleaving versus noninterleaving. An interleaving specification is one in which each (nonstuttering) step can be attributed to exactly one component. A noninterleaving specification allows steps that represent simultaneous operations of two or more different components.

The word *inter-leaving* is standard; there is no common terminology for the other concepts.

**Disjoint-state versus shared-state.** A disjoint-state specification is one in which the state can be partitioned, with each part belonging to a separate component. A part of the state can be a variable v, or a "piece" of that variable such as v.c or v[c] for some fixed c. Any change to a component's part of the state is attributed to that component. In a shared-state specification, some part of the state can be changed by steps attributed to more than one component.

**Joint-action versus separate-action.** A joint-action specification is a noninterleaving one in which some step attributed to one component must occur simultaneously with a step attributed to another component. A separate-action specification is simply one that is not a joint-action specification.

These are independent ways of classifying specifications, except that a joint-action specification must be noninterleaving.

### 10.5.2 Interleaving Reconsidered

Should we write interleaving or noninterleaving specifications? We might try to answer this question by asking: can different components really take simultaneous steps? However, this question makes no sense. A step is a mathematical abstraction; real components perform operations that take a finite amount of time. Operations performed by two different components could overlap in time. We are free to represent this physical situation either with a single simultaneous step of the two components, or with two separate steps. In the latter case, the specification usually allows the two steps to occur in either order. (If the two operations must occur simultaneously, then we have written a joint-action specification.) It's up to you whether to write an interleaving or a noninterleaving specification. You should choose whichever is more convenient.

The choice is not completely arbitrary if you want one specification to implement another. A noninterleaving specification will not, in general, implement an interleaving one because the noninterleaving specification will allow simultaneous actions that the interleaving specification prohibits. So, if you want to write a lower-level specification that implements a higher-level interleaving specification, then you'll have to use an interleaving specification. As we've seen, it's easy

to turn a noninterleaving specification into an interleaving one by conjoining an interleaving assumption.

#### 10.5.3 Joint Actions Reconsidered

The reason for writing a composite specification is to separate the specifications of the different components. The mixing of actions from different components in a joint-action specification destroys this separation. So, why should we write such a specification?

Joint-action specifications arise most often in highly abstract descriptions of inter-component communication. In writing a composite specification of the linearizable memory, we were led to use joint actions because of the abstract nature of the interface. In real systems, communication occurs when one component changes the state and another component later observes that change. The interface described by the *MemoryInterface* module abstracts away those two steps, replacing them with a single one that represents instantaneous communication—a fiction that does not exist in the real world. Since each component must remember that the communication has occurred, the single communication step has to change the private state of both components. That's why we couldn't use the approach of Section 10.4.1 (page 144), which requires that any change to the shared interface change the nonshared state of just one component.

The abstract memory interface simplifies the specification, allowing communication to be represented as one step instead of two. But this simplification comes at the cost of blurring the distinction between the two components. If we blur this distinction, it may not make sense to write the specification as the conjunction of separate component specifications. As the memory system example illustrates, decomposing the system into separate components communicating with joint actions may require the introduction of extra variables. There may occasionally be a good reason for adding this kind of complexity to a specification, but it should not be done as a matter of course.

# 10.6 Liveness and Hiding

#### 10.6.1 Liveness and Machine Closure

Thus far, the discussion of composition has neglected liveness. In composite specifications, it is usually easy to specifying liveness by placing fairness conditions on the actions of individual components. For example, to specify an array of clocks that all keep ticking forever, we would modify the specification

ClockArray of (10.2) on page 139 to equal

```
\forall k \in Clock : (hr[k] \in 1 ... 12) \land \Box [HCN(hr[k])]_{hr[k]} \land WF_{hr[k]}(HCN(hr[k]))
```

When writing a weak or strong fairness formula for an action A of a component c, there arises the question of what the subscript should be. The obvious choices are (i) the tuple v describing the entire specification state, and (ii) the tuple  $v_c$  describing that component's state. The choice can matter only if the safety part of the specification allows the system to reach some state in which an A step could leave  $v_c$  unchanged while changing v. Although unlikely, this could conceivably be the case in a joint-action specification. If it is, we probably don't want the fairness condition to be satisfied by a step that leaves the component's state unchanged, so we would use the subscript  $v_c$ .

Fairness conditions for composite specifications do raise one important question: if each component specification is machine closed, is the composite specification necessarily machine closed? Suppose we write the specification as  $\forall k \in C: S_k \wedge L_k$ , where each pair  $S_k$ ,  $L_k$  is machine closed. Let S be the conjunction of the  $S_k$  and L the conjunction of the  $L_k$ , so the specification equals  $S \wedge L$ . The conjunction of safety properties is a safety property, S so S is a safety property. Hence, we can ask if the pair S, L is machine closed.

In general, S, L need not be machine closed. But, for an interleaving composition, it usually is. Liveness properties are usually expressed as the conjunction of weak and strong fairness properties of actions. As stated on page 112, a specification is machine closed if its liveness property is the conjunction of fairness properties for subactions of the next-state action. In an interleaving composition, each  $S_k$  usually has the form  $I_k \wedge \Box [N_k]_{v_k}$  where the  $v_k$  satisfy the hypothesis of the Composition Rule (page 138), and each  $N_k$  implies  $v_i' = v_i$ , for all i in  $C \setminus \{k\}$ . In this case, the Composition Rule implies that a subaction of  $N_k$  is also a subaction of the next-state action of S. Hence, if we write an interleaving composition in the usual way, and we write machine-closed component specifications in the usual way, then the composite specification is machine closed.

It is not so easy to obtain a machine-closed noninterleaving composition—especially with a joint-action composition. We have actually seen an example of a joint-action specification in which each component is machine closed but the composition is not. In Chapter 9, we wrote a real-time specification by conjoining one or more RTBound formulas and an RTnow formula to an untimed specification. A pathological example was the following, which is formula (9.2) on page 131:

$$HC \wedge RTBound(hr' = hr - 1, hr, 0, 3600) \wedge RTnow(hr)$$

Machine closure is defined in Section 8.9.2 on page 111.

HC is the hour-clock specification from Chapter 2.

<sup>&</sup>lt;sup>5</sup>Recall that a safety property is one that is violated by a behavior iff it is violated at some particular point in the behavior. A behavior violates a conjunction of safety properties  $S_k$  iff it violates some particular  $S_k$ , and that  $S_k$  is violated at some specific point.

We can view this formula as the conjunction of three component specifications:

- 1. HC specifies a clock, represented by the variable hr.
- 2. RTBound(hr' = hr 1, hr, 0, 3600) specifies a timer, represented by the hidden (existentially quantified) timer variable.
- 3. RTnow(hr) specifies real time, represented by the variable now.

The formula is a joint-action composition, with two kinds of joint actions:

- $\bullet$  Joint actions of the first and second components that change both hr and the timer.
- Joint actions of the second and third components that change both the timer and now.

The first two specifications are trivially machine closed because they assert no liveness condition, so their liveness property is TRUE. The third specification's safety property asserts that now is a real number that is changed only by steps that increment it and leave hr unchanged; its liveness property NZ asserts that now increases without bound. Any finite behavior satisfying the safety property can easily be extended to an infinite behavior satisfying the entire specification, so the third specification is also machine closed. However, as we observed in Section 9.4, the composite specification is Zeno, meaning that it's not machine closed.

### 10.6.2 Hiding

Suppose we can write a specification S as the composition of two component specifications  $S_1$  and  $S_2$ . Can we write  $\exists h: S$ , the specification S with variable h hidden, as a composition—that is, as the conjunction of two separate component specifications? If h represents state that is accessed by both components, then the answer is no. If the two components communicate through some part of the state, then that part of the state cannot be made internal to the separate components.

The simplest situation in which h doesn't represent shared state is when it occurs in only one of the component specifications—say,  $S_2$ . If h doesn't occur in  $S_1$ , then the equivalence

$$(\exists h : S_1 \land S_2) \equiv S_1 \land (\exists h : S_2)$$

provides the desired decomposition.

Now suppose that h occurs in both component specifications, but does not represent state accessed by both components. This can be the case only if different "parts" of h occur in the two component specifications. For example,

h might be a record with components h.c1 and h.c2, where  $S_1$  mentions only h.c1 and  $S_2$  mentions only h.c2. In this case, we have

$$(\exists h : S_1 \land S_2) \equiv (\exists h1 : T_1) \land (\exists h2 : T_2)$$

where  $T_1$  is obtained from  $S_1$  by substituting the variable h1 for the expression h.c1, and  $T_2$  is defined similarly. Of course we can use any variables in place of h1 and h2; in particular, we can replace them both by the same variable.

We can generalize this result as follows to the composition of any finite number  $^6$  of components:

**Compositional Hiding Rule** If the variable h does not occur in the formula  $T_i$ , and  $S_i$  is obtained from  $T_i$  by substituting h[i] for q, then

$$(\exists h : \forall i \in C : S_i) \equiv (\forall i \in C : \exists q : T_i)$$

for any finite set C.

The assumption that h does not occur in  $T_i$  means that the variable h occurs in formula  $S_i$  only in the expression h[i]. This in turn implies that the composition  $\forall i \in C : S_i$  does not determine the value of h, just of its components h[i] for  $i \in C$ . As noted in Section 10.2 on page 138, we can make the composite specification determine the value of h by conjoining the formula  $\Box IsFcnOn(h,C)$  to it, where IsFcnOn is defined on page 140. The hypotheses of the Compositional Hiding Rule imply

$$(\exists h : \Box IsFcnOn(h, C) \land \forall i \in C : S_i) \equiv (\forall i \in C : \exists q : T_i)$$

Now consider the common case in which  $\forall i \in C: S_i$  is an interleaving composition, where each specification  $S_i$  describes changes to h[i] and asserts that steps of component i leave h[j] unchanged for  $j \neq i$ . We cannot apply the Compositional Hiding Rule because  $S_i$  must mention other components of h besides h[i]. For example, it probably contains an expression of the form

(10.6) 
$$h' = [h \text{ EXCEPT } ![i] = exp]$$

which mentions all of h. However, we can transform  $S_i$  into a specification  $\widehat{S}_i$  that describes only the changes to h[i] and makes no assertions about other components. For example, we can replace (10.6) with h'[i] = exp, and we can replace an assertion that h is unchanged by the assertion that h[i] is unchanged. The composition  $\forall i \in C : \widehat{S}_i$  may allow steps that change two different components h[i] and h[j], while leaving all other variables unchanged, making it a noninterleaving specification. It will then not be equivalent to  $\forall i \in C : S_i$ , which requires that the changes to h[i] and h[j] be performed by different steps. However, it can be shown that hiding h hides this difference, making the two specifications equivalent. We can then apply the Compositional Hiding Rule with  $S_i$  replaced by  $\widehat{S}_i$ .

 $<sup>^6</sup>$ The Compositional Hiding Rule is not true in general if C is an infinite set; but the examples in which it doesn't hold are pathological and don't arise in practice.

# 10.7 Open-System Specifications

A specification describes the interaction between a system and its environment. For example, the FIFO buffer specification of Chapter 4 specifies the interaction between the buffer (the system) and an environment consisting of the sender and receiver. So far, all the specifications we have written have been complete-system specifications, meaning that they are satisfied by a behavior that represents the correct operation of both the system and its environment. When we write such a specification as the composition of an environment specification E and a system specification E, it has the form  $E \wedge M$ .

An open-system specification is one that can serve as a contract between a user of the system and its implementer. An obvious choice of such a specification is the formula M that describes the correct behavior of the system component by itself. However, such a specification is unimplementable. It asserts that the system acts correctly no matter what the environment does. A system cannot behave as expected in the face of arbitrary behavior of its environment. It would be impossible to build a buffer that satisfies the buffer component's specification regardless of what the sender and receiver did. For example, if the sender sends a value before the previous value has been acknowledged, then the buffer could read the value while it is changing, causing unpredictable results.

A contract between a user and an implementer should require the system to act correctly only if the environment does. If M describes correct behavior of the system and E describes correct behavior of the environment, such a specification should require that M be true if E is. This suggests that we take as our opensystem specification the formula  $E \Rightarrow M$ , which is true if the system behaves correctly or the environment behaves incorrectly. However,  $E \Rightarrow M$  is too weak a specification for the following reason. Consider again the example of a FIFO buffer, where M describes the buffer and E the sender and receiver. Suppose now that the buffer sends a new value before the receiver has acknowledged the previous one. This could cause the receiver to act incorrectly, possibly modifying the output channel in some way not allowed by the receiver's specification. This situation is described by a behavior in which both E and M are false—a behavior that satisfies the specification  $E \Rightarrow M$ . However, the buffer should not be considered to act correctly in this case, since it was the buffer's error that caused the receiver to act incorrectly. Hence, this behavior should not satisfy the buffer's specification.

An open-system specification should assert that the system behaves correctly at least as long as the environment does. To express this, we introduce a new temporal operator  $^{\pm}\triangleright$ , where  $E ^{\pm}\triangleright M$  asserts that M remains true at least one step longer than E does, remaining true forever if E does. Somewhat more precisely,  $E ^{\pm}\triangleright M$  asserts that

• E implies M.

Open-system specifications are sometimes called rely-guarantee or assume-guarantee specifications.

• If the safety property of E is not violated by the first n states of a behavior, then the safety property of M is not violated by the first n+1 states, for any natural number n. (Recall that a safety property is one that, if violated, is violated at some definite point in the behavior.)

A more precise definition of  $\stackrel{\pm}{\to}$  appears in Section 16.2.4 (page 314). If E describes the desired behavior of the environment and M describes the desired behavior of the system, then we take as our open-system specification the formula  $E \stackrel{\pm}{\to} M$ .

Once we write separate specifications of the components, we can usually transform a complete-system specification into an open-system one by simply replacing conjunction with  $\stackrel{\pm}{\to}$ . This requires first deciding whether each conjunct of the complete-system specification belongs to the specification of the environment, of the system, or of neither. As an example, consider the composite specification of the FIFO buffer in module CompositeFIFO on page 143. We take the system to consist of just the buffer, with the sender and receiver forming the environment. The closed-system specification Spec has three main conjuncts:

#### $Sender \wedge Buffer \wedge Receiver$

The conjuncts Sender and Receiver are clearly part of the environment specification, and Buffer is part of the system specification.

```
(in.ack = in.rdy) \land (out.ack = out.rdy)
```

These two initial conjuncts can be assigned to either, depending on which component we want to blame if they are violated. Let's assign to the component sending on a channel c the responsibility for establishing that c.ack = c.rdy holds initially. We then assign in.ack = in.rdy to the environment and out.ack = out.rdy to the system.

#### $\Box$ (IsChannel(in) $\land$ IsChannel(out))

This formula is not naturally attributed to either the system or the environment. We regard it as a property inherent in our way of modeling the system, which assumes that in and out are records with ack, val, and rdy components. We therefore take the formula to be a separate conjunct of the complete specification, not belonging to either the system or the environment.

We then have the following open-system specification for the FIFO buffer:

```
 \land \Box(IsChannel(in) \land IsChannel(out)) 
 \land (in.ack = in.rdy) \land Sender \land Receiver \xrightarrow{+} 
 (out.ack = out.rdy) \land Buffer
```

As this example suggests, there is little difference between writing a composite complete-system specification and an open-system specification. Most of the

specification doesn't depend on which we choose. The two differ only at the very end, when we put the pieces together.

#### 10.8 Interface Refinement

An *interface refinement* is a method of obtaining a lower-level specification by refining the variables of a higher-level specification. Let's start with two examples and then discuss interface refinement in general.

#### 10.8.1 A Binary Hour Clock

In specifying an hour clock, we described its display with a variable hr whose value (in a behavior satisfying the specification) is an integer from 1 to 12. Suppose we want to specify a binary hour clock. This is an hour clock for use in a computer, where the display consists of a four-bit register that displays the hour as one of the twelve values 0001, 0010, ..., 1100. We can easily specify such a clock from scratch. But suppose we want to describe it informally to someone who already knows what an hour clock is. We would simply say that a binary hour clock is the same as an ordinary hour clock, except that the value of the display is represented in binary. We now formalize that description.

We begin by describing what it means for a four-bit value to represent a number. There are several reasonable ways to represent a four-bit value mathematically. We could use a four-element sequence, which in TLA<sup>+</sup> is a function whose domain is  $1 \ldots 4$ . However, a mathematician would find it more natural to represent an (n+1)-bit number as a function from  $0 \ldots n$  to  $\{0,1\}$ , the function b representing the number  $b[0]*2^0 + b[1]*2^1 + \ldots + b[n]*2^n$ . In TLA<sup>+</sup>, we can define BitArrayVal(b) to be the numerical value of such a function b by

We can also write  $\{0,1\}$  as 0.1.

```
BitArrayVal(b) \stackrel{\triangle}{=} Let n \stackrel{\triangle}{=} Choose i \in Nat: Domain b = 0 \dots i val[i \in 0 \dots n] \stackrel{\triangle}{=} Defines val[i] to equal b[0] * 2^0 + \dots + b[i] * 2^i. If i = 0 then b[0] * 2^0 else b[i] * 2^i + val[i-1] In val[n]
```

To specify a binary hour clock whose display is described by the variable bits, we would simply say that BitArrayVal(bits) changes the same way that the specification HC of the hour clock allows hr to change. Mathematically, this means that we obtain the specification of the binary hour clock by substituting BitArrayVal(bits) for the variable hr in HC. In TLA<sup>+</sup>, substitution is expressed with the INSTANCE statement. Writing

```
B \stackrel{\triangle}{=} INSTANCE HourClock WITH <math>hr \leftarrow BitArrayVal(bits)
```

defines (among other things) B!HC to be the formula obtained from HC by substituting BitArrayVal(bits) for hr.

Unfortunately, this specification is wrong. The value of BitArrayVal(b) is specified only if b is a function with domain 0 ... n for some natural number n. We don't know what  $BitArrayVal(\{\text{"abc"}\})$  equals. It might equal 7. If it did, then B!HC would allow a behavior in which the initial value of bits is  $\{\text{"abc"}\}$ . We must rule out this possibility by substituting for hr not BitArrayVal(bits), but some expression HourVal(bits) whose value is an element of 1 ... 12 only if b is a function in  $[(0 ... 3) \rightarrow \{0, 1\}]$ . For example, we can write

$$HourVal(b) \stackrel{\triangle}{=} \text{ if } b \in [(0 ... 3) \rightarrow \{0,1\}] \text{ Then } BitArrayVal(b)$$
 Else 99

$$B \triangleq \text{INSTANCE } HourClock \text{ WITH } hr \leftarrow HourVal(bits)$$

This defines B!HC to be the desired specification of the binary hour clock. Because HC is not satisfied by a behavior in which hr ever assumes the value 99, B!HC is not satisfied by any behavior in which bits ever assumes a value not in the set  $[(0...3) \rightarrow \{0,1\}]$ .

There is another way to use the specification HC of the hour clock to specify the binary hour clock. Instead of substituting for hr in the hour-clock specification, we first specify a system consisting of both an hour clock and a binary hour clock that keep the same time, and we then hide the hour clock. This specification has the form

$$(10.7)$$
  $\exists hr : IR \wedge HC$ 

where IR is a temporal formula that is true iff bits is always the four-bit value representing the value of hr. This formula asserts that bits is the representation of hr as a four-bit array, for some choice of values for hr that satisfies HC. Using the definition of HourVal given above, we can define IR simply to equal  $\Box(h = HourVal(b))$ .

If HC is defined as in module HourClock, then (10.7) can't appear in a TLA<sup>+</sup> specification. For HC to be defined in the context of the formula, the variable hr must be declared in that context. If hr is already declared, then it can't be used as the bound variable of the quantifier  $\exists$ . As usual, this problem is solved with parametrized instantiation. The complete TLA<sup>+</sup> specification BHC of the binary hour clock appears in module BinaryHourClock of Figure 10.3 on the next page.

### 10.8.2 Refining a Channel

As our second example of interface refinement, consider a system that interacts with its environment by sending numbers from 1 through 12 over a channel. We refine it to a lower-level system that is the same, except it sends a number

```
EXTENDS Naturals Variable bits H(hr) \triangleq \text{Instance } HourClock BitArrayVal(b) \triangleq \text{Let } n \triangleq \text{Choose } i \in Nat : \text{Domain } b = 0 \dots i val[i \in 0 \dots n] \triangleq \text{Defines } val[i] \text{ to equal } b[0] * 2^0 + \dots + b[i] * 2^i. If i = 0 then b[0] * 2^0 else (b[i] * 2^i) + val[i - 1] In val[n] HourVal(b) \triangleq \text{If } b \in [(0 \dots 3) \rightarrow \{0,1\}] \text{ then } BitArrayVal(b) else 99 IR(b,h) \triangleq \Box(h = HourVal(b)) BHC \triangleq \exists hr : IR(bits,hr) \land H(hr)!HC
```

Figure 10.3: A specification of a binary hour clock.

as a sequence of four bits. Each bit is sent separately, starting with the left-most (most significant) one. For example, to send the number 5, the lower-level system sends the sequence of bits 0, 1, 0, 1. We specify both channels with the *Channel* module of Figure 3.2 on page 30, so each value that is sent must be acknowledged before the next one can be sent.

Suppose HSpec is the higher-level system's specification, and its channel is represented by the variable h. Let l be the variable representing the lower-level channel. We write the lower-level system's specification as

```
(10.8) \exists h : IR \land HSpec
```

where IR specifies the sequence of values sent over h as a function of the values sent over l. The sending of the fourth bit on l is interpreted as the sending of the complete number on h; the next acknowledgment on l is interpreted as the sending of the acknowledgment on h; and any other step is interpreted as a step that doesn't change h.

To define IR, we instantiate module Channel for each of the channels:

$$H \triangleq \text{INSTANCE } \textit{Channel WITH } \textit{chan} \leftarrow h, \; \textit{Data} \leftarrow 1 \ldots 12$$
  $L \triangleq \text{INSTANCE } \textit{Channel WITH } \textit{chan} \leftarrow l, \; \textit{Data} \leftarrow \{0, 1\}$ 

Sending a value d over channel l is thus represented by an L!Send(d) step, and acknowledging receipt of a value on channel h is represented by an H!Rcv step. The following behavior represents sending and acknowledging a 5, where I have

Data is the set of values that can be sent over the channel.

omitted all steps that don't change l:

$$s_0 \stackrel{L!Send(0)}{\longrightarrow} s_1 \stackrel{L!Rcv}{\longrightarrow} s_2 \stackrel{L!Send(1)}{\longrightarrow} s_3 \stackrel{L!Rcv}{\longrightarrow} s_4 \stackrel{L!Send(0)}{\longrightarrow}$$

$$s_5 \stackrel{L!Rcv}{\longrightarrow} s_6 \stackrel{L!Send(1)}{\longrightarrow} s_7 \stackrel{L!Rcv}{\longrightarrow} s_8 \longrightarrow \cdots$$

This behavior will satisfy IR iff  $s_6 \to s_7$  is an H!Send(5) step,  $s_7 \to s_8$  is an H!Rcv step, and all the other steps leave h unchanged.

Formula IR will have the standard form for a TLA specification, with an initial condition and a next-state action. However, it specifies h as a function of l; it does not constrain l. Therefore, the initial condition does not specify the initial value of l, and the next-state action does not specify the value of l'. (The value of l is constrained implicitly by IR, which asserts a relation between the values of h and l, together with the conjunct HSpec in (10.8), which constrains the value of h.) For the next-state action to specify the value sent on h, we need an internal variable that remembers what has been sent on l since the last complete number. We let the variable bitsSent contain the sequence of bits sent so far for the current number. For convenience, bitsSent contains the sequence of bits in reverse order, with the most recently-sent bit at the head. This means that the high-order bit of the number, which is sent first, is at the tail of bitsSent.

The definition of IR appears in module ChannelRefinement of Figure 10.4 on the next page. The module first defines ErrorVal to be an arbitrary value that is not a legal value of h. Next comes the definition of the function BitSeqToNat. If s is a sequence of bits, then BitSeqToNat[s] is its numeric value interpreted as a binary number whose low-order bit is at the head of s. For example  $BitSeqToNat[\langle 0, 1, 1 \rangle]$  equals 6. Then come the two instantiations of module Channel.

There follows a submodule that defines the internal specification—the one with the internal variable bitsSent visible. The internal specification's initial predicate Init asserts that if l has a legal initial value, then h can have any legal initial value; otherwise h has an illegal value. Initially bitsSent is the empty sequence  $\langle \, \rangle$ . The internal specification's next-state action is the disjunction of three actions:

The use of a submodule to define an internal specification was introduced in the real-time hourclock specification of Section 9.1.

SendBit A SendBit step is one in which a bit is sent on l. If bitsSent has fewer than three elements, so fewer than three bits have already been sent, then the bit is prepended to the head of bitsSent and h

```
- MODULE ChannelRefinement
This module defines an interface refinement from a higher-level channel h, over which numbers in 1...12 are
sent, to a lower-level channel l in which a number is sent as a sequence of four bits, each separately acknowl-
edged. (See the Channel module in Figure 3.2 on page 30.) Formula IR is true iff the sequence of values as-
sumed by h represents the higher-level view of the sequence of values sent on l. If the sequence of values as-
sumed by l doesn't represent the sending and acknowledging of bits, then h assumes an illegal value.
EXTENDS Naturals, Sequences
Variables h, l
ErrorVal \stackrel{\Delta}{=} CHOOSE \ v : v \notin [val : 1 ... 12, \ rdy : \{0,1\}, \ ack : \{0,1\}]
\mathit{BitSeqToNat}[s \in \mathit{Seq}(\{0,1\})] \ \stackrel{\triangle}{=} \ \ \mathit{BitSeqToNat}[\langle \mathit{b}_0, \, \mathit{b}_1, \, \mathit{b}_2, \, \mathit{b}_3 \rangle] = \mathit{b}_0 + 2*(\mathit{b}_1 + 2*(\mathit{b}_2 + 2*\mathit{b}_3))
   IF s = \langle \rangle THEN 0 ELSE Head(s) + 2 * BitSeqToNat[Tail(s)]
H \stackrel{\Delta}{=} \text{INSTANCE } \textit{Channel WITH } \textit{chan} \leftarrow \textit{h}, \; \textit{Data} \leftarrow 1 \ldots 12 \quad \textit{H} \; \text{is a channel for sending numbers}
                                                                                       in 1 \dots 12; L is a channel for sending
L \triangleq \text{INSTANCE } Channel \text{ WITH } chan \leftarrow l, \ Data \leftarrow \{0,1\}
                                                 ——— Module Inner -
   VARIABLE bitsSent The sequence of the bits sent so far for the current number.
   Init \stackrel{\triangle}{=} \wedge bitsSent = \langle \rangle
                \wedge if L!Init then H!Init
                                                                   Defines the initial value of h as a function of l.
                                   ELSE h = Error Val
   SendBit \stackrel{\triangle}{=} \exists b \in \{0,1\} :
                                                                                               Sending one of the first three bits
                                                                                               on l prepends it to the front of
                          \wedge L!Send(b)
                                                                                               bitsSent and leaves h unchanged;
                          \land IF Len(bitsSent) < 3
                                                                                               sending the fourth bit resets
                                THEN \land bitsSent' = \langle b \rangle \circ bitsSent
                                                                                               bitsSent and sends the complete
                                         \land UNCHANGED h
                                                                                               number on h.
                                ELSE \wedge bitsSent' = \langle \rangle
                                         \land H!Send(BitSeqToNat[\langle b \rangle \circ bitsSent])
   RcvBit \stackrel{\triangle}{=} \land L!Rcv
                                                                                   A Rcv action on l causes a Rcv
                                                                                   action on h iff it follows the
                     \wedge if bitsSent = \langle \rangle then H!Rcv
                                                                                   sending of the fourth bit.
                                                 ELSE UNCHANGED h
                     ∧ UNCHANGED bitsSent
   Error \stackrel{\Delta}{=} \wedge l' \neq l
                                                                                An illegal action on l sets h to ErrorVal.
                   \land \neg ((\exists b \in \{0,1\} : L!Send(b)) \lor L!Rcv)
                   \wedge h' = Error Val
   Next \stackrel{\triangle}{=} SendBit \lor RcvBit \lor Error
  InnerIR \stackrel{\triangle}{=} Init \wedge \Box [Next]_{\langle l, h, bitsSent \rangle}
I(bitsSent) \stackrel{\triangle}{=} INSTANCE Inner
```

Figure 10.4: Refining a channel.

 $IR \triangleq \exists bitsSent : I(bitsSent)!InnerIR$ 

is left unchanged. Otherwise, the value represented by the four bits sent so far, including the current bit, is sent on h and bitsSent is reset to  $\langle \rangle$ .

RcvBit A RcvBit step is one in which an acknowledgment is sent on l. It represents the sending of an acknowledgment on h iff this is an acknowledgment of the fourth bit, which is true iff bitsSent is the empty sequence.

Error An Error step is one in which an illegal change to l occurs. It sets h to an illegal value.

The inner specification *InnerIR* has the usual form. (There is no liveness requirement.) The outer module then instantiates the inner submodule with *bitsSent* as a parameter, and it defines *IR* to equal *InnerIR* with *bitsSent* hidden.

Now suppose we have a module HigherSpec that defines a specification HSpec of a system that communicates by sending numbers from 1 through 12 over a channel hchan. We obtain, as follows, a lower-level specification LSpec in which the numbers are sent as sequences of bits on a channel lchan. We first declare lchan and all the variables and constants of the HigherSpec module except hchan. We then write

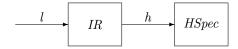
 $HS(hchan) \triangleq \text{INSTANCE } HigherSpec$   $CR(h) \triangleq \text{INSTANCE } ChannelRefinement \text{ WITH } l \leftarrow lchan$   $LSpec \triangleq \exists h : CR(h)!IR \land HS(h)!HSpec$ 

### 10.8.3 Interface Refinement in General

In the examples of the binary clock and of channel refinement, we defined a lower-level specification LSpec in terms of a higher-level one HSpec as

$$(10.9) \ LSpec \stackrel{\triangle}{=} \exists h : IR \land HSpec$$

where h is a free variable of HSpec and IR is a relation between h and the lower-level variable l of LSpec. We can view the internal specification  $IR \wedge HSpec$  as the composition of two components, as shown here:



We can regard IR as the specification of a component that transforms the lower-level behavior of l into the higher-level behavior of h. Formula IR is called an interface refinement.

In both examples, the interface refinement is independent of the system specification. It depends only on the representation of the interface—that is, on how the interaction between the system and its environment is represented. In general, for an interface refinement IR to be independent of the system using the interface, it should ascribe a behavior of the higher-level interface variable h to any behavior of the lower-level variable l. In other words, for any sequence of values for l, there should be some sequence of values for h that satisfy IR. This is expressed mathematically by the requirement that the formula  $\exists h: IR$  should be valid—that is, true for all behaviors.

So far, I have discussed refinement of a single interface variable h by a single variable l. This generalizes in the obvious way to the refinement of a collection of higher-level variables  $h_1, \ldots, h_n$  by the variables  $l_1, \ldots, l_m$ . The interface refinement IR specifies the values of the  $h_i$  in terms of the values of the  $l_j$  and perhaps of other variables as well. Formula (10.9) is replaced by

$$LSpec \stackrel{\triangle}{=} \exists h_1, \dots, h_n : IR \land HSpec$$

A particularly simple type of interface refinement is a data refinement, in which IR has the form  $\Box P$ , where P is a state predicate that expresses the values of the higher-level variables  $h_1, \ldots, h_n$  as functions of the values of the lower-level variables  $l_1, \ldots, l_m$ . The interface refinement in our binary clock specification is a data refinement, where P is the predicate hr = HourVal(bits). As another example, the two specifications of an asynchronous channel interface in Chapter 3 can each be obtained from the other by an interface refinement. The specification Spec of the Channel module (page 30) is equivalent to the specification obtained as a data refinement of the specification Spec of the AsynchInterface module (page 27) by letting P equal

(10.10) 
$$chan = [val \mapsto val, rdy \mapsto rdy, ack \mapsto ack]$$

This formula asserts that chan is a record whose val field is the value of the variable val, whose rdy field is the value of the variable rdy, and whose ack field is the value of the variable ack. Conversely, specification Spec of the AsynchInterface module is equivalent to a data refinement of the specification Spec of the Channel module. In this case, defining the state predicate P is a little tricky. The obvious choice is to let P be the formula GoodVals defined by

$$GoodVals \triangleq \land val = chan.val \land rdy = chan.rdy \land ack = chan.ack$$

However, this can assert that val, rdy, and ack have good values even if chan has an illegal value—for example, if it is a record with more than three fields. Instead, we let P equal

```
IF chan \in [val: Data, rdy: \{0,1\}, ack: \{0,1\}] THEN GoodVals ELSE BadVals
```

where BadVals asserts that val, rdy, and ack have some illegal values—that is, values that are impossible in a behavior satisfying formula Spec of module AsynchInterface. (We don't need such a trick when defining chan as a function of val, rdy, and ack because (10.10) implies that the value of chan is legal iff the values of all three variables val, rdy, and ack are legal.)

Data refinement is the simplest form of interface refinement. In a more complicated interface refinement, the value of the higher-level variables cannot be expressed as a function of the current values of the lower-level variables. In the channel refinement example of Section 10.8.2, the number being sent on the higher-level channel depends on the values of bits that were previously sent on the lower-level channel, not just on the lower-level channel's current state.

We often refine both a system and its interface at the same time. For example, we may implement a specification H of a system that communicates by sending numbers over a channel with a lower-level specification LImpl of a system that sends individual bits. In this case, LImpl is not itself obtained from HSpec by an interface refinement. Rather, LImpl implements some specification LSpec that is obtained from HSpec by an interface refinement IR. In that case, we say that LImpl implements HSpec under the interface refinement IR.

# 10.8.4 Open-System Specifications

So far, we have considered interface refinement for complete-system specifications. Let's now consider what happens if the higher-level specification HSpec is the kind of open-system specification discussed in Section 10.7 above. For simplicity, we consider the refinement of a single higher-level interface variable h by a single lower-level variable l. The generalization to more variables will be obvious.

Let's suppose first that HSpec is a safety property, with no liveness condition. As explained in Section 10.7, the specification attributes each change to h either to the system or to the environment. Any change to a lower-level interface variable l that produces a change to h is therefore attributed to the system or the environment. A bad change to h that is attributed to the environment makes HSpec true; a bad change that is attributed to the system makes HSpec false. Thus, (10.9) defines LSpec to be an open-system specification. For this to be a sensible specification, the interface refinement IR must ensure that the way changes to l are attributed to the system or environment is sensible.

If HSpec contains liveness conditions, then interface refinement can be more subtle. Suppose IR is the interface refinement defined in the ChannelRefinement module of Figure 10.4 on page 162, and suppose that HSpec requires that the system eventually send some number on h. Consider a behavior in which the system sends the first bit of a number on l, but the environment never acknowledges it. Under the interface refinement IR, this behavior is interpreted as one in which h never changes. Such a behavior fails to satisfy the liveness condition

of HSpec. Thus, if LSpec is defined by (10.9), then failure of the environment to do something can cause LSpec to be violated, through no fault of the system.

In this example, we want the environment to be at fault if it causes the system to halt by failing to acknowledge any of the first three bits of a number sent by the system. (The acknowledgment of the fourth bit is interpreted by IR as the acknowledgment of a value sent on h, so blame for its absence is properly assigned to the environment.) Putting the environment at fault means making LSpec true. We can achieve this by modifying (10.9) to define LSpec as follows:

(10.11) 
$$LSpec \stackrel{\triangle}{=} Liveness \Rightarrow \exists h : IR \land HSpec$$

where Liveness is a formula requiring that any bit sent on l, other than the last bit of a number, must eventually be acknowledged. However, if l is set to an illegal value, then we want the safety part of the specification to determine who is responsible. So, we want Liveness to be true in this case.

We define Liveness in terms of the inner variables h and bitsSent, which are related to l by formula InnerIR from the Inner submodule of module ChannelRefinement. (Remember that l should be the only free variable of LSpec.) The action that acknowledges receipt of one of the first three bits of the number is  $RcvBit \land (bitsSent \neq \langle \rangle)$ . Weak fairness of this action asserts that the required acknowledgments must eventually be sent. For the case of illegal values, recall that sending a bad value on l causes h to equal ErrorVal. We want Liveness to be true if this ever happens, which means if it eventually happens. We therefore add the following definition to the submodule Inner of the ChannelRefinement module:

$$InnerLiveness \triangleq \land InnerIR \\ \land \lor \text{WF}_{\langle l, h, \, bitsSent \rangle}(RcvBit \land (bitsSent \neq \langle \rangle)) \\ \lor \diamondsuit(h = ErrorVal)$$

To define Liveness, we have to hide h and bitsSent in InnerLiveness. We can do this, in a context in which l is declared, as follows:

```
ICR(h) \triangleq INSTANCE \ Channel Refinement

Liveness \triangleq \exists h, \ bitsSent : ICR(h)! I(bitsSent)! Inner Liveness
```

Now, suppose it is the environment that sends numbers over h and the system is supposed to acknowledge their receipt and then process them in some way. In this case, we want failure to acknowledge a bit to be a system error. So, LSpec should be false if Liveness is. The specification should then be

$$LSpec \stackrel{\triangle}{=} Liveness \wedge (\exists h : IR \wedge HSpec)$$

Since h does not occur free in *Liveness*, this definition is equivalent to

$$LSpec \stackrel{\triangle}{=} \exists h : Liveness \land IR \land HSpec$$

which has the form (10.9) if the interface refinement IR of (10.9) is taken to be  $Liveness \wedge IR$ . In other words, we can we make the liveness condition part of the interface refinement. (In this case, we can simplify the definition by adding liveness directly to InnerIR.)

In general, if HSpec is an open-system specification that describes liveness as well as safety, then an interface refinement may have to take the form of formula (10.11). Both Liveness and the liveness condition of IR may depend on which changes to the lower-level interface variable l are attributed to the system and which to the environment. For the channel refinement, this means that they will depend on whether the system or the environment is sending values on the channel.

# 10.9 Should You Compose?

When specifying a system, should we write a monolithic specification with a single next-state action, a closed-system composition that is the conjunction of specifications of individual components, or an open-system specification? The answer is: it usually makes little difference. For a real system, the definitions of the components' actions will take hundreds or thousands of lines. The different forms of specification differ only in the few lines where we assemble the initial predicates and next-state actions into the final formula.

If you are writing a specification from scratch, it's probably better to write a monolithic specification. It is usually easier to understand. Of course, there are exceptions. We write a real-time specification as the conjunction of an untimed specification and timing constraints; describing the changes to the system variables and the timers with a single next-state action usually makes the specification harder to understand.

Writing a composite specification may be sensible when you are starting from an existing specification. If you already have a specification of one component, you may want to write a separate specification of the other component and compose the two specifications. If you have a higher-level specification, you may want to write a lower-level version as an interface refinement. However, these are rather rare situations. Moreover, it's likely to be just as easy to modify the original specification or reuse it in another way. For example, instead of conjoining a new component to the specification of an existing one, you can simply include the definition of the existing component's next-state action, with an EXTENDS or INSTANCE statement, as part of the new specification.

Composition provides a new way of writing a complete-system specification; it doesn't change the specification. The choice between a composite specification and a monolithic one is therefore ultimately a matter of taste. Disjoint-state compositions are generally straightforward and present no problems. Shared-state compositions can be tricky and require care.

Open-system specifications introduce a mathematically different kind of specification. A closed-system specification  $E \wedge M$  and its open-system counterpart  $E \stackrel{+}{\Rightarrow} M$  are not equivalent. If we really want a specification to serve as a legal contract between a user and an implementer, then we have to write an open-system specification. We also need open-system specifications if we want to specify and reason about systems built by composing off-the-shelf components with pre-existing specifications. All we can assume about such a component is that it satisfies a contract between the system builder and the supplier, and such a contract can be formalized only as an open-system specification. However, you are unlikely to encounter off-the-shelf component specifications during the early part of the twenty-first century. In the near future, open-system specifications are likely to be of theoretical interest only.

# Chapter 11

# **Advanced Examples**

It would be nice to provide an assortment of typical examples that cover most of the specification problems that arise in practice. However, there is no such thing as a typical specification. Every real specification seems to pose its own problems. But we can partition all specifications into two classes, depending on whether or not they contain VARIABLE declarations.

A specification with no variables defines data structures and operations on those structures. For example, the *Sequences* module defines various operations on sequences. When specifying a system, you may need some kind of data structure other than the ones provided by the standard modules like *Sequences* and *Bags*, described in Chapter 18. Section 11.1 gives some examples of data structure specifications.

A system specification contains variables that represent the system's state. We can further divide system specifications into two classes—high-level specifications that describe what it means for a system to be correct, and lower-level specifications that describe what the system actually does. In the memory example of Chapter 5, the linearizable memory specification of Section 5.3 is a high-level specification of correctness, while the write-through cache specification of Section 5.6 describes how a particular algorithm works. This distinction is not precise; whether a specification is high- or low-level is a matter of perspective. But it can be a useful way of categorizing system specifications.

Lower-level system specifications tend to be relatively straightforward. Once the level of abstraction has been chosen, writing the specification is usually just a matter of getting the details right when describing what the system does. Specifying high-level correctness can be much more subtle. Section 11.2 considers a high-level specification problem—formally specifying a multiprocessor memory.

# 11.1 Specifying Data Structures

Most of the data structures required for writing specifications are mathematically simple and are easy to define in terms of sets, functions, and records. Section 11.1.2 describes the specification of one such structure—a graph. On rare occasions, a specification will require sophisticated mathematical concepts. The only examples I know of are hybrid system specifications, discussed in Section 9.5. There, we used a module for describing the solutions to differential equations. That module is specified in Section 11.1.3 below. Section 11.1.4 considers the tricky problem of defining operators for specifying BNF grammars. Although not the kind of data structure you're likely to need for a system specification, specifying BNF grammars provides a nice little exercise in "mathematization". The module developed in that section is used in Chapter 15 for specifying the grammar of TLA<sup>+</sup>. But, before specifying data structures, you should know how to make local definitions.

# 11.1.1 Local Definitions

In the course of specifying a system, we write lots of auxiliary definitions. A system specification may consist of a single formula Spec, but we define dozens of other identifiers in terms of which we define Spec. These other identifiers often have fairly common names—for example, the identifier Next is defined in many specifications. The different definitions of Next don't conflict with one another because, if a module that defines Next is used as part of another specification, it is usually instantiated with renaming. For example, the Channel module is used in module InnerFIFO on page 38 with the statement

 $InChan \stackrel{\triangle}{=} INSTANCE Channel WITH ...$ 

The action Next of the Channel module is then instantiated as InChan! Next, so its definition doesn't conflict with the definition of Next in the InnerFIFO module.

A module that defines operations on a data structure is likely to be used in an EXTENDS statement, which does no renaming. The module might define some auxiliary operators that are used only to define the operators in which we're interested. For example, we need the *DifferentialEquations* module only to define the single operator *Integrate*. However, *Integrate* is defined in terms of other defined operators with names like *Nbhd* and *IsDeriv*. We don't want these definitions to conflict with other uses of those identifiers in a module that extends *DifferentialEquations*. So, we want the definitions of *Nbhd* and *IsDeriv* to be local to the *DifferentialEquations* module.<sup>1</sup>

<sup>&</sup>lt;sup>1</sup>We could use the LET construct to put these auxiliary definitions inside the definition of *Integrate*, but that trick wouldn't work if the *DifferentialEquations* module exported other operators besides *Integrate* that were defined in terms of *Nbhd* and *IsDeriv*.

 $TLA^+$  provides a LOCAL modifier for making definitions local to a module. If a module M contains the definition

LOCAL 
$$Foo(x) \stackrel{\triangle}{=} \dots$$

then Foo can be used inside module M just like any ordinary defined identifier. However, a module that extends or instantiates M does not obtain the definition of Foo. That is, the statement EXTENDS M in another module does not define Foo in that module. Similarly, the statement

$$N \stackrel{\triangle}{=} \text{Instance } M$$

does not define N!Foo. The LOCAL modifier can also be applied to an instantiation. The statement

```
LOCAL INSTANCE Sequences
```

in module M incorporates into M the definitions from the Sequences module. However, another module that extends or instantiates M does not obtain those definitions. Similarly, a statement like

LOCAL 
$$P(x) \triangleq \text{INSTANCE } N$$

makes all the instantiated definitions local to the current module.

The LOCAL modifier can be applied only to definitions and INSTANCE statements. It cannot be applied to a declaration or to an EXTENDS statement, so you *cannot* write either of the following:

LOCAL CONSTANT 
$$N$$
 These are not legal statements.

If a module has no CONSTANT or VARIABLE declarations and no submodules, then extending it and instantiating it are equivalent. Thus, the two statements

are equivalent.

In a module that defines general mathematical operators, I like to make all definitions local except for the ones that users of the module would expect. For example, users expect the Sequences module to define operators on sequences, such as Append. They don't expect it to define operators on numbers, such as +. The Sequences module uses + and other operators defined in the Naturals module. But instead of extending Naturals, it defines those operators with the statement

```
LOCAL INSTANCE Naturals
```

The definitions of the operators from Naturals are therefore local to Sequences. A module that extends the Sequences module could then define + to mean something other than addition of numbers.

# 11.1.2 Graphs

A graph is an example of the kind of simple data structure often used in specifications. Let's now write a *Graphs* module for use in writing system specifications.

We must first decide how to represent a graph in terms of data structures that are already defined—either built-in TLA<sup>+</sup> data structures like functions, or ones defined in existing modules. Our decision depends on what kind of graphs we want to represent. Are we interested in directed graphs or undirected graphs? Finite or infinite graphs? Graphs with or without self-loops (edges from a node to itself)? If we are specifying graphs for a particular specification, the specification will tell us how to answer these questions. In the absence of such guidance, let's handle arbitrary graphs. My favorite way of representing both directed and undirected graphs is to specify arbitrary directed graphs, and to define an undirected graph as a directed graph that contains an edge iff it contains the opposite-pointing edge. Directed graphs have a pretty obvious representation: a directed graph consists of a set of nodes and a set of edges, where an edge from node m to node n is represented by the ordered pair  $\langle m, n \rangle$ .

In addition to deciding how to represent graphs, we must decide how to structure the *Graphs* module. The decision depends on how we expect the module to be used. For a specification that uses a single graph, it is most convenient to define operations on that specific graph. So, we want the *Graphs* module to have (constant) parameters *Node* and *Edge* that represent the sets of nodes and edges of a particular graph. A specification could use such a module with a statement

```
INSTANCE Graphs WITH Node \leftarrow \dots, Edge \leftarrow \dots
```

where the "..."s are the sets of nodes and edges of the particular graph appearing in the specification. On the other hand, a specification might use many different graphs. For example, it might include a formula that asserts the existence of a subgraph, satisfying certain properties, of some given graph G. Such a specification needs operators that take a graph as an argument—for example, a Subgraph operator defined so Subgraph(G) is the set of all subgraphs of a graph G. In this case, the Graphs module would have no parameters, and specifications would incorporate it with an EXTENDS statement. Let's write this kind of module.

An operator like Subgraph takes a graph as an argument, so we have to decide how to represent a graph as a single value. A graph G consists of a set N of nodes and a set E of edges. A mathematician would represent G as the ordered pair  $\langle N, E \rangle$ . However, G.node is more perspicuous than G[1], so we represent G as a record with node field N and edge field E.

Having made these decisions, it's easy to define any standard operator on graphs. We just have to decide what we should define. Here are some generally useful operators:

#### IsDirectedGraph(G)

True iff G is an arbitrary directed graph—that is, a record with *node* field N and edge field E such that E is a subset of  $N \times N$ . This operator is useful because a specification might want to assert that something is a directed graph. (To understand how to assert that G is a record with node and edge fields, see the definition of IsChannel in Section 10.3 on page 140.)

### DirectedSubgraph(G)

The set of all subgraphs of a directed graph G. Alternatively, we could define IsDirectedSubgraph(H, G) to be true iff H is a subgraph of G. However, it's easy to express IsDirectedSubgraph in terms of DirectedSubgraph:

```
IsDirectedSubgraph(H, G) \equiv H \in DirectedSubgraph(G)
```

On the other hand, it's awkward to express DirectedSubgraph in terms of IsDirectedSubgraph:

```
DirectedSubgraph(G) =
CHOOSE S : \forall H : (H \in S) \equiv IsDirectedSubgraph(H, G)
```

Section 6.1 explains why we can't define a set of all directed graphs, so we had to define the *IsDirectedGraph* operator.

## IsUndirectedGraph(G)

#### UndirectedSubgraph(G)

These are analogous to the operators for directed graphs. As mentioned above, an undirected graph is a directed graph G such that for every edge  $\langle m, n \rangle$  in G.edge, the inverse edge  $\langle n, m \rangle$  is also in G.edge. Note that DirectedSubgraph(G) contains directed graphs that are not undirected graphs—except for certain "degenerate" graphs G, such as graphs with no edges.

### Path(G)

The set of all paths in G, where a path is any sequence of nodes that can be obtained by following edges in the direction they point. This definition is useful because many properties of a graph can be expressed in terms of its set of paths. It is convenient to consider the one-element sequence  $\langle n \rangle$  to be a path, for any node n.

# AreConnectedIn(m, n, G)

True iff there is a path from node m to node n in G. The utility of this operator becomes evident when you try defining various common graph properties, like connectivity.

There are any number of other graph properties and classes of graphs that we might define. Let's define these two:

IsStronglyConnected(G)

True iff G is strongly connected, meaning that there is a path from any node to any other node. For an undirected graph, strongly connected is equivalent to the ordinary definition of connected.

IsTreeWithRoot(G, r)

True iff G is a tree with root r, where we represent a tree as a graph with an edge from each nonroot node to its parent. Thus, the parent of a nonroot node n equals

CHOOSE 
$$m \in G.node : \langle n, m \rangle \in G.edge$$

The *Graphs* module appears on the next page. By now, you should be able to work out for yourself the meanings of all the definitions.

# 11.1.3 Solving Differential Equations

Section 9.5 on page 132 describes how to specify a hybrid system whose state includes a physical variable satisfying an ordinary differential equation. The specification uses an operator Integrate such that  $Integrate(D, t_0, t_1, \langle x_0, \dots, x_{n-1} \rangle)$  is the value at time  $t_1$  of the n-tuple

$$\langle x, dx/dt, \dots, d^{n-1}x/dt^{n-1} \rangle$$

where x is a solution to the differential equation

$$D[t, x, dx/dt, \ldots, d^n x/dt^n] = 0$$

whose  $0^{\text{th}}$  through  $(n-1)^{\text{st}}$  derivatives at time  $t_0$  are  $x_0, \ldots, x_{n-1}$ . We assume that there is such a solution and that it is unique. Defining *Integrate* illustrates how to express sophisticated mathematics in TLA<sup>+</sup>.

We start by defining some mathematical notation that we will use to define the derivative. As usual, we obtain from the *Reals* module the definitions of the set *Real* of real numbers and of the ordinary arithmetic operators. Let *PosReal* be the set of all positive reals:

$$PosReal \triangleq \{r \in Real : r > 0\}$$

and let OpenInterval(a, b) be the open interval from a to b (the set of numbers greater than a and less than b):

$$OpenInterval(a,b) \ \stackrel{\triangle}{=} \ \{s \in Real : (a < s) \land (s < b)\}$$

(Mathematicians usually write this set as (a, b).) Let's also define Nbhd(r, e) to be the open interval of width 2e centered at r:

$$Nbhd(r, e) \stackrel{\Delta}{=} OpenInterval(r - e, r + e)$$

```
- Module Graphs
A module that defines operators on graphs. A directed graph is represented as a record
whose node field is the set of nodes and whose edge field is the set of edges, where an edge
is an ordered pair of nodes.
LOCAL INSTANCE Naturals
LOCAL INSTANCE Sequences
IsDirectedGraph(G) \stackrel{\Delta}{=} True \text{ iff } G \text{ is a directed graph.}
   \land G = [node \mapsto G.node, edge \mapsto G.edge]
   \land G.edge \subseteq (G.node \times G.node)
DirectedSubgraph(G) \stackrel{\Delta}{=} The set of all (directed) subgraphs of a directed graph.
   \{H \in [node : SUBSET G.node, edge : SUBSET (G.node \times G.node)] :
         IsDirectedGraph(H) \land H.edge \subseteq G.edge
IsUndirectedGraph(G) \triangleq
                                     An undirected graph is a directed graph in which every
                                     edge has an oppositely directed one.
   \land IsDirectedGraph(G)
  \land \forall e \in G.edge : \langle e[2], e[1] \rangle \in G.edge
UndirectedSubgraph(G) \stackrel{\triangle}{=} The set of (undirected) subgraphs of an undirected graph.
   \{H \in DirectedSubgraph(G) : IsUndirectedGraph(H)\}\
Path(G) \stackrel{\Delta}{=} The set of paths in G, where a path is represented as a sequence of nodes.
   \{p \in Seq(G.node) : \land p \neq \langle \rangle \}
                             \land \forall i \in 1 ... (Len(p) - 1) : \langle p[i], p[i+1] \rangle \in G.edge
AreConnectedIn(m, n, G) \stackrel{\triangle}{=} True \text{ iff there is a path from } m \text{ to } n \text{ in graph } G.
   \exists p \in Path(G) : (p[1] = m) \land (p[Len(p)] = n)
IsStronglyConnected(G) \stackrel{\triangle}{=} True \text{ iff graph } G \text{ is strongly connected.}
   \forall m, n \in G.node : AreConnectedIn(m, n, G)
IsTreeWithRoot(G, r) \triangleq
                                     True if G is a tree with root r, where edges point
   \land IsDirectedGraph(G)
                                     from child to parent.
   \land \forall e \in G.edge : \land e[1] \neq r
                         \land \forall f \in G.edge : (e[1] = f[1]) \Rightarrow (e = f)
   \land \forall n \in G.node : AreConnectedIn(n, r, G)
```

Figure 11.1: A module for specifying operators on graphs.

To explain the definitions, we need some notation for the derivative of a function. It's rather difficult to make mathematical sense of the usual notation df/dt for the derivative of f. (What exactly is t?) So, let's use a mathematically simpler notation and write the n<sup>th</sup> derivative of the function f as  $f^{(n)}$ . (We don't have to use TLA<sup>+</sup> notation because differentiation will not appear explicitly in our definitions.) Recall that  $f^{(0)}$ , the 0<sup>th</sup> derivative of f, equals f.

We can now start to define Integrate. If a and b are numbers, InitVals is an n-tuple of numbers, and D is a function from (n+2)-tuples of numbers to numbers, then

$$Integrate(D, a, b, InitVals) = \langle f^{(0)}[b], \dots, f^{(n-1)}[b] \rangle$$

where f is the function satisfying the following two conditions:

- $D[r, f^{(0)}[r], f^{(1)}[r], \ldots, f^{(n)}[r]] = 0$ , for all r in some open interval containing a and b.
- $\langle f^{(0)}[a], \ldots, f^{(n-1)}[a] \rangle = Init Vals$

We want to define Integrate(D, a, b, InitVals) in terms of this function f, which we can specify using the Choose operator. It's easiest to choose not just f, but its first n derivatives as well. So, we choose a function g such that  $g[i] = f^{(i)}$  for  $i \in 0 ... n$ . The function g maps numbers in g into functions. More precisely, g is an element of

$$[0 ... n \rightarrow [OpenInterval(a - e, b + e) \rightarrow Real]]$$

for some positive e. It is the function in this set that satisfies the following conditions:

- 1. g[i] is the  $i^{th}$  derivative of g[0], for all  $i \in 0 \dots n$ .
- 2.  $D[r, g[0][r], \ldots, g[n][r]] = 0$ , for all r in OpenInterval(a-e, b+e).
- 3.  $\langle g[0][a], \ldots, g[n-1][a] \rangle = InitVals$

We now have to express these conditions formally.

To express the first condition, we will define IsDeriv so that IsDeriv(i, df, f) is true iff df is the i<sup>th</sup> derivative of f. More precisely, this will be the case if f is a real-valued function on an open interval; we don't care what IsDeriv(i, df, f) equals for other values of f. Condition 1 is then

$$\forall i \in 1 ... n : \mathit{IsDeriv}(i, g[i], g[0])$$

To express the second condition formally, without the "...", we reason as follows:

$$\begin{split} &D[r,\,g[0][r],\,\ldots,\,g[n][r]\,]\\ &=\,D[\,\langle\,r,\,g[0][r],\,\ldots,\,g[n][r]\,\rangle\,] &\text{See page 50.}\\ &=\,D[\,\langle\,r\,\rangle\circ\langle\,g[0][r],\,\ldots,\,g[n][r]\,\rangle\,] &\text{Tuples are sequences}\\ &=\,D[\,\langle\,r\,\rangle\circ[i\in 1\,\ldots\,(n+1)\mapsto g[i-1][r]]\,] &\text{An }(n+1)\text{-tuple is a function with domain }1\,\ldots\,n+1. \end{split}$$

The third condition is simply

$$\forall i \in 1 \dots n : g[i-1][a] = InitVals[i]$$

We can therefore write the formula specifying g as

$$\exists \, e \in PosReal \, : \, \land \, g \in [0 \, \ldots \, n \rightarrow [OpenInterval(a-e,\,b+e) \rightarrow Real] ] \\ \land \, \forall \, i \in 1 \, \ldots \, n \, : \, \land \, IsDeriv(i,\,g[i],\,g[0]) \\ \land \, \, g[i-1][a] = InitVals[i] \\ \land \, \forall \, r \in OpenInterval(a-e,\,b+e) \, : \\ D[\, \langle \, r \, \rangle \circ [i \in 1 \, \ldots \, (n+1) \mapsto g[i-1][r]] ] \, = \, 0$$

where n is the length of InitVals. The value of Integrate(D, a, b, InitVals) is the tuple  $\langle g[0][b], \ldots, g[n-1][b] \rangle$ , which can be written formally as

$$[i \in 1 \dots n \mapsto g[i-1][b]]$$

To complete the definition of Integrate, we now define the operator IsDeriv. It's easy to define the  $i^{th}$  derivative inductively in terms of the first derivative. So, we define IsFirstDeriv(df, f) to be true iff df is the first derivative of f, assuming that f is a real-valued function whose domain is an open interval. Our definition actually works if the domain of f is any open set. Elementary calculus tells us that df[r] is the derivative of f at r iff

$$df[r] = \lim_{s \to r} \frac{f[s] - f[r]}{s - r}$$

The classical " $\delta$ - $\epsilon$ " definition of the limit states that this is true iff, for every  $\epsilon > 0$ , there is a  $\delta > 0$  such that  $0 < |s - r| < \delta$  implies

$$\left| df[r] - \frac{f[s] - f[r]}{s - r} \right| < \epsilon$$

Stated formally, this condition is

$$\begin{array}{l} \forall \, \epsilon \in PosReal \, : \\ \exists \, \delta \in PosReal \, : \\ \forall \, s \in Nbhd(r, \, \delta) \setminus \{r\} \, : \, \frac{f[s] - f[r]}{s - r} \in Nbhd(df[r], \, \epsilon) \end{array}$$

We define IsFirstDeriv(df, f) to be true iff the domains of df and f are equal, and this condition holds for all r in their domain.

The definitions of *Integrate* and all the other operators introduced above appear in the *DifferentialEquations* module of Figure 11.2 on the next page. The LOCAL construct described in Section 11.1.1 above is used to make all these definitions local to the module, except for the definition of *Integrate*.

<sup>&</sup>lt;sup>2</sup>A set S is open iff for every  $r \in S$  there exists an  $\epsilon > 0$  such that the interval from  $r - \epsilon$  to  $r + \epsilon$  is contained in S.

#### - MODULE DifferentialEquations

This module defines the operator *Integrate* for specifying the solution to a differential equation. If a and b are reals with  $a \le b$ ; InitVals is an n-tuple of reals; and D is a function from (n+1)-tuples of reals to reals; then this is the n-tuple of values

$$\langle f[b], \frac{df}{dt}[b], \dots, \frac{d^{n-1}f}{dt^{n-1}}[b] \rangle$$

where f is the solution to the differential equation

$$D[t, f, \frac{df}{dt}, \dots, \frac{d^n f}{dt^n}] = 0$$

such that

$$\langle f[a], \frac{df}{dt}[a], \dots, \frac{d^{n-1}f}{dt^{n-1}}[a] \rangle = InitVals$$

LOCAL INSTANCE Reals

LOCAL INSTANCE Sequences

LOCAL  $PosReal \triangleq \{r \in Real : r > 0\}$ 

LOCAL  $OpenInterval(a, b) \triangleq \{s \in Real : (a < s) \land (s < b)\}$ 

LOCAL  $Nbhd(r, e) \triangleq OpenInterval(r - e, r + e)$ 

The INSTANCE statement and these definitions are local, so a module that extends this one obtains only the definition of *Integrate*.

```
LOCAL IsFirstDeriv(df, f) \triangleq
                                               Assuming DOMAIN f is an open subset of Real, this is true iff
                                               f is differentiable and df is its first derivative. Recall that the
   \land df \in [\text{DOMAIN } f \rightarrow Real]
                                               derivative of f at r is the number df[r] satisfying the following
   \land \forall r \in \text{DOMAIN } f:
                                               condition: for every \epsilon there exists a \delta such that 0 < |s - r| < \delta
                                              implies |df[r] - (f[s] - f[r])/(s - r)| < \epsilon.
         \forall e \in PosReal:
            \exists d \in PosReal :
                \forall s \in Nbhd(r, d) \setminus \{r\} : (f[s] - f[r])/(s - r) \in Nbhd(df[r], e)
LOCAL IsDeriv(n, df, f) \stackrel{\triangle}{=} True iff f is n times differentiable and df is its n^{th} derivative.
   Let IsD[k \in 0 ... n, g \in [Domain f \rightarrow Real]] \triangleq
                                                                           IsD[k,g] = IsDeriv(k,g,f)
             IF k=0 THEN g=f
                          ELSE \exists gg \in [\text{DOMAIN } f \rightarrow Real] : \land IsFirstDeriv(g, gg)
                                                                           \wedge IsD[k-1,gg]
        IsD[n, df]
   IN
Integrate(D, a, b, InitVals)
   LET n \triangleq Len(InitVals)
          gg \triangleq \text{CHOOSE } g: \exists \ e \in PosReal: \land \ g \in [0 \ .. \ n \rightarrow [OpenInterval(a-e, \ b+e) \rightarrow Real]]
                                                           \land \forall i \in 1 ... n : \land \mathit{IsDeriv}(i, g[i], g[0])
                                                                                \wedge g[i-1][a] = InitVals[i]
                                                           \land \forall r \in OpenInterval(a-e,b+e) :
                                                                 D[\langle r \rangle \circ [i \in 1 ... (n+1) \mapsto q[i-1][r]]] = 0
        [i \in 1 \dots n \mapsto gg[i-1][b]]
```

Figure 11.2: A module for specifying the solution to a differential equation.

# 11.1.4 BNF Grammars

BNF, which stands for Backus-Naur Form, is a standard way of describing the syntax of computer languages. This section develops the BNFGrammars module, which defines operators for writing BNF grammars. A BNF grammar isn't the kind of data structure that arises in system specification, and  $TLA^+$  is not particularly well suited to specifying one. Its syntax doesn't allow us to write BNF grammars exactly the way we'd like, but we can come reasonably close. Moreover, I think it's fun to use  $TLA^+$  to specify its own syntax. So, module BNFGrammars is used in Chapter 15 to specify part of the syntax of  $TLA^+$ , as well as in Chapter 14 to specify the syntax of the TLC model checker's configuration file.

Let's start by reviewing BNF grammars. Consider the little language SE of simple expressions described by the BNF grammar

```
expr ::= ident | expr op expr | (expr) | LET def IN expr
def ::= ident == expr
```

where **op** is some class of infix operators like +, and **ident** is some class of identifiers such as abc and x. The language SE contains expressions like

$$abc + (\text{Let } x == y + abc \text{ in } x * x)$$

Let's represent this expression as the sequence

of strings. The strings such as "abc" and "+" appearing in this sequence are usually called *lexemes*. In general, a sequence of lexemes is called a *sentence*; and a set of sentences is called a *language*. So, we want to define the language SE to consist of the set of all such sentences described by the BNF grammar.<sup>3</sup>

To represent a BNF grammar in  $TLA^+$ , we must assign a mathematical meaning to nonterminal symbols like def, to terminal symbols like  $\mathbf{op}$ , and to the grammar's two productions. The method that I find simplest is to let the meaning of a nonterminal symbol be the language that it generates. Thus, the meaning of expr is the language SE itself. I define a grammar to be a function G such that, for any string "str", the value of G["str"] is the language generated by the nonterminal str. Thus, if G is the BNF grammar above, then G["expr"] is the complete language SE, and G["def"] is the language defined by the production for def, which contains sentences like

$$\langle \text{ "y", "==", "qq", "*", "wxyz"} \rangle$$

<sup>&</sup>lt;sup>3</sup>BNF grammars are also used to specify how an expression is parsed—for example, that a+b\*c is parsed as a+(b\*c) rather than (a+b)\*c. By considering the grammar to specify only a set of sentences, we are deliberately not capturing that use in our TLA<sup>+</sup> representation of BNF grammars.

Instead of letting the domain of G consist of just the two strings "expr" and "def", it turns out to be more convenient to let its domain be the entire set STRING of strings, and to let G[s] be the empty language (the empty set) for all strings s other than "expr" and "def". So, a grammar is a function from the set of all strings to the set of sequences of strings. We can therefore define the set Grammar of all grammars by

$$Grammar \stackrel{\triangle}{=} [STRING \rightarrow SUBSET Seq(STRING)]$$

In describing the mathematical meaning of records, Section 5.2 explained that r.ack is an abbreviation for r[``ack"]. This is the case even if r isn't a record. So, we can write G.op instead of G[``op"]. (A grammar isn't a record because its domain is the set of all strings rather than a finite set of strings.)

A terminal like **ident** can appear anywhere to the right of a "::=" that a nonterminal like *expr* can, so a terminal should also be a set of sentences. Let's represent a terminal as a set of sentences, each of which is a sequence consisting of a single lexeme. Let a *token* be a sentence consisting of a single lexeme, so a terminal is a set of tokens. For example, the terminal **ident** is a set containing tokens such as  $\langle \text{"abc"} \rangle$ ,  $\langle \text{"x"} \rangle$ , and  $\langle \text{"qq"} \rangle$ . Any terminal appearing in the BNF grammar must be represented by a set of tokens, so the == in the grammar for SE is the set  $\{\langle \text{"==""} \rangle\}$ . Let's define the operator tok by

tok is short for token.

$$tok(s) \ \stackrel{\scriptscriptstyle \Delta}{=} \ \{\langle \, s \, \rangle\}$$

so we can write this set of tokens as tok ("==").

A production expresses a relation between the values of G.str for some grammar G and some strings "str". For example, the production

$$def ::= ident == expr$$

asserts that a sentence s is in G.def iff it has the form  $i \circ \langle \text{``=="'} \rangle \circ e$  for some token i in **ident** and some sentence e in G.expr. In mathematics, a formula about G must mention G (perhaps indirectly by using a symbol defined in terms of G). So, we can try writing this production in  $TLA^+$  as

$$G.def ::= ident tok("==") G.expr$$

In the expression to the right of the ::=, adjacency is expressing some operation. Just as we have to make multiplication explicit by writing 2 \* x instead of 2x, we must express this operation by an explicit operator. Let's use &, so we can write the production as

$$(11.1) \ G.def ::= ident \& tok("==") \& G.expr$$

This expresses the desired relation between the sets G.def and G.expr of sentences if ::= is defined to be equality and & is defined so that L & M is the

set of all sentences obtained by concatenating a sentence in L with a sentence in M:

$$L \& M \triangleq \{s \circ t : s \in L, t \in M\}$$

The production

$$expr ::= ident \mid expr \ op \ expr \mid (expr) \mid let \ def \ in \ expr$$

can similarly be expressed as

The precedence rules of TLA<sup>+</sup> imply that  $a \mid b \& c$  is interpreted as  $a \mid (b \& c)$ .

This expresses the desired relation if  $\mid$  (which means or in the BNF grammar) is defined to be set union  $(\cup)$ .

We can also define the following operators that are sometimes used in BNF grammars:

• Nil is defined so that Nil & S equals S for any set S of sentences:

$$Nil \triangleq \{\langle \rangle \}$$

 $L^+$  is typed L^+ and  $L^*$  is typed L^\*.

• 
$$L^*$$
 equals  $Nil \mid L \mid L \& L \mid L \& L \& L \mid \dots$ :  

$$L^* \triangleq Nil \mid L^+$$

The BNF grammar for SE consists of two productions, expressed by the TLA<sup>+</sup> formulas (11.1) and (11.2). The entire grammar is the single formula that is the conjunction of these two formulas. We must turn this formula into a mathematical definition of a grammar GSE, which is a function from strings to languages. The formula is an assertion about a grammar G. We define GSE to be the smallest grammar G satisfying the conjunction of (11.1) and (11.2), where grammar  $G_1$  smaller than  $G_2$  means that  $G_1[s] \subseteq G_2[s]$  for every string s. To express this in TLA<sup>+</sup>, we define an operator LeastGrammar so that LeastGrammar(P) is the smallest grammar G satisfying P(G):

```
LeastGrammar(P(\_)) \stackrel{\triangle}{=}
CHOOSE G \in Grammar:
\land P(G)
\land \forall H \in Grammar : P(H) \Rightarrow (\forall s \in \text{STRING} : G[s] \subseteq H[s])
```

Letting P(G) be the conjunction of (11.1) and (11.2), we can define the grammar GSE to be LeastGrammar(P). We can then define the language SE to equal GSE.expr. The smallest grammar G satisfying a formula P must have G[s] equal to the empty language for any string s that doesn't appear in P. Thus, GSE[s] equals the empty language  $\{\}$  for any string s other than "expr" and "def".

To complete our specification of GSE, we must define the sets ident and op of tokens. We can define the set op of operators by enumerating them—for example:

$$op \stackrel{\triangle}{=} tok("+") \mid tok("-") \mid tok("*") \mid tok("/")$$

To express this a little more compactly, let's define Tok(S) to be the set of all tokens formed from elements in the set S of lexemes:

$$Tok(S) \stackrel{\triangle}{=} \{\langle s \rangle : s \in S\}$$

We can then write

$$op \triangleq Tok(\{"+", "-", "*", "/"\})$$

Let's define *ident* to be the set of tokens whose lexemes are words made entirely of lower-case letters, such as "abc", "qq", and "x". To learn how to do that, we must first understand what strings in  $TLA^+$  really are. In  $TLA^+$ , a string is a sequence of characters. (We don't care, and the semantics of  $TLA^+$  doesn't specify, what a character is.) We can therefore apply the usual sequence operators on them. For example, Tail("abc") equals "bc", and "abc"  $\circ$  "de" equals "abcde".

The operators like & that we just defined for expressing BNF were applied to sets of sentences, where a sentence is a sequence of lexemes. These operators can be applied just as well to sets of sequences of any kind—including sets of strings. For example, {"one", "two"} & {"s"} equals {"ones", "twos"}, and {"ab"}<sup>+</sup> is the set consisting of all the strings "ab", "abab", "ababab", etc. So, we can define ident to equal  $Tok(Letter^+)$ , where Letter is the set of all lexemes consisting of a single lower-case letter:

$$\mathit{Letter} \ \stackrel{\triangle}{=} \ \left\{ \text{``a''}, \text{``b''}, \dots, \text{``z''} \right\}$$

Writing this definition out in full (without the "...") is tedious. We can make this a little easier as follows. We first define OneOf(s) to be the set of all one-character strings made from the characters of the string s:

$$OneOf(s) \stackrel{\Delta}{=} \{\langle s[i] \rangle : i \in DOMAIN s\}$$

We can then define

$$Letter \stackrel{\triangle}{=} OneOf("abcdefghijklmnopqrstuvwxyz")$$

See Section 16.1.10 on page 307 for more about strings. Remember that we take *sequence* and *tuple* to be synonymous.

```
GSE \triangleq \text{LET } op \triangleq Tok(\{\text{``+"}, \text{``-"}, \text{``*"}, \text{`'/"}\}) ident \triangleq Tok(OneOf(\text{``abcdefghijklmnopqrstuvwxyz"})^+) P(G) \triangleq \land G.expr ::= ident | G.expr \& op \& G.expr \\ | tok(\text{``(")} \& G.expr \& tok(\text{``)"}) \\ | tok(\text{``(LET")} \& G.def \& tok(\text{``IN"}) \& G.expr \land G.def ::= ident \& tok(\text{``=="}) \& G.expr IN LeastGrammar(P)
```

**Figure 11.3:** The definition of the grammar *GSE* for the language SE.

The complete definition of the grammar GSE appears in Figure 11.3 on this page.

All the operators we've defined here for specifying grammars are grouped into module *BNFGrammars*, which appears in Figure 11.4 on the next page.

Using TLA<sup>+</sup> to write ordinary BNF grammars is a bit silly. However, ordinary BNF grammars are not very convenient for describing the syntax of a complicated language like TLA<sup>+</sup>. In fact, they can't describe the alignment rules for its bulleted lists of conjuncts and disjuncts. Using TLA<sup>+</sup> to specify such a language is not so silly. In fact, a TLA<sup>+</sup> specification of the complete syntax of TLA<sup>+</sup> was written as part of the development of the Syntactic Analyzer, described in Chapter 12. Although valuable when writing a TLA<sup>+</sup> parser, this specification isn't very helpful to an ordinary user of TLA<sup>+</sup>, so it does not appear in this book.

# 11.2 Other Memory Specifications

Section 5.3 specifies a multiprocessor memory. The specification is unrealistically simple for three reasons: a processor can have only one outstanding request at a time, the basic correctness condition is too restrictive, and only simple read and write operations are provided. (Real memories provide many other operations, such as partial-word writes and cache prefetches.) We now specify a memory that allows multiple outstanding requests and has a realistic, weaker correctness condition. To keep the specification short, we still consider only the simple operations of reading and writing one word of memory.

# 11.2.1 The Interface

The first thing we must do to specify a memory is determine the interface. The interface we choose depends on the purpose of the specification. There are many different reasons why we might be specifying a multiprocessor memory. We could

#### - MODULE BNFGrammars

A sentence is a sequence of strings. (In standard terminology, the term "lexeme" is used instead of "string".) A token is a sentence of length one—that is, a one-element sequence whose single element is a string. A language is a set of sentences.

LOCAL INSTANCE Naturals
LOCAL INSTANCE Sequences

### OPERATORS FOR DEFINING SETS OF TOKENS

```
OneOf(s) \stackrel{\triangle}{=} \{\langle s[i] \rangle : i \in DOMAIN s\}
```

If s is a string, then OneOf(s) is the set of strings formed from the individual characters of s. For example,  $OneOf("abc") = \{"a", "b", "c"\}.$ 

 $\begin{array}{ll} tok(s) & \stackrel{\triangle}{=} \; \{\langle \, s \, \rangle\} \\ Tok(S) & \stackrel{\triangle}{=} \; \{\langle \, s \, \rangle \, : \, s \in S\} \end{array} \\ \begin{array}{ll} \text{If $s$ is a string, then $tok(s)$ is the set containing only the token made from $s$. If $S$ is a set of strings, then $Tok(S)$ is the set of tokens made from elements of $S$.} \end{array}$ 

#### OPERATORS FOR DEFINING LANGUAGES

```
Nil \triangleq \{\langle \rangle \} The language containing only the "empty" sentence. 

L \& M \triangleq \{s \circ t : s \in L, t \in M \} All concatenations of sentences in L and M. 

L \mid M \triangleq L \cup M 

L^+ \triangleq L \mid L \& L \mid L \& L \& L \mid \ldots 

LET LL[n \in Nat] \triangleq \text{IF } n = 0 \text{ THEN } L 

ELSE LL[n-1] \mid LL[n-1] \& L 

IN UNION \{LL[n] : n \in Nat\} 

L^* \triangleq Nil \mid L^+ 

L ::= M \triangleq L = M 

Grammar \triangleq [\text{STRING} \rightarrow \text{SUBSET } Seq(\text{STRING})] 

LeastGrammar(P(\_)) \triangleq \text{The smallest grammar } G \text{ such that } P(G) \text{ is true.} 

CHOOSE G \in Grammar : \land P(G) 

\land \forall H \in Grammar : P(H) \Rightarrow \forall s \in \text{STRING} : G[s] \subseteq H[s]
```

Figure 11.4: The module BNFGrammars.

be specifying a computer architecture, or the semantics of a programming language. Let's suppose we are specifying the memory of an actual multiprocessor computer.

A modern processor performs multiple instructions concurrently. It can begin new memory operations before previous ones have been completed. The memory responds to a request as soon as it can; it need not respond to different requests in the order that they were issued.

A processor issues a request to a memory system by setting some register. We assume that each processor has a set of registers through which it communicates with the memory. Each register has three fields: an adr field that holds an address, a val field that holds a word of memory, and an op field that indicates what kind of operation, if any, is in progress. The processor can issue a command using a register whose op field equals "Free". It sets the op field to "Rd" or "Wr" to indicate the operation; it sets the adr field to the address of the memory word; and, for a write, it sets the val field to the value being written. (On a read, the processor can set the val field to any value.) The memory responds by setting the op field back to "Free" and, for a read, setting the val field to the value read. (The memory does not change the val field when responding to a write.)

Module RegisterInterface in Figure 11.5 on the next page contains some declarations and definitions for specifying the interface. It declares the constants Adr, Val, and Proc, which are the same as in the memory interface of Section 5.1, and the constant Reg, which is the set of registers. (More precisely, Reg is a set of register identifiers.) A processor has a separate register corresponding to each element of Reg. The variable regFile represents the processors' registers, regFile[p][r] being register r of processor p. The module also defines the sets of requests and register values, as well as a type invariant for regFile.

### 11.2.2 The Correctness Condition

Section 5.3 specifies what is called a linearizable memory. In a linearizable memory, a processor never has more than one outstanding request. The correctness condition for the memory can be stated as

The result of any execution is the same as if the operations of all the processors were executed in some sequential order, and each operation is executed between the request and the response.

The second clause, which requires the system to act as if each operation were executed between its request and its response, is both too weak and too strong for our specification. It's too weak because it says nothing about the execution order of two operations from the same processor unless one is issued after the other's response. For example, suppose a processor p issues a write and then a read to the same address. We want the read to obtain either the value p just wrote, or a value written by another processor—even if p issues the read before

```
MODULE RegisterInterface -
Constant Adr,
                          The set of memory addresses.
               Val,
                          The set of memory-word values.
              Proc,
                          The set of processors.
              Reg
                          The set of registers used by a processor.
VARIABLE reaFile
                          regFile[p][r] represents the contents of register r of processor p.
                   \triangleq [adr : Adr, val : Val, op : \{ \text{``Rd''} \}]
RdRequest
                   \stackrel{\triangle}{=} [adr : Adr, val : Val, op : \{ \text{"Wr"} \}]
WrRequest
FreeRegValue \triangleq [adr:Adr, val:Val, op:\{"Free"\}]
Request \stackrel{\triangle}{=} RdRequest \cup WrRequest The set of all possible requests.
RegValue \stackrel{\triangle}{=} Reguest \cup FreeRegValue The set of all possible register values.
RegFileTypeInvariant \stackrel{\triangle}{=} The type correctness invariant for regFile.
      regFile \in [Proc \rightarrow [Reg \rightarrow RegValue]]
```

**Figure 11.5:** A module for specifying a register interface to a memory.

receiving the response for the write. This isn't guaranteed by the condition. The second clause is too strong because it places unnecessary ordering constraints on operations issued by different processors. If operations A and B are issued by two different processors, then we don't need to require that A precedes B in the execution order just because B was requested after A's response.

We modify the second clause to require that the system act as if operations of each individual processor were executed in the order that they were issued, obtaining the condition

The result of any execution is the same as if the operations of all the processors were executed in some sequential order, and the operations of each individual processor appear in this sequence in the order in which the requests were issued.

In other words, we require that the values returned by the reads can be explained by some total ordering of the operation executions that is consistent with the order in which each processor issued its requests. There are a number of different ways of formalizing this condition; they differ in how bizarre the explanation may be. The differences can be described in terms of whether or not certain scenarios are permitted. In the scenario descriptions,  $Wr_p(a, v)$  represents a write operation of value v to address a by processor p, and  $Rd_p(a, v)$  represents a read of a by p that returns the value v.

The first decision we must make is whether all operations in an infinite behavior must be ordered, or if the ordering must exist only at each finite point during the behavior. Consider a scenario in which each of two processors writes its own value to the same address and then keeps reading that value forever:

```
Processor p: Wr_p(a, v1), Rd_p(a, v1), Rd_p(a, v1), Rd_p(a, v1), ...
Processor q: Wr_q(a, v2), Rd_q(a, v2), Rd_q(a, v2), Rd_q(a, v2), ...
```

At each point in the execution, we can explain the values returned by the reads with a total order in which all the operations of either processor precede all the operations of the other. However, there is no way to explain the entire infinite scenario with a single total order. In this scenario, neither processor ever sees the value written by the other. Since a multiprocessor memory is supposed to allow processors to communicate, we disallow this scenario.

The second decision we must make is whether the memory is allowed to predict the future. Consider this scenario:

```
Processor p: Wr_p(a, v1), Rd_p(a, v2)
Processor q: Wr_q(a, v2)
```

Here, q issues its write of v2 after p has obtained the result of its read. The scenario is explained by the ordering  $Wr_p(a,v1)$ ,  $Wr_q(a,v2)$ ,  $Rd_p(a,v2)$ . However, this is a bizarre explanation because, to return the value v2 for p's read, the memory had to predict that another processor would write v2 some time in the future. Since a real memory can't predict what requests will be issued in the future, such a behavior cannot be produced by a correct implementation. We can therefore rule out the scenario as unreasonable. Alternatively, since no correct implementation can produce it, there's no need to outlaw the scenario.

If we don't allow the memory to predict the future, then it must always be able to explain the values read in terms of the writes that have been issued so far. In this case, we have to decide whether the explanations must be stable. For example, suppose a scenario begins as follows:

```
Processor p: Wr_p(a1, v1), Rd_p(a1, v3)
Processor q: Wr_q(a2, v2), Wr_q(a1, v3)
```

At this point, the only explanation for p's read  $Rd_p(a1, v3)$  is that q's write  $Wr_q(a1, v3)$  preceded it, which implies that q's other write  $Wr_q(a2, v2)$  also preceded the read. Hence, if p now reads a2, it must obtain the value v2. But suppose the scenario continues as follows, with another processor r joining in:

```
Processor p: Wr_p(a1, v1), Rd_p(a1, v3), Rd_p(a2, v0)
Processor q: Wr_q(a2, v2), Wr_q(a1, v3)
Processor r: Wr_r(a1, v3)
```

We can explain this scenario with the following ordering of the operations:

$$Wr_p(a1, v1), Wr_r(a1, v3), Rd_p(a1, v3),$$
  
 $Rd_p(a2, v0), Wr_q(a2, v2), Wr_q(a1, v3)$ 

In these scenarios, values and addresses with different names are assumed to be different.

In this explanation, processor r provided the value of a1 read by p, and p read the initial value v0 of memory address a2. The explanation is bizarre because the write that provided the value of a1 to p was actually issued after the completion of p's read operation. But, because the explanation of that value changed in mid-execution, the system never predicted the existence of a write that had not yet occurred. When writing a specification, we must decide whether or not to allow such changes of the explanation.

# 11.2.3 A Serial Memory

We first specify a memory that cannot predict the future and cannot change its explanations. There seems to be no standard name for such a memory; I'll call it a *serial* memory.

Our informal correctness condition is in terms of the sequence of all operations that have ever been issued. There is a general method of formalizing such a condition that works for specifying many different kinds of systems. We add an internal variable opQ that records the history of the execution. For each processor p, the value of opQ[p] is a sequence whose  $i^{\text{th}}$  element, opQ[p][i], describes the  $i^{\text{th}}$  request issued by p, the response to that request (if it has been issued), and any other information about the operation needed to express the correctness condition. If necessary, we can also add other internal variables to record information not readily associated with individual requests.

For a system with the kind of register interface we are using, the next-state action has the form

```
(11.3) \lor \exists proc \in Proc, reg \in Reg :
\lor \exists req \in Request : IssueRequest(proc, req, reg)
\lor RespondToRequest(proc, reg)
\lor Internal
```

where the component actions are

```
IssueRequest(proc, req, reg)
```

The action with which processor proc issues a request req in register reg.

```
RespondToRequest(proc, reg)
```

The action with which the system responds to a request in processor proc's register reg.

Internal

An action that changes only the internal state.

Liveness properties are asserted by fairness conditions on the *RespondToRequest* and *Internal* actions.

A general trick for writing the specification is to choose the internal state so the safety part of the correctness condition can be expressed by the formula  $\Box P$  for some state predicate P. We guarantee that P is always true by letting P' be a conjunct of each action. I'll use this approach to specify the serial memory, taking for P a state predicate Serializable.

We want to require that the value returned by each read is explainable as the value written by some operation already issued, or as the initial value of the memory. Moreover, we don't want this explanation to change. We therefore add to the opQ entry for each completed read a source field that indicates where the value came from. This field is set by the RespondToRequest action.

We want all operations in an infinite behavior eventually to be ordered. This means that, for any two operations, the memory must eventually decide which one precedes the other—and it must stick to that decision. We introduce an internal variable opOrder that describes the ordering of operations to which the memory has already committed itself. An *Internal* step changes only opOrder, and it can only enlarge the ordering.

The predicate Serializable used to specify the safety part of the correctness condition describes what it means for opOrder to be a correct explanation. It asserts that there is some consistent total ordering of the operations that satisfies the following conditions:

- It extends op Order.
- It orders all operations from the same processor in the order that they
  were issued.
- It orders operations so that the source of any read is the latest write to the same address that precedes the read, and is the initial value iff there is no such write.

We now translate this informal sketch of the specification into TLA<sup>+</sup>. We first choose the types of the variables opQ and opOrder. To do this, we define a set opId of values that identify the operations that have been issued. An operation is identified by a pair  $\langle p, i \rangle$  where p is a processor and i is a position in the sequence opQ[p]. (The set of all such positions i is DOMAIN opQ[p].) We let the corresponding element of opId be the record with proc field p and idx field i. Writing the set of all such records is a bit tricky because the possible values of the idx field depend on the proc field. We define opId to be a subset of the set of records whose idx field can be any value:

```
opId \triangleq \{oiv \in [proc : Proc, idx : Nat] : oiv.idx \in domain opQ[oiv.proc]\}
```

For convenience, we define opIdQ(oi) to be the value of the opQ entry identified by an element oi of opId:

$$opIdQ(oi) \stackrel{\triangle}{=} opQ[oi.proc][oi.idx]$$

The source of a value need not be an operation; it can also be the initial contents of the memory. The latter possibility is represented by letting the *source* field of the opQ entry have the special value InitWr. We then let opQ be an element of  $[Proc \rightarrow Seq(opVal)]$ , where opVal is the union of three sets:

[req:Request, reg:Reg]

Represents an active request in the register of the requesting processor indicated by the *reg* field.

 $[req: WrRequest, reg: \{Done\}]$ 

Represents a completed write request, where *Done* is a special value that is not a register.

 $[req:RdRequest,\ reg:\{Done\},\ source:opId \cup \{InitWr\}]$ 

Represents a completed read request whose value came from the operation indicated by the *source* field, or from the initial value of the memory location if the *source* field equals InitWr.

Note that opId and opVal are state functions whose values depend upon the value of the variable opQ.

We need to specify the initial contents of memory. A program generally cannot assume anything about the memory's initial contents, except that every address does contain a value in Val. So, the initial contents of memory can be any element of  $[Adr \rightarrow Val]$ . We declare an "internal" constant InitMem, whose value is the memory's initial contents. In the final specification, InitMem will be hidden along with the internal variables opQ and opOrder. We hide a constant with ordinary existential quantification  $\exists$ . The requirement that InitMem is a function from addresses to values could be made part of the initial predicate, but it's more natural to express it in the quantifier. The final specification will therefore have the form

$$\exists InitMem \in [Adr \rightarrow Val] : \exists opQ, opOrder : \dots$$

For later use, we define goodSource(oi) to be the set of plausible values for the source of a read operation oi in opId. A plausible value is either InitWr or a write to the same address that oi reads. It will be an invariant of the specification that the source of any completed read operation oi is an element of goodSource(oi). Moreover, the value returned by a completed read operation must come from its source. If the source is InitWr, then the value must come from InitMem; otherwise, it must come from the source request's val field. To express this formally, observe that the opQ entries only of completed reads have a source field. Since a record has a source field iff the string "source" is in its domain, we can write this invariant as

The sets Request, WrRequest, and RdRequest are defined in module RegisterInterface on page 186.

Section 5.2 on page 48 explains that a record is a function whose domain is a set of strings.

```
 (11.4) \ \forall \ oi \in opId: \\ (\text{"source"} \in \text{DOMAIN } opIdQ(oi)) \Rightarrow \\ \land \ opIdQ(oi).source \in goodSource(oi) \\ \land \ opIdQ(oi).req.val = \text{IF } \ opIdQ(oi).source = InitWr \\ \text{THEN } \ InitMem[opIdQ(oi).req.adr] \\ \text{ELSE } \ opIdQ(opIdQ(oi).source).req.val
```

We now choose the type of opOrder. We usually denote an ordering relation by an operator such as  $\prec$ , writing  $A \prec B$  to mean that A precedes B. However, the value of a variable cannot be an operator. So, we must represent an ordering relation as a set or a function. Mathematicians usually describe a relation  $\prec$  on a set S as a set R of ordered pairs of elements in S, with  $\langle A, B \rangle$  in R iff  $A \prec B$ . So, we let opOrder be a subset of  $opId \times opId$ , where  $\langle oi, oj \rangle \in opOrder$  means that oi precedes oj.

The difference between operators and functions is discussed in Section 6.4 on page 69.

Our internal state is redundant because, if register r of processor p contains an uncompleted operation, then there is an opQ entry that points to the register and contains the same request. This redundancy means that the following relations among the variables are invariants of the specification:

- If an *opQ* entry's *reg* field is not equal to *Done*, then it denotes a register whose contents is the entry's *reg* field.
- The number of opQ entries pointing to a register equals 1 if the register contains an active operation, otherwise it equals 0.

In the specification, we combine this condition, formula (11.4), and the type invariant into a single state predicate *DataInvariant*.

Having chosen the types of the variables, we can now define the initial predicate Init and the predicate Serializable. The definition of Init is easy. We define Serializable in terms of totalOpOrder, the set of all total orders of opId. A relation  $\prec$  is a total order of opId iff it satisfies the following three conditions, for any oi, oj, and ok in opId:

```
Totality: Either oi = oj, oi \prec oj, or oj \prec oi.
Transitivity: oi \prec oj and oj \prec ok imply oi \prec ok.
Irreflexivity: oi \not\prec oi.
```

The predicate Serializable asserts that there is a total order of opId satisfying the three conditions on page 189. We can express this formally as the assertion that there exists an R in totalOpOrder satisfying

We allow each step to extend opOrder to any relation on opId that satisfies Serializable. We do this by letting every subaction of the next-state action specify opOrder' with the conjunct UpdateOpOrder, defined by

$$UpdateOpOrder \triangleq \land opOrder' \subseteq (opId' \times opId') \\ \land opOrder \subseteq opOrder' \\ \land Serializable'$$

The next-state action has the generic form of formula (11.3) on page 188. We split the RespondToRequest action into the disjunction of separate RespondToWr and RespondToRd actions that represent responding to writes and reads, respectively. RespondToRd is the most complicated of the next-state action's subactions, so let's examine its definition. The definition has the form

```
\begin{array}{lll} RespondToRd(proc,\ reg) & \stackrel{\triangle}{=} \\ \text{ Let } \ req & \stackrel{\triangle}{=} \ regFile[proc][reg] \\ & idx & \stackrel{\triangle}{=} \ \text{ Choose } i \in \text{domain } opQ[proc]:\ opQ[proc][i].reg = reg \\ \text{ in } \ \dots \end{array}
```

This defines req to be the request in the register and idx to be an element in the domain of opQ[proc] such that opQ[proc][idx].reg equals reg. If the register is not free, then there is exactly one such value idx; and opQ[proc][idx].reg, the  $idx^{th}$  request issued by proc, equals reg. (We don't care what idx equals if the register is free.) The IN expression begins with the enabling condition

```
\land req.op = "Rd"
```

which asserts that the register is not free and it contains a read request. The next conjunct of the IN expression is

```
 \land \exists \mathit{src} \in \mathit{goodSource}([\mathit{proc} \mapsto \mathit{proc}, \mathit{idx} \mapsto \mathit{idx}]) : \\ \texttt{Let} \ \mathit{val} \ \stackrel{\triangle}{=} \ \texttt{If} \ \mathit{src} = \mathit{InitWr} \ \texttt{Then} \ \mathit{InitMem[req.adr]} \\ \texttt{Else} \ \mathit{opIdQ(src).req.val} \\ \texttt{In} \ \ldots
```

It asserts the existence of a value src, which will be the source of the value returned by the read; and it defines val to be that value. If the source is the initial contents of memory, then the value is obtained from InitMem; otherwise,

it is obtained from the source request's val field. The inner IN expression has two conjuncts that specify the values of regFile' and opQ'. The first conjunct asserts that the register's val field is set to val and its op field is set to "Free", indicating that the register is made free.

The second conjunct of the inner IN expression describes the new value of opQ. Only the  $idx^{th}$  element of opQ[proc] is changed. It is set to a record whose req field is the same as the original request req, except that its val field is equal to val; whose req field equals Done; and whose source field equals src.

```
 \land opQ' = [opQ \text{ except} \\ ![proc][idx] = [req \mapsto [req \text{ except } !.val = val], \\ reg \mapsto Done, \\ source \mapsto src]]
```

Finally, the outer IN clause ends with the conjunct

```
\land UpdateOpOrder
```

that determines the value of opOrder'. It also implicitly determines the possible choices of the source of the read—that is, the value of opQ'[proc][idx].source. For some choices of this value allowed by the second outer conjunct, there will be no value of opOrder' satisfying UpdateOpOrder. The conjunct UpdateOpOrder rules out those choices for the source.

The definitions of the other subactions IssueRequest, RespondToWr, and Internal of the next-state action are simpler, and I won't explain them.

Having finished the initial predicate and the next-state action, we must determine the liveness conditions. The first condition is that the memory must eventually respond to every operation. The response to a request in register reg of processor proc is produced by a RespondToWr(proc, reg) or RespondToRd(proc, reg) action. So, the obvious way to express this condition is

```
\forall \ proc \in Proc, \ reg \in Reg : \\ \mathrm{WF}_{\langle ... \rangle}(RespondToWr(proc, \ reg) \ \lor \ RespondToRd(proc, \ reg))
```

For this fairness condition to imply that the response is eventually issued, a RespondToWr(proc, reg) or RespondToRd(proc, reg) step must be enabled whenever there is an uncompleted operation in proc's register reg. It isn't completely obvious that a RespondToRd(proc, reg) step is enabled when there is a read operation in the register, since the step is enabled only if there exist a source for the read and a value of opOrder' that satisfy Serializable'. The required source and value do exist because Serializable, which holds in the first

state of the step, implies the existence of a correct total order of all the operations; this order can be used to choose a source and a relation *opOrder'* that satisfy *Serializability'*.

The second liveness condition asserts that the memory must eventually commit to an ordering for every pair of operations. It is expressed as a fairness condition, for every pair of distinct operations oi and oj in opId, on an Internal action that makes oi either precede or follow oj in the order opOrder'. A first attempt at this condition is

```
(11.5) \forall oi, oj \in opId :
(oi \neq oj) \Rightarrow \operatorname{WF}_{\langle ... \rangle}(\land Internal \land (\langle oi, oj \rangle \in opOrder') \lor (\langle oj, oi \rangle \in opOrder'))
```

However, this isn't correct. In general, a formula  $\forall x \in S : F$  is equivalent to  $\forall x : (x \in S) \Rightarrow F$ . Hence, (11.5) is equivalent to the assertion that the following formula holds, for all constant values oi and oj:

$$(oi \in opId) \land (oj \in opId) \Rightarrow$$

$$\begin{pmatrix} (oi \neq oj) \Rightarrow \\ WF_{\langle ... \rangle} (\land Internal \\ \land (\langle oi, oj \rangle \in opOrder') \lor (\langle oj, oi \rangle \in opOrder')) \end{pmatrix}$$

In a temporal formula, a predicate with no temporal operators is an assertion about the initial state. Hence, (11.5) asserts that the fairness condition is true for all pairs of distinct values oi and oj in the initial value of opId. But opId is initially empty, so this condition is vacuously true. Hence, (11.5) is trivially implied by the initial predicate. We must instead assert fairness for the action

(11.6) 
$$\land (oi \in opId) \land (oj \in opId)$$
  
  $\land Internal$   
  $\land (\langle oi, oj \rangle \in opOrder') \lor (\langle oj, oi \rangle \in opOrder'))$ 

for all distinct values oi and oj. It suffices to assert this only for oi and oj of the right type. Since it's best to use bounded quantifiers whenever possible, let's write this condition as

```
\begin{split} \forall \, oi, \, oj \in [proc: Proc, \, idx: Nat] \, : & \quad \text{All operations are eventually ordered.} \\ (\, oi \neq oj) \, \Rightarrow \, \text{WF}_{\langle \dots \rangle}( \wedge \, (oi \in opId) \wedge (oj \in opId) \\ & \quad \wedge \, Internal \\ & \quad \wedge \, (\langle \, oi, \, oj \, \rangle \in opOrder') \, \vee \, (\langle \, oj, \, oi \, \rangle \in opOrder')) \end{split}
```

For this formula to imply that any two operations are eventually ordered by opOrder, action (11.6) must be enabled if oi and oj are unordered operations in opId. It is, because Serializable is always enabled, so it is always possible to extend opOrder to a total order of all issued operations.

The complete inner specification, with InitMem, opQ, and opOrder visible, is in module InnerSerial on pages 196–198. I have made two minor modifications to allow the specification to be checked by the TLC model checker. (Chapter 14 describes TLC and explains why these changes are needed.) Instead of the definition of opId given on page 189, the specification uses the equivalent definition

$$opId \stackrel{\Delta}{=} \text{UNION } \{ [proc: p, idx: \text{DOMAIN } opQ[p]]: p \in Proc \}$$

In the definition of *UpdateOpOrder*, the first conjunct is changed from

$$opOrder' \subseteq opId' \times opId'$$

to the equivalent

$$opOrder' \in SUBSET (opId' \times opId')$$

For TLC's benefit, I also ordered the conjuncts of all actions so UpdateOpOrder follows the "assignment of a value to" opQ'. This resulted in the UNCHANGED conjunct not being the last one in action Internal.

The complete specification is written, as usual, with a parametrized instantiation of InnerSerial to hide the constant InitMem and the variables opQ and opOrder:

```
EXTENDS RegisterInterface

Inner(InitMem, opQ, opOrder) \triangleq Instance InnerSerial

Spec \triangleq \exists InitMem \in [Adr \rightarrow Val]:
\exists opQ, opOrder: Inner(InitMem, opQ, opOrder)! Spec
```

# 11.2.4 A Sequentially Consistent Memory

The serial memory specification does not allow the memory to predict future requests. We now remove this restriction and specify what is called a *sequentially consistent* memory. The freedom to predict the future can't be used by any real implementation,<sup>4</sup> so there's little practical difference between a serial and a sequentially consistent memory. However, the sequentially consistent memory has a simpler specification. This specification is surprising and instructive.

The next-state action of the sequential memory specification has the same structure as that of the serial memory specification, with actions *IssueRequest*,

<sup>&</sup>lt;sup>4</sup>The freedom to change explanations, which a sequentially consistent memory allows, could conceivably be used to permit a more efficient implementation, but it's not easy to see how.

```
- Module InnerSerial -
EXTENDS RegisterInterface, Naturals, Sequences, FiniteSets
CONSTANT InitMem The initial contents of memory, which will be an element of [Proc \rightarrow Adr].
                          opQ[p][i] is the i^{th} operation issued by processor p.
VARIABLE opQ.
             opOrder The order of operations, which is a subset of opId \times opId. (opId is defined below).
opId \stackrel{\triangle}{=} UNION \{ [proc : \{p\}, idx : DOMAIN opQ[p]] : p \in Proc \}
                                                                                    [proc \mapsto p, idx \mapsto i] identifies
                                                                                    operation i of processor p.
opIdQ(oi) \stackrel{\triangle}{=} opQ[oi.proc][oi.idx]
InitWr \stackrel{\triangle}{=} CHOOSE \ v : v \notin [proc : Proc, idx : Nat] The source for an initial memory value.
Done \stackrel{\triangle}{=} CHOOSE v:v\notin Reg The reg field value for a completed operation.
op Val \stackrel{\triangle}{=} Possible values of <math>op Q[p][i].
      [req : Request, req : Req]
                                                                                An active request using register reg.
  \cup [req : WrRequest, req : {Done}]
                                                                                A completed write.
  \cup [req: RdRequest, req: {Done}, source: opId \cup {InitWr}] A completed read of source value.
goodSource(oi) \triangleq
   \{InitWr\} \cup \{o \in opId : \land opIdQ(o).req.op = "Wr"\}
                                 \land opIdQ(o).req.adr = opIdQ(oi).req.adr
DataInvariant \;\; \stackrel{\triangle}{=} \;\;
  \land RegFileTypeInvariant
                                          Simple type invariants for regFile,
                                             opQ, and
  \land opQ \in [Proc \rightarrow Seq(opVal)]
                                             opOrder.
  \land opOrder \subseteq (opId \times opId)
  \land \forall oi \in opId:
        \land ("source" \in DOMAIN opIdQ(oi)) \Rightarrow
                                                              The source of any completed read is either InitWr
                                                              or a write operation to the same address.
              \land opIdQ(oi).source \in goodSource(oi)
              \land opIdQ(oi).reg.val = IF opIdQ(oi).source = InitWr
                                                                                             A read's value comes
                                                                                             from its source.
                                            THEN InitMem[opIdQ(oi).reg.adr]
                                            ELSE opIdQ(opIdQ(oi).source).req.val
        \land (opIdQ(oi).reg \neq Done) \Rightarrow opQ correctly describes the register contents.
              (opIdQ(oi).req = regFile[oi.proc][opIdQ(oi).reg])
  \land \forall p \in Proc, r \in Reg: Only nonfree registers have corresponding opQ entries.
        Cardinality(\{i \in DOMAIN \ op Q[p] : op Q[p][i].reg = r\}) =
           IF regFile[p][r].op = "Free" THEN 0 ELSE 1
```

Figure 11.6a: Module *InnerSerial* (beginning).

```
Init \stackrel{\triangle}{=}
             The initial predicate.
   \land regFile \in [Proc \rightarrow [Reg \rightarrow FreeRegValue]] Every register is free.
   \land opQ = [p \in Proc \mapsto \langle \rangle]
                                                                 There are no operations in opQ.
   \land opOrder = \{\}
                                                                 The order relation op Order is empty.
totalOpOrder \stackrel{\triangle}{=} The set of all total orders on the set opId.
   \{R \in \text{SUBSET} (opId \times opId) :
      \land \ \forall \ oi, \ oj \in opId \ : \ (oi = oj) \ \lor \ (\langle \ oi, \ oj \ \rangle \in R) \ \lor \ (\langle \ oj, \ oi \ \rangle \in R)
      \land \forall oi, oj, ok \in opId : (\langle oi, oj \rangle \in R) \land (\langle oj, ok \rangle \in R) \Rightarrow (\langle oi, ok \rangle \in R)
      \land \forall oi \in opId : \langle oi, oi \rangle \notin R \}
Serializable \triangleq
                                    Asserts that there exists a total order R of all operations that extends
                                    opOrder, orders the operations of each processor correctly, and makes the
   \exists R \in totalOpOrder :
                                    source of each read the most recent write to the address.
      \land opOrder \subseteq R
      \land \forall oi, oj \in opId : (oi.proc = oj.proc) \land (oi.idx < oj.idx) \Rightarrow (\langle oi, oj \rangle \in R)
      \land \forall oi \in opId : ("source" \in DOMAIN opIdQ(oi)) \Rightarrow
                               \neg (\exists oj \in goodSource(oi) :
                                      \land \langle oj, oi \rangle \in R
                                      \land (opIdQ(oi).source \neq InitWr) \Rightarrow (\langle opIdQ(oi).source, oj \rangle \in R))
UpdateOpOrder \triangleq
                                                         An action that chooses the new value of opOrder, allowing
                                                         it to be any relation that equals or extends the current value
   \land opOrder' \in SUBSET (opId' \times opId')
                                                         of opOrder and satisfies Serializable. This action is used in
   \land opOrder \subseteq opOrder'
                                                         defining the subactions of the next-state action.
   \land Serializable'
IssueRequest(proc, req, req) \stackrel{\triangle}{=} Processor proc issues request req in register reg.
   \land regFile[proc][reg].op = "Free" The register must be free.
   \land regFile' = [regFile \ EXCEPT \ ![proc][reg] = req] Put the request in the register.
   \land opQ' = [opQ \text{ EXCEPT }![proc] = Append(@, [req \mapsto req, req \mapsto reg])] Add request to opQ[proc].
   \land UpdateOpOrder
Respond To Wr(proc, reg) \stackrel{\triangle}{=} The memory responds to a write request in processor proc's register reg.
   \land regFile[proc][reg].op = "Wr" The register must contain an active write request.
   \land regFile' = [regFile \ EXCEPT \ ![proc][reg].op = "Free"] The register is freed.
   \land LET idx \stackrel{\triangle}{=} CHOOSE i \in \text{DOMAIN } opQ[proc]: opQ[proc][i].reg = reg The appropriate opQ
                                                                                                        entry is updated.
          opQ' = [opQ \text{ EXCEPT } ![proc][idx].reg = Done]
   \land UpdateOpOrder \quad opOrder \text{ is updated.}
```

Figure 11.6b: Module InnerSerial (middle).

```
RespondToRd(proc, reg) \stackrel{\Delta}{=} The memory responds to a read request in processor proc's register reg.
   LET req \stackrel{\triangle}{=} regFile[proc][reg] proc's register reg contains the request req, which is in opQ[proc][idx].
          idx \stackrel{\triangle}{=} \text{CHOOSE } i \in \text{DOMAIN } opQ[proc] : opQ[proc][i].reg = reg
        \land req.op = \text{``Rd''} The register must contain an active read request.
          \land \exists src \in goodSource([proc \mapsto proc, idx \mapsto idx]): The read obtains its value from a source src.
                Let val \stackrel{\triangle}{=} \text{ if } src = InitWr \text{ then } InitMem[req.adr]
                                                                                                 The value returned by
                                                           ELSE opIdQ(src).req.val
                                                                                                 the read.
                     \land regFile' = [regFile \ EXCEPT \ ![proc][reg].val = val,
                                                                                                        Set register's val field,
                                                                ![proc][reg].op = "Free"] and free the register.
                       \land opQ' = [opQ \text{ EXCEPT} \quad opQ[proc][idx] \text{ is updated appropriately.}
                                          ![proc][idx] = [req]
                                                                        \mapsto [req EXCEPT !.val = val],
                                                                        \mapsto Done,
                                                              source \mapsto src
          \land UpdateOpOrder \quad opOrder \text{ is updated.}
Internal \stackrel{\Delta}{=} \land UNCHANGED \langle regFile, opQ \rangle
                   \land UpdateOpOrder
Next \stackrel{\Delta}{=} The next-state action.
   \lor \exists proc \in Proc, reg \in Reg : \lor \exists reg \in Reguest : IssueReguest(proc, reg, reg)
                                           \vee RespondToRd(proc, reg)
                                           \vee RespondToWr(proc, reg)
   \vee Internal
Spec \triangleq
              The complete internal specification.
   \land Init
  \wedge \Box [Next]_{\langle reqFile, opQ, opOrder \rangle}
   \land \forall proc \in Proc, reg \in Reg: The memory eventually responds to every request.
         WF_{(regFile, opQ, opOrder)}(RespondToWr(proc, reg) \lor RespondToRd(proc, reg))
   \land \forall oi, oj \in [proc: Proc, idx: Nat]: All operations are eventually ordered.
         (\mathit{oi} \neq \mathit{oj}) \, \Rightarrow \, \mathrm{WF}_{\langle \mathit{regFile}, \mathit{opQ}, \mathit{opOrder} \rangle} (\land \, (\mathit{oi} \in \mathit{opId}) \land (\mathit{oj} \in \mathit{opId})
                                                             \land (\langle oi, oj \rangle \in opOrder') \lor (\langle oj, oi \rangle \in opOrder'))
THEOREM Spec \Rightarrow \Box(DataInvariant \land Serializable)
```

Figure 11.6c: Module InnerSerial (end).

Respond ToRd, Respond ToWr, and Internal. Like the serial memory specification, it has an internal variable opQ to which the IssueRequest operation appends an entry with req (request) and reg (register) fields. However, an operation does not remain forever in opQ. Instead, an Internal step removes it after it has been completed. The specification has a second internal variable mem that represents the contents of a memory—that is, the value of mem is a function from Adr to Val. The value of mem is changed only by an Internal action that removes a write from opQ.

Recall that the correctness condition has two requirements:

- 1. There is a sequential execution order of all the operations that explains the values returned by reads.
- 2. This execution order is consistent with the order in which operations are issued by each individual processor.

The order in which operations are removed from opQ is an explanatory execution order that satisfies requirement 1 if the *Internal* action satisfies these properties:

- When a write of value val to address adr is removed from opQ, the value of mem[adr] is set to val.
- A read of address adr that returned a value val can be removed from opQ only if mem[adr] = val.

Requirement 2 is satisfied if operations issued by processor p are appended by the *IssueRequest* action to the tail of opQ[p], and are removed by the *Internal* action only from the head of opQ[p].

We have now determined what the IssueRequest and Internal actions should do. The RespondToWr action is obvious; it's essentially the same as in the serial memory specification. The problem is the RespondToRd action. How can we define it so that the value returned by a read is one that mem will contain when the Internal action has to remove the read from opQ? The answer is surprisingly simple: we allow the read to return any value. If the read were to return a bad value—for example, one that is never written—then the Internal action would never be able to remove the read from opQ. We rule out that possibility with a liveness condition requiring that every operation in opQ eventually be removed. This makes it easy to write the Internal action. The only remaining problem is expressing the liveness condition.

To guarantee that every operation is eventually removed from opQ, it suffices to guarantee that, for every processor proc, the operation at the head of opQ[proc] is eventually removed. The desired liveness condition can therefore be expressed as

 $\forall proc \in Proc : WF_{\langle ... \rangle}(RemoveOp(proc))$ 

where RemoveOp(proc) is an action that unconditionally removes the operation from the head of opQ[proc]. For convenience, we let the RemoveOp(proc) action also update mem. We then define a separate action Internal(proc) for each processor proc. It conjoins to RemoveOp(proc) the following enabling condition, which asserts that if the operation being removed is a read, then it has returned the correct value:

```
(Head(opQ[proc]).req.op = \text{``Rd''}) \Rightarrow (mem[Head(opQ[proc]).req.adr] = Head(opQ[proc]).req.val)
```

The complete internal specification, with the variables opQ and mem visible, appears in module InnerSequential on the following two pages. At this point, you should have no trouble understanding it. You should also have no trouble writing a module that instantiates InnerSequential and hides the internal variables opQ and mem to produce the final specification, so I won't bother doing it for you.

## 11.2.5 The Memory Specifications Considered

Almost every specification we write admits a direct implementation, based on the initial predicate and next-state action. Such an implementation may be completely impractical, but it is theoretically possible. It's easy to implement the linearizable memory with a single central memory. A direct implementation of the serial memory would require maintaining queues of all operations issued thus far, and a computationally infeasible search for possible total orderings. But, in theory, it's easy.

Our specification of a sequentially consistent memory cannot be implemented directly. A direct implementation would have to guess the correct value to return on a read, which is impossible. The specification is not directly implementable because it is not machine closed. As explained in Section 8.9.2 on page 111, a non-machine-closed specification is one in which a direct implementation can "paint itself into a corner," reaching a point at which it is no longer possible to satisfy the specification. Any finite scenario of memory operations can be produced by a behavior satisfying the sequentially consistent memory's initial predicate and next-state action—namely, a behavior that contains no *Internal* steps. However, not every finite scenario can be extended to one that is explainable by a sequential execution. For example, no scenario that begins as follows is possible in a two-processor system:

Processor  $p: Wr_p(a1, v1), Rd_p(a1, v2), Wr_p(a2, v2)$ Processor  $q: Wr_q(a2, v1), Rd_q(a2, v2), Wr_q(a1, v2)$  This notation for describing scenarios was introduced on page 186.

Here's why:

```
— Module InnerSequential
EXTENDS RegisterInterface, Naturals, Sequences, FiniteSets
VARIABLE opQ, opQ[p][i] is the i<sup>th</sup> operation issued by processor p.
             mem
                     An internal memory.
Done \stackrel{\triangle}{=} CHOOSE \ v : v \notin Reg The reg field value for a completed operation.
DataInvariant \triangleq
  \land \ RegFileTypeInvariant
                                                                                      Simple type invariants for regFile,
                                                                                         opQ, and
  \land opQ \in [Proc \rightarrow Seq([reg : Reguest, reg : Reg \cup \{Done\}])]
                                                                                         mem.
  \land mem \in [Adr \rightarrow Val]
  \land \forall p \in Proc, r \in Reg: Only nonfree registers have corresponding opQ entries.
            Cardinality(\{i \in DOMAIN \ op \ Q[p] : op \ Q[p][i].reg = r\}) =
              IF regFile[p][r].op = "Free" THEN 0 ELSE 1
Init \stackrel{\triangle}{=} The initial predicate.
  \land regFile \in [Proc \rightarrow [Reg \rightarrow FreeRegValue]] Every register is free.
  \land opQ = [p \in Proc \mapsto \langle \rangle]
                                                            There are no operations in opQ.
  \land mem \in [Adr \rightarrow Val]
                                                            The internal memory can have any initial contents.
IssueRequest(proc, req, reg) \stackrel{\Delta}{=} Processor proc issues request req in register reg.
  \land regFile[proc][reg].op = "Free"
                                                                                              The register must be free.
  \land regFile' = [regFile \ EXCEPT \ ![proc][reg] = req]
                                                                                              Put request in register.
  \land opQ' = [opQ \text{ EXCEPT }![proc] = Append(@, [req \mapsto req, req \mapsto reg])] Add request to opQ[proc].
  \land UNCHANGED mem
RespondToRd(proc, req) \stackrel{\triangle}{=} The memory responds to a read request in processor proc's register req.
   \land \ \mathit{regFile}[\mathit{proc}][\mathit{reg}].\mathit{op} = \text{``Rd"} \quad \text{The register must contain an active read request.} 
  \wedge \exists val \in Val :
                        val is the value returned.
        \land regFile' = [regFile \ EXCEPT \ ![proc][reg].val = val,
                                                                                  Set the register's val field,
                                              ![proc][reg].op = "Free"] and free the register.
        \wedge opQ' = \text{LET } idx \stackrel{\Delta}{=} opQ[proc][idx] \text{ contains the request in register } reg.
                               CHOOSE i \in DOMAIN \ op Q[proc] : op Q[proc][i].reg = reg
                            [opQ \ EXCEPT \ ![proc][idx].req.val = val,
                                                                                      Set opQ[proc][idx]'s val field to
                                                                       = Done | val and its reg field to Done.
                                               ![proc][idx].req
  \land UNCHANGED mem
```

Figure 11.7a: Module InnerSequential (beginning).

```
RespondToWr(proc, reg) \stackrel{\Delta}{=} The memory responds to a write request in processor proc's register reg.
  \land regFile[proc][reg].op = "Wr" The register must contain an active write request.
  \land regFile' = [regFile \ EXCEPT \ ![proc][reg].op = "Free"] Free the register.
  \wedge LET idx \stackrel{\triangle}{=} \text{CHOOSE } i \in \text{DOMAIN } opQ[proc] : opQ[proc][i].req = req Update the appropri-
                                                                                            ate opQ entry.
     IN opQ' = [opQ \text{ EXCEPT } ![proc][idx].reg = Done]
  ∧ UNCHANGED mem
RemoveOp(proc) \stackrel{\Delta}{=} Unconditionally remove the operation at the head of <math>opQ[proc] and update mem.
  \land opQ[proc] \neq \langle \rangle opQ[proc] must be nonempty.
  \land Head(opQ[proc]).req = Done The operation must have been completed.
  \land mem' = IF Head(opQ[proc]).req.op = "Rd"
                                                                                   Leave mem unchanged for a
                                                                                   read operation, update it for
                  THEN mem
                                                                                   a write operation.
                  ELSE [mem\ EXCEPT\ ![Head(opQ[proc]).reg.adr] =
                                               Head(opQ[proc]).req.val]
  \land opQ' = [opQ \text{ EXCEPT }![proc] = Tail(@)] Remove the operation from opQ[proc].
  \land UNCHANGED regFile No register is changed.
Internal(proc) \triangleq
                                Remove the operation at the head of opQ[proc]. But if it's a read,
                                only do so if it returned the value now in mem.
  \land RemoveOp(proc)
  \land (Head(opQ[proc]).req.op = "Rd") \Rightarrow
        (mem[Head(opQ[proc]).req.adr] = Head(opQ[proc]).req.val)
Next \stackrel{\triangle}{=} The next-state action.
  \exists proc \in Proc : \lor \exists reg \in Reg : \lor \exists reg \in Request : IssueRequest(proc, reg, reg)
                                         \vee RespondToRd(proc, reg)
                                         \vee RespondToWr(proc, reg)
                      \vee Internal(proc)
Spec \stackrel{\triangle}{=} \wedge Init
            \wedge \Box [Next]_{\langle reaFile, opQ, mem \rangle}
            \land \forall proc \in Proc, reg \in Reg: The memory eventually responds to every request.
                 WF_{\langle reqFile, opQ, mem \rangle}(RespondToWr(proc, reg) \lor RespondToRd(proc, reg))
            \land \forall proc \in Proc : Every operation is eventually removed from opQ.
                 WF_{\langle reqFile, opQ, mem \rangle}(RemoveOp(proc))
Theorem Spec \Rightarrow \Box DataInvariant
```

Figure 11.7b: Module InnerSequential (end).

```
Wr_q(a1,v2) precedes Rd_p(a1,v2) This is the only explanation of the value read by p. precedes Wr_p(a2,v2) By the order in which operations are issued. precedes Rd_q(a2,v2) This is the only explanation of the value read by q. precedes Wr_q(a1,v2) By the order in which operations are issued.
```

Hence q's write of a1 must precede itself, which is impossible.

As mentioned in Section 8.9.2, a specification is machine closed if the liveness property is the conjunction of fairness properties for actions that imply the next-state action. The sequential memory specification asserts weak fairness of RemoveOp(proc), for processors proc, and RemoveOp(proc) does not imply the next-state action. (The next-state action does not allow a RemoveOp(proc) step that removes from opQ[proc] a read that has returned the wrong value.)

Very high-level system specifications, such as our memory specifications, are subtle. It's easy to get them wrong. The approach we used in the serial memory specification—namely, writing conditions on the history of all operations—is dangerous. It's easy to forget some conditions. A non-machine-closed specification can occasionally be the simplest way to express what you want so say.

# Part III The Tools

# Chapter 12

# The Syntactic Analyzer

The Syntactic Analyzer is a Java program, written by Jean-Charles Grégoire and David Jefferson, that parses a TLA<sup>+</sup> specification and checks it for errors. The analyzer also serves as a front end for other tools, such as TLC (see Chapter 14). It is available from the TLA Web page.

You will probably run the analyzer by typing the command

program\_name option spec\_file

where

 $spec\_file$  is the name of the file containing the TLA<sup>+</sup> specification. Each module named M that appears in the specification (except for submodules) must be in a separate file named M.tla. The extension .tla may be omitted from  $spec\_file$ .

option is either empty or consists of one of the following two options:

- -s Causes the analyzer to check only for syntactic errors and not for semantic errors. (These two classes of error are explained below.) You can use this option to find syntax errors when you begin writing a specification.
- -d Causes the analyzer to enter debugging mode after checking the specification. In this mode, you can examine the specification's structure—for example, finding out where it thinks a particular identifier is defined or declared. The documentation that comes with the analyzer explains how to do this.

The rest of this brief chapter provides some hints for what to do when the Syntactic Analyzer reports an error.

The errors that the analyzer detects fall into two separate classes, which are usually called *syntactic* and *semantic* errors. A syntactic error is one that makes the specification grammatically incorrect, meaning that it violates either the BNF grammar or the precedence and alignment rules, described in Chapter 15. A semantic error is one that violates the legality conditions mentioned in Chapter 17. The term *semantic error* is misleading, because it suggests an error that makes a specification have the wrong meaning. All errors found by the analyzer are ones that make the specification illegal—that is, not syntactically well-formed—and hence make it have no meaning at all.

The analyzer reads the file sequentially, starting from the beginning, and it reports a syntax error if and when it reaches a point at which it becomes impossible for any continuation to produce a grammatically correct specification. For example, if we omitted the colon after  $\exists req \in MReq$  in the definition of Req from module InternalMemory on page 52, we would get

```
Req(p) \triangleq \land ctl[p] = \text{"rdy"}
\land \exists req \in MReq \land Send(p, req, memInt, memInt')
\land buf' = [buf \text{ except } ![p] = req]
\land ctl' = [ctl \text{ except } ![p] = \text{"busy"}]
\land \text{ unchanged } mem
```

This would cause the analyzer to print something like

```
***Parse Error***
Encountered "/\" at line 19, column 11
```

Line 19, column 11 is the position of the  $\wedge$  that begins the last line of the definition (right before the UNCHANGED). Until then, the analyzer thought it was parsing a quantified expression that began

```
\exists reg \in (MReg \land Send(p, reg, memInt, memInt') \land buf' = \dots
```

(Such an expression is silly, having the form  $\exists req \in p : \dots$  where p is a Boolean, but it's legal.) The analyzer was interpreting each of these  $\land$  symbols as an infix operator. However, interpreting the last  $\land$  of this definition (at line 19, column 11) as an infix operator would violate the alignment rules for the outer conjunction list, so the analyzer reported an error.

As this example suggests, the analyzer may discover a syntax error far past the actual mistake. To help you locate the problem, it prints out a trace of where it was in the parse tree when it found the error. For this example, it prints Residual stack trace follows: Quantified form starting at line 16, column 14. Junction Item starting at line 16, column 11. AND-OR Junction starting at line 15, column 11. Definition starting at line 15, column 1. Module body starting at line 3, column 1.

If you can't find the source of an error, try the "divide and conquer" method: keep removing different parts of the module until you isolate the source of the problem.

Semantic errors are usually easy to find because the analyzer can locate them precisely. A typical semantic error is an undefined symbol that arises because you mistype an identifier. If, instead of leaving out the colon in the definition of Req(p), we had left out the e in MReq, the analyzer would have reported

line 16, col 26 to line 16, col 28 of module InternalMemory Could not resolve name 'MRq'.

The analyzer stops when it encounters the first syntactic error. It can detect multiple semantic errors in a single run.

# Chapter 13

# The TLATEX Typesetter

TLATEX is a Java program for type setting TLA<sup>+</sup> modules, based on ideas by Dmitri Samborski. It can be obtained through the TLA Web page.

## 13.1 Introduction

TLATEX calls the LATEX program to do the actual typesetting. LATEX is a document-production system based on Donald Knuth's TEX typesetting program. LATEX normally produces as its output a *dvi file*—a file with extension dvi containing a device-independent description of the typeset output. TLATEX has options that allow it to call another program to translate the dvi file into a PostScript or PDF file. Some versions of LATEX produce a PDF file directly.

You must have LaTeX installed on your computer to run TLATeX. LaTeX is public-domain software that can be downloaded from the Web; proprietary versions are also available. The TLA Web page points to the TLATeX Web page, which contains information about obtaining LaTeX and a PostScript or PDF converter.

You will probably run TLATEX by typing

java tlatex.TLA [options] fileName

where fileName is the name of the input file, and [options] is an optional sequence of options, each option name preceded by "–". Some options are followed by an argument, a multi-word argument being enclosed in double-quotes. If fileName does not contain an extension, then the input file is fileName.tla. For example, the command

 $<sup>^1</sup>$ IATEX is described in  $^{\underline{B}}TEX$ : A Document Preparation System, Second Edition, by Leslie Lamport, published by Addison-Wesley, Reading, Massachusetts, 1994. TEX is described in The TEXbook by Donald E. Knuth, published by Addison-Wesley, Reading, Massachusetts, 1986.

java tlatex.TLA -ptSize 12 -shade MySpec

typesets the module in the file MySpec.tla using the ptSize option with argument 12 and the shade option. The input file must contain a complete  $TLA^+$  module. Running  $TLAT_EX$  with the help option produces a list of all options. Running it with the info option produces most of the information contained in this chapter. (The fileName argument can be omitted when using the help or info option.)

All you probably need to know about using TLATEX is

- TLATEX can shade comments, as explained in the next section.
- The next section also explains how to get TLATEX to produce a PostScript or PDF file.
- The *number* option causes TLAT<sub>E</sub>X to print line numbers in the left margin.
- You should use the *latexCommand* option if you run LATEX on your system by typing something other than latex. For example, if you run LATEX on file *f.tex* by typing

locallatex f.tex

then you should run TLATEX by typing something like

java tlatex.TLA -latexCommand locallatex fileName

 If you happen to use any of these three two-character sequences in a comment:

(~ (^ (

then you'd better read Section 13.4 on page 214 to learn about how TLAT<sub>F</sub>X formats comments.

TLATEX's output should be good enough for most purposes. The following sections describe how you can get TLATEX to do a better job, and what to do in the unlikely case that it produces weird output.

## 13.2 Comment Shading

The *shade* option causes TLATEX to typeset comments in shaded boxes. A specification generally looks best when comments are shaded, as they are in this book. However, shading is not supported by some programs for viewing and printing dvi files. Hence, it may be necessary to create a PostScript or PDF file from the dvi file to view a specification with shaded comments. Here are all the options relevant to shading.

#### -grayLevel num

Determines the darkness of the shading, where *num* is a number between 0 and 1. The value 0 means completely black, and 1 means white; the default value is .85. The actual degree of shading depends on the output device and can vary from printer to printer and from screen to screen. You will have to experiment to find the right value for your system.

These options tell TLAT<sub>E</sub>X to create or not to create a PostScript or PDF output file. The default is to create one if the *shade* option is specified, and otherwise not to.

#### $-psCommand \ cmd$

This is the command run by TLATEX to produce the PostScript or PDF output file. Its default value is dvips. TLATEX calls the operating system with the command

where *dviFile* is the name of the dvi file produced by running IAT<sub>E</sub>X. If a more sophisticated command is needed, you may want to use the *nops* option and run a separate program to create the PostScript or PDF file.

# 13.3 How It Typesets the Specification

TLATEX should typeset the specification itself pretty much the way you would want it to. It preserves most of the meaningful alignments in the specification—for example:

Observe how the  $\land$  and = symbols are aligned in the output. Extra spaces in the input will be reflected in the output. However, TLATEX treats no space and one space between symbols the same:

Input	Output
x+y	x + y
x + y	x + y
x + y	x + y

 $TLAT_{E}X$  typesets the single  $TLA^{+}$  module that must appear in the input file. It will also typeset any material that precedes and follows the module as if

it were a comment. (However, that text won't be shaded.) The *noProlog* and *noEpilog* options suppress typesetting of material that precedes and follows the module, respectively.

TLATEX does not check that the specification is syntactically correct TLA<sup>+</sup> input. However, it will report an error if the specification contains an illegal lexeme, such as ";".

# 13.4 How It Typesets Comments

TLATEX distinguishes between one-line and multi-line comments. A one-line comment is any comment that is not a multi-line comment. Multi-line comments can be typed in any of the following three styles:

In the first two styles, the (\* or  $\$  characters on the left must all be aligned, and the last line (containing the comment  $**\cdots**$ ) is optional. In the first style, nothing may appear to the right of the comment—otherwise, the input is considered to be a sequence of separate one-line comments. The third style works best when nothing appears on the same line to the left of the (\* or to the right of the \*).

TLATEX tries to do a sensible job of typesetting comments. In a multiline comment, it usually considers a sequence of non-blank lines to be a single paragraph, in which case it typesets them as one paragraph and ignores line breaks in the input. But it does try to recognize tables and other kinds of multi-line formatting when deciding where to break lines. You can help it as follows:

- End each sentence with a period (".").
- Add blank lines to indicate the logical separation of items.
- Left-align the lines of each paragraph.

Below are some common ways in which TLATEX can mess up the typesetting of comments, and what you can do about it.

TLATEX can confuse parts of a specification with ordinary text. For example, identifiers should be italicized, and the minus in the expression x-y should be typeset differently from the dash in x-ray. TLATEX gets this right most of the time, but it does make mistakes. You can tell TLATEX to treat something as part of a specification by putting single quotes (' and ') around it. You can tell it to treat something as ordinary text by putting ' and ' around it. For example:

But this is seldom necessary; TLATEX usually does the right thing.

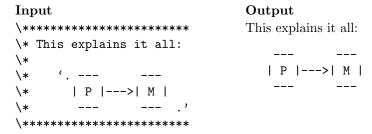
Warning: Do not put any character between '^ and ^' except letters, numbers, and ordinary punctuation—unless you know what you're doing. In particular, the following characters have special meaning to LATEX and can have unexpected effects if used between '^ and ^':

```
_ ~ # $ % ^ & < > \ " | { }
```

See Section 13.8 on page 219 for further information about what can go between '  $\hat{}$  and  $\hat{}$ '.

TLATEX isn't very good at copying the way paragraphs are formatted in a comment. For example, note how it fails to align the two As in

You can tell TLATEX to typeset a sequence of lines precisely the way they appear in the input, using a fixed-width font, by enclosing the lines with '. and .', as in



Using '. and .' is the only reasonable thing to do for a diagram. However, if you know (or want to learn) LATEX, Section 13.8 below on using LATEX commands in comments will explain how you can get TLATEX to do a good job of formatting things like lists and tables.

TLATEX will occasionally typeset a paragraph very loosely, with one or more lines containing lots of space between the words. This happens if there is no good way to typeset the paragraph. If it bothers you, the easiest solution is to rewrite

the paragraph. You can also try to fix the problem with LATEX commands. (See Section 13.8 below.)

 $\mathrm{TLAT}_{\mathrm{EX}}$  usually handles pairs of double-quote characters (") the way it should:

However, if it gets confused, you can use single quotes to identify string values and '' and '' to produce the left and right double-quotes of ordinary text:

Input	$\mathbf{Output}$
\********	He asks "Is "good" bad?"
<pre>\* He asks ''Is '"good"'</pre>	
\* bad?''	
\****************	

TLATEX ignores any (\* ... \*) comment that appears within another comment. So, you can get it not to typeset part of a comment by enclosing that part between (\* and \*). But a better way to omit part of a comment is to enclose it between '~ and ~':

## 13.5 Adjusting the Output Format

The following options allow you to adjust the font size, the dimensions of the printed area, and the position of the text on the page:

#### -ptSize num

Specifies the size of the font. Legal values of *num* are 10, 11, or 12, which cause the specification to be typeset in a 10-, 11-, or 12-point font. The default value is 10.

```
-textwidth num -textheight num
```

The value of num specifies the width and height of the typeset output, in points. A point is 1/72 of an inch, or about 1/3 mm.

#### -hoffset num

#### -voffset num

The value of *num* specifies the distance, in points, by which the text should be moved horizontally or vertically on the page. Exactly where on a page the text appears depends on the printer or screen-display program. You may have to adjust this value to get the output to appear centered on the printed page, or for the entire output to be visible when viewed on the screen.

217

# 13.6 Output Files

TLATEX itself writes either two or three files, depending on the options. The names of these files are normally determined from the name of the input file. However, options allow you to specify the name of each of these files. TLATEX also runs the separate LATEX program and possibly a program to produce a PostScript or PDF file. These programs produce additional files. Below are the file-related options. In their descriptions, the root of a file name is the name with any extension or path specifier removed; for example, the root of c:\foo\bar.tla is bar. All file names are interpreted relative to the directory in which TLATEX is run.

#### -out fileName

If f is the root of fileName, then f.tex is the name of the IATEX input file that TLATEX writes to produce the final output. TLATEX then runs IATEX with f.tex as input, producing the following files:

f.dvi The dvi output file.

f.log A log file, containing IATEX's messages. In this file, an overfull hbox warning means that a specification line is too wide and extends into the right margin, and an underfull hbox warning means that IATEX could find no good line breaks in a comment paragraph. Unfortunately, the line numbers in the file refer to the f.tex file, not to the specification. But by examining the f.tex file, you can probably figure out where the corresponding part of the specification is.

f.aux A LATEX auxiliary file that is of no interest.

The default *out* file name is the root of the input file name.

#### -alignOut fileName

This specifies the root name of the LaTeX alignment file TLATeX writes—a file described in Section 13.7 below on trouble-shooting. If f is the root of fileName, then the alignment file is named f.tex, and running LaTeX on it produces the files f.dvi, f.log, and f.aux. Only the f.log file is of interest. If

the *alignOut* option is not specified, the alignment file is given the same name as the *out* file. This option is used only for trouble-shooting, as described in the section below.

#### -tlaOut fileName

This option causes TLATEX to write to *fileName* a file that is almost the same as the input file. (The extension *tla* is added to *fileName* if it has no extension.) The *tlaOut* file differs from the input in that any portion of a comment enclosed by 'and ' is removed, and every occurrence of the two-character strings

(~ ~, (, ,

is replaced by two blanks. As explained in Section 13.8 below, the *tlaOut* option allows you to maintain a version of the specification that is readable in ASCII while using IATEX commands to provide high-quality typesetting of comments. The default is not to write a *tlaOut* file.

#### -style fileName

## 13.7 Trouble-Shooting

TLATEX's error messages should be self-explanatory. However, it calls upon the operating system up to three times to execute other programs:

- It runs LATEX on the alignOut file that it wrote.
- $\bullet$  It runs LATEX on the *out* file that it wrote.
- It may execute the *psCommand* to create the PostScript or PDF output file.

After each of the last two executions, TLATEX writes a message asserting that the appropriate output file was written. It might lie. Any of those executions might fail, possibly causing no output file to be written. Such a failure can even cause the operating system never to return control to TLATEX, so TLATEX never terminates. This type of failure is the likely problem if TLATEX does not produce a dvi file or a PostScript/PDF file, or if it never terminates. In that case, you should try rerunning TLATEX using the alignOut option to write a separate alignment file. Reading the two log files that LATEX produces, or any error file produced by executing psCommand, may shed light on the problem.

Normally, the LATEX input files written by TLATEX should not produce any LATEX errors. However, incorrect LATEX commands introduced in '`...`' regions can cause LATEX to fail.

# 13.8 Using LATEX Commands

TLATEX puts any text enclosed between ' and ' in a comment into the LATEX input file exactly as it appears. This allows you to insert LATEX formatting commands in comments. There are two ways to use this.

- You can enclose between 'and' a short phrase appearing on a single line of input. LATEX typesets that phrase as part of the enclosing paragraph.
- You can enclose one or more complete lines of a multi-line comment between 'and a.'. That text is typeset as one or more separate paragraphs whose prevailing left margin is determined by the position of the 'a, as show here:

LATEX typesets the text between 'and 'in LR mode for a one-line comment and in paragraph mode for a multi-line comment. The LATEX file produced by TLATEX defines a describe environment that is useful for formatting text in a multi-line 'and 'region. This environment is the same as the standard LATEX description environment, except that it takes an argument, which should be the widest item label in the environment:

The tlaOut option causes TLATEX to write a version of the original specification with '^...^' regions deleted, and with '~ and ~' strings replaced by spaces. (The strings '. and .' are also replaced by spaces.) In the example above, the tlaOut file would contain the comment

The blank line at the top was produced by the end-of-line character that follows the ^'.

Warning: An error in a LATEX command inside '`...' text can cause TLATEX not to produce any output. See Section 13.7 above on trouble-shooting.

# Chapter 14

# The TLC Model Checker

TLC is a program for finding errors in TLA<sup>+</sup> specifications. It was designed and implemented by Yuan Yu, with help from Leslie Lamport, Mark Hayden, and Mark Tuttle. It is available through the TLA Web page. This chapter describes TLC Version 2. At the time I am writing this, Version 2 is still being implemented and only Version 1 is available. Consult the documentation that accompanies the software to find out what version it is and how it differs from the version described here.

## 14.1 Introduction to TLC

TLC handles specifications that have the standard form

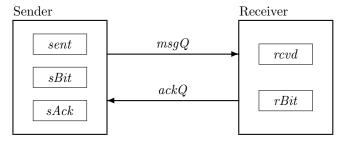
(14.1) 
$$Init \wedge \Box [Next]_{vars} \wedge Temporal$$

where Init is the initial predicate, Next is the next-state action, vars is the tuple of all variables, and Temporal is a temporal formula that usually specifies a liveness condition. Liveness and temporal formulas are explained in Chapter 8. If your specification contains no Temporal formula, so it has the form  $Init \land \Box [Next]_{vars}$ , then you can ignore the discussion of temporal checking. TLC does not handle the hiding operator  $\exists$  (temporal existential quantification). You can check a specification with hidden variables by checking the internal specification, in which those variables are visible.

The most effective way to find errors in a specification is by trying to verify that it satisfies properties that it should. TLC can check that the specification satisfies (implies) a large class of TLA formulas—a class whose main restriction is that formulas may not contain  $\exists$ . You can also run TLC without having it check any property, in which case it will just look for two kinds of errors:

- "Silliness" errors. As explained in Section 6.2, a silly expression is one like 3 + \langle 1, 2 \rangle, whose meaning is not determined by the semantics of TLA<sup>+</sup>. A specification is incorrect if whether or not some particular behavior satisfies it depends on the meaning of a silly expression.
- Deadlock. The absence of deadlock is a particular property that we often want a specification to satisfy; it is expressed by the invariance property □(ENABLED Next). A counterexample to this property is a behavior exhibiting deadlock—that is, reaching a state in which Next is not enabled, so no further (nonstuttering) step is possible. TLC normally checks for deadlock, but this checking can be disabled since, for some systems, deadlock may just indicate successful termination.

The use of TLC will be illustrated with a simple example—a specification of the alternating bit protocol for sending data over a lossy FIFO transmission line. An algorithm designer might describe the protocol as a system that looks like this:



The sender can send a value when the one-bit values sBit and sAck are equal. It sets the variables sent to the value it is sending and complements sBit. This value is eventually delivered to the receiver by setting the variable rcvd and complementing the one-bit value rBit. Some time later, the sender's sAck value is complemented, permitting the next value to be sent. The protocol uses two lossy FIFO transmission lines: the sender sends data and control information on msaQ, and the receiver sends acknowledgments on ackQ.

The complete protocol specification appears in module *AlternatingBit* in Figure 14.1 on the following two pages. It is fairly straightforward, except for the liveness condition. Because messages can be repeatedly lost from the queues, strong fairness of the actions that receive messages is required to ensure that a message that keeps getting resent is eventually received. However, don't worry about the details of the specification. For now, all you need to know are the declarations

CONSTANT Data The set of data values that can be sent. VARIABLES msgQ, ackQ, sBit, sAck, rBit, sent, rcvd

and the types of the variables:

```
MODULE AlternatingBit -
This specification describes a protocol for using lossy FIFO transmission lines to transmit a sequence
of values from a sender to a receiver. The sender sends a data value d by sending a sequence of \langle b, d \rangle
messages on msgQ, where b is a control bit. It knows that the message has been received when it re-
ceives the ack b from the receiver on ackQ. It sends the next value with a different control bit. The
receiver knows that a message on msgQ contains a new value when the control bit differs from the last
one it has received. The receiver keeps sending the last control bit it received on ackQ.
EXTENDS Naturals, Sequences
CONSTANTS Data
                         The set of data values that can be sent.
VARIABLES msqQ, The sequence of (control bit, data value) messages in transit to the receiver.
              ackQ,
                       The sequence of one-bit acknowledgments in transit to the sender.
              sBit,
                        The last control bit sent by sender; it is complemented when sending a new data value.
              sAck,
                       The last acknowledgment bit received by the sender.
              rBit.
                        The last control bit received by the receiver.
              sent,
                        The last value sent by the sender.
              rcvd
                        The last value received by the receiver.
\overline{ABInit} \stackrel{\triangle}{=} \wedge msgQ = \langle \rangle
                                        The initial condition:
               \wedge \ ackQ = \langle \rangle
                                          Both message queues are empty.
               \land sBit \in \{0,1\}
                                          All the bits equal 0 or 1
               \wedge sAck = sBit
                                           and are equal to each other.
               \land \ rBit = sBit
                          \in Data
               \wedge sent
                                          The initial values of sent and rcvd
               \land rcvd \in Data
                                           are arbitrary data values.
ABTypeInv \stackrel{\triangle}{=} \land msgQ \in Seq(\{0,1\} \times Data)
                                                             The type-correctness invariant.
                     \wedge \ ackQ \in Seq(\{0,1\})
                     \land sBit \in \{0,1\}
                     \wedge sAck \in \{0,1\}
                     \land rBit \in \{0,1\}
                     \land sent
                               \in Data
                              \in Data
                     \land rcvd
SndNewValue(d)
                              The action in which the sender sends a new data value d.
  \wedge sAck = sBit
                                                        Enabled iff sAck equals sBit.
  \wedge sent' = d
                                                        Set sent to d.
  \wedge sBit' = 1 - sBit
                                                        Complement control bit sBit
  \land msgQ' = Append(msgQ, \langle sBit', d \rangle)
                                                        Send value on msgQ with new control bit.
  \land UNCHANGED \langle ackQ, sAck, rBit, rcvd \rangle
```

Figure 14.1a: The alternating bit protocol (beginning).

```
ReSndMsq \triangleq
                        The sender resends the last message it sent on msgQ.
  \land sAck \neq sBit
                                                                          Enabled iff sAck doesn't equal sBit.
  \land msgQ' = Append(msgQ, \langle sBit, sent \rangle)
                                                                          Resend the last value in send.
  \land UNCHANGED \langle ackQ, sBit, sAck, rBit, sent, rcvd \rangle
RcvMsg \triangleq
                    The receiver receives the message at the head of msqQ.
  \land msgQ \neq \langle \rangle
                                           Enabled iff msgQ not empty.
  \land msgQ' = Tail(msgQ)
                                          Remove message from head of msgQ.
  \wedge rBit' = Head(msgQ)[1]
                                          Set rBit to message's control bit.
  \wedge \ rcvd' = Head(msgQ)[2]
                                          Set rcvd to message's data value.
  \land UNCHANGED \langle ackQ, sBit, sAck, sent \rangle
SndAck \stackrel{\triangle}{=} \wedge ackQ' = Append(ackQ, rBit) The receiver sends rBit on ackQ at any time.
                 \land UNCHANGED \langle msgQ, sBit, sAck, rBit, sent, rcvd \rangle
RcvAck \stackrel{\triangle}{=} \wedge ackQ \neq \langle \rangle
                                                    The sender receives an ack on ackQ.
                                                    It removes the ack and sets sAck to its
                 \wedge \ ackQ' = Tail(ackQ)
                                                    value.
                 \wedge sAck' = Head(ackQ)
                 \land UNCHANGED \langle msgQ, sBit, rBit, sent, rcvd \rangle
Lose(q) \stackrel{\Delta}{=}
                    The action of losing a message from queue q.
  \land q \neq \langle \rangle
                                                                                   Enabled iff q is not empty.
  \land \exists i \in 1 .. Len(q) :
                                                                                   For some i,
         q' = [j \in 1 ... (Len(q) - 1) \mapsto \text{if } j < i \text{ Then } q[j]
                                                                                    remove the i^{\text{th}} message from q.
                                                             ELSE q[j+1]
                                                                                   Leave every variable unchanged
  \land UNCHANGED \langle sBit, sAck, rBit, sent, rcvd \rangle
                                                                                     except msgQ and ackQ.
LoseMsq \stackrel{\Delta}{=} Lose(msqQ) \wedge UNCHANGED \ ackQ Lose a message from msqQ.
LoseAck \stackrel{\triangle}{=} Lose(ackQ) \wedge UNCHANGED msqQ Lose a message from ackQ.
ABNext \stackrel{\triangle}{=} \lor \exists d \in Data : SndNewValue(d)
                                                                                 The next-state action.
                 \lor ReSndMsg \lor RcvMsg \lor SndAck \lor RcvAck
                  \lor LoseMsg \lor LoseAck
abvars \stackrel{\triangle}{=} \langle msgQ, ackQ, sBit, sAck, rBit, sent, rcvd \rangle The tuple of all variables.
ABFairness \stackrel{\triangle}{=} \land WF_{abvars}(ReSndMsg) \land WF_{abvars}(SndAck) The liveness condition.
                      \wedge \operatorname{SF}_{abvars}(RcvMsg) \wedge \operatorname{SF}_{abvars}(RcvAck)
ABSpec \stackrel{\triangle}{=} ABInit \wedge \Box [ABNext]_{abvars} \wedge ABFairness
                                                                              The complete specification.
THEOREM ABSpec \Rightarrow \Box ABTypeInv
```

Figure 14.1b: The alternating bit protocol (end).

- msgQ is a sequence of elements in  $\{0,1\} \times Data$ .
- ackQ is a sequence of elements in  $\{0,1\}$ .
- sBit, sAck, and rBit are elements of  $\{0,1\}$ .
- sent and rcvd are elements of Data.

The input to TLC consists of a TLA<sup>+</sup> module and a configuration file. TLC assumes the specification has the form of formula (14.1) on page 221. The configuration file tells TLC the names of the specification and of the properties to be checked. For example, the configuration file for the alternating bit protocol will contain the declaration

#### SPECIFICATION ABSpec

telling TLC to take ABSpec as the specification. If your specification has the form  $Init \wedge \Box[Next]_{vars}$ , with no liveness condition, then instead of using a SPECIFICATION statement, you can declare the initial predicate and next-state action by putting the following two statements in the configuration file:

INIT Init

The property or properties to be checked are specified with a PROPERTY statement. For example, to check that ABTypeInv is actually an invariant, we could have TLC check that the specification implies  $\Box ABTypeInv$  by adding the definition

 $InvProperty \triangleq \Box ABTypeInv$ 

to module Alternating Bit and putting the statement

#### PROPERTY InvProperty

in the configuration file. Invariance checking is so common that TLC allows you instead to put the following statement in the configuration file:

#### INVARIANT ABTypeInv

The INVARIANT statement must specify a state predicate. To check invariance with a PROPERTY statement, the specified property has to be of the form  $\Box P$ . Specifying a state predicate P in a PROPERTY statement tells TLC to check that the specification implies P, meaning that P is true in the initial state of every behavior satisfying the specification.

TLC works by generating behaviors that satisfy the specification. To do this, it must be given what we call a *model* of the specification. To define a model, we must assign values to the specification's constant parameters. The only constant parameter of the alternating bit protocol specification is the set

Data of data values. We can tell TLC to let Data equal the set containing two arbitrary elements, named d1 and d2, by putting the following declaration in the configuration file:

```
CONSTANT Data = {d1, d2}
```

(We can use any sequence of letters and digits containing at least one letter as the name of an element.)

There are two ways to use TLC. The default method is *model checking*, in which it tries to find all reachable states—that is, all states<sup>1</sup> that can occur in behaviors satisfying the formula  $Init \wedge \Box [Next]_{vars}$ . You can also run TLC in *simulation* mode, in which it randomly generates behaviors, without trying to check all reachable states. We now consider model checking; simulation mode is described in Section 14.3.2 on page 243.

Exhaustively checking all reachable states is impossible for the alternating bit protocol because the sequences of messages can get arbitrarily long, so there are infinitely many reachable states. We must further constrain the model to make it finite—that is, so it allows only a finite number of possible states. We do this by defining a state predicate called the *constraint* that asserts bounds on the lengths of the sequences. For example, the following constraint asserts that msqQ and ackQ have length at most 2:

$$\land \ Len(msgQ) \le 2$$
$$\land \ Len(ackQ) \le 2$$

Instead of specifying the bounds on the lengths of sequences in this way, I prefer to make them parameters and to assign them values in the configuration file. We don't want to put into the specification itself declarations and definitions that are just for TLC's benefit. So, we write a new module, called MCAlternatingBit, that extends the AlternatingBit module and can be used as input to TLC. This module appears in Figure 14.2 on the next page. A possible configuration file for the module appears in Figure 14.3 on the next page. Observe that the configuration file must specify values for all the constant parameters of the specification—in this case, the parameter Data from the AlternatingBit module and the two parameters declared in module MCAlternatingBit itself. You can put comments in the configuration file, using the  $TLA^+$  comment syntax described in Section 3.5 (page 32).

When a constraint Constr is specified, TLC checks every state that appears in a behavior satisfying  $Init \wedge \Box [Next]_{vars} \wedge \Box Constr$ . In the rest of this chapter, these states will be called the reachable ones.

The keywords CONSTANT and CONSTANTS are equivalent, as are INVARIANT and INVARIANTS.

Section 14.3 below describes how actions as well as state predicates can be used as constraints.

<sup>&</sup>lt;sup>1</sup>As explained in Section 2.3 (page 18), a state is an assignment of values to all possible variables. However, when discussing a particular specification, we usually consider a state to be an assignment of values to that specification's variables. That's what I'm doing in this chapter.

```
EXTENDS AlternatingBit

CONSTANTS msgQLen, ackQLen

SeqConstraint \stackrel{\triangle}{=} \land Len(msgQ) \leq msgQLen A constraint on the lengths of sequences for use by TLC.
```

Figure 14.2: Module MCAlternatingBit.

Having TLC check the type invariant will catch many simple mistakes. When we've corrected all the errors we can find that way, we then want to look for less obvious ones. A common error is for an action not to be enabled when it should be, preventing some states from being reached. You can discover if an action is never enabled by using the *coverage* option, described on page 252. To discover if an action is just sometimes incorrectly disabled, try checking liveness properties. An obvious liveness property for the alternating bit protocol is that every message sent is eventually delivered. A message d has been sent when sent = d and  $sBit \neq sAck$ . So, a naive way to state this property is

The temporal operator  $\sim$  is defined on page 91.

```
SentLeadsToRcvd \triangleq \\ \forall d \in Data : (sent = d) \land (sBit \neq sAck) \leadsto (rcvd = d)
```

Formula SentLeadsToRcvd asserts that, for any data value d, if sent ever equals d when sBit does not equal sAck, then rcvd must eventually equal d. This doesn't assert that every message sent is eventually delivered. For example, it is satisfied by a behavior in which a particular value d is sent twice, but received only once. However, the formula is good enough for our purposes because the protocol doesn't depend on the actual values being sent. If it were possible for the same value to be sent twice but received only once, then it would be possible for two different values to be sent and only one received, violating SentLeadsToRcvd. We therefore add the definition of SentLeadsToRcvd to module MCAlternatingBit and add the following statement to the configuration file:

```
PROPERTY SentLeadsToRcvd
```

```
CONSTANTS Data = {d1, d2} (* Is this big enough? *)

msgQLen = 2

ackQLen = 2 \* Try 3 next.

SPECIFICATION ABSpec

INVARIANT ABTypeInv

CONSTRAINT SeqConstraint
```

Figure 14.3: A configuration file for module MCAlternatingBit.

Checking liveness properties is a lot slower than other kinds of checking, so you should do it only after you've found all the errors you can by checking invariance properties.

Checking type correctness and property SentLeadsToRcvd is a good way to start looking for errors. But ultimately, we would like to see if the protocol meets its specification. However, we don't have its specification. In fact, it is typical in practice that we are called upon to check the correctness of a system design without any formal specification of what the system is supposed to do. In that case, we can write an  $ex\ post\ facto$  specification. Module ABCorrectness in Figure 14.4 on the next page is such a specification of correctness for the alternating bit protocol. It is actually a simplified version of the protocol's specification in which, instead of being read from messages, the variables rcvd, rBit, and sAck are obtained directly from the variables of the other process.

We want to check that the specification ABSpec of module AlternatingBit implies formula ABCSpec of module ABCorrectness. To do this, we modify module MCAlternatingBit by adding the statement

Instance ABCorrectness

and we modify the PROPERTY statement of the configuration file to

#### PROPERTIES ABCSpec SentLeadsToRcvd

This example is atypical because the correctness specification ABCSpec does not involve variable hiding (temporal existential quantification). Let's now suppose module ABCorrectness did declare another variable h that appeared in ABCSpec, and that the correctness condition for the alternating bit protocol was ABCSpec with h hidden. The correctness condition would then be expressed formally in  $TLA^+$  as follows:

$$AB(h) \triangleq \text{Instance } ABCorrectness$$
  
Theorem  $ABSpec \Rightarrow \exists h : AB(h)!ABCSpec$ 

TLC could not check this theorem directly because it cannot handle the temporal existential quantifier  $\exists$ . We would check this theorem with TLC the same way we would try to prove it—namely, by using a refinement mapping. As explained in Section 5.8 on page 62, we would define a state function oh in terms of the variables of module AlternatingBit and we would prove

$$(14.2)$$
  $ABSpec \Rightarrow AB(oh)!ABCSpec$ 

To get TLC to check this theorem, we would add the definition

$$ABCSpecBar \triangleq AB(oh)!ABCSpec$$

and have TLC check the property ABCSpecBar.

The keywords PROPERTY and PROPERTIES are equivalent.

This use of INSTANCE is explained in Section 4.3 (page 41).

```
– module ABCorrectness —
EXTENDS Naturals
CONSTANTS Data
VARIABLES sBit, sAck, rBit, sent, rcvd
ABCInit \stackrel{\triangle}{=} \wedge sBit \in \{0,1\}
                   \wedge sAck = sBit
                   \wedge rBit = sBit
                   \land sent \in Data
                   \land rcvd \in Data
CSndNewValue(d) \triangleq \land sAck = sBit
                                \wedge sent' = d
                                \wedge sBit' = 1 - sBit
                                \land UNCHANGED \langle sAck, rBit, rcvd \rangle
CRcvMsg \stackrel{\Delta}{=} \wedge rBit \neq sBit
                    \land rBit' = sBit
                    \land rcvd' = sent
                    \land UNCHANGED \langle sBit, sAck, sent \rangle
CRcvAck \stackrel{\triangle}{=} \wedge rBit \neq sAck
                   \land sAck' = rBit
                   \land UNCHANGED \langle sBit, rBit, sent, rcvd \rangle
ABCNext \stackrel{\triangle}{=} \lor \exists d \in Data : CSndNewValue(d)
                    \vee CRcvMsq \vee CRcvAck
cvars \triangleq \langle sBit, sAck, rBit, sent, rcvd \rangle
ABCFairness \triangleq WF_{cvars}(CRcvMsg) \wedge WF_{cvars}(CRcvAck)
ABCSpec \stackrel{\triangle}{=} ABCInit \wedge \Box [ABCNext]_{cvars} \wedge ABCFairness
```

Figure 14.4: A specification of correctness of the alternating bit protocol.

When TLC checks a property, it does not actually verify that the specification implies the property. Instead, it checks that (i) the safety part of the specification implies the safety part of the property and (ii) the specification implies the liveness part of the property. For example, suppose that the specification Spec and the property Prop are

```
Spec \triangleq Init \land \Box [Next]_{vars} \land Temporal Prop \triangleq ImpliedInit \land \Box [ImpliedAction]_{pvars} \land ImpliedTemporal
```

where *Temporal* and *ImpliedTemporal* are liveness properties. In this case, TLC checks the two formulas

```
\begin{array}{ll} \mathit{Init} \; \land \; \Box[\mathit{Next}]_{\mathit{vars}} \; \Rightarrow \; \mathit{ImpliedInit} \; \land \; \Box[\mathit{ImpliedAction}]_{\mathit{pvars}} \\ \mathit{Spec} \; \Rightarrow \; \mathit{ImpliedTemporal} \end{array}
```

This means that you cannot use TLC to check that a non-machine-closed specification satisfies a safety property. (Machine closure is discussed in Section 8.9.2 on page 111.) Section 14.3 below more precisely describes how TLC checks properties.

# 14.2 What TLC Can Cope With

No model checker can handle all the specifications that we can write in a language as expressive as TLA<sup>+</sup>. However, TLC seems able to handle most TLA<sup>+</sup> specifications that people actually write. Getting TLC to handle a specification may require a bit of trickery, but it can usually be done without having to make any changes to the specification itself.

This section explains what TLC can and cannot cope with, and gives some ways to make it cope. The best way to understand TLC's limitations is to understand how it works. So, this section describes how TLC "executes" a specification.

#### 14.2.1 TLC Values

A state is an assignment of values to variables. TLA<sup>+</sup> allows you to describe a wide variety of values—for example, the set of all sequences of prime numbers. TLC can compute only a restricted class of values, called TLC values. Those values are built from the following four types of primitive values:

Booleans The values TRUE and FALSE.

Integers Values like 3 and -1.

Strings Values like "ab3".

Model Values These are values introduced in the CONSTANT statement of the

configuration file. For example, the configuration file shown in Figure 14.3 on page 227 introduces the model values d1 and d2. Model values with different names are assumed to be

different.

A TLC value is defined inductively to be either

1. a primitive value, or

- 2. a finite set of comparable TLC values (comparable is defined below), or
- 3. a function f whose domain is a TLC value such that f[x] is a TLC value, for all x in DOMAIN f.

For example, the first two rules imply that

$$(14.3) \{ \{\text{"a"}, \text{"b"}\}, \{\text{"b"}, \text{"c"}\}, \{\text{"c"}, \text{"d"}\} \}$$

is a TLC value because rules 1 and 2 imply that  $\{\text{``a''}, \text{``b''}\}, \{\text{``b''}, \text{``c''}\}, \text{ and } \{\text{``c''}, \text{``d''}\} \text{ are TLC values, and the second rule then implies that } (14.3) is a TLC value. Since tuples and records are functions, rule 3 implies that a record or tuple whose components are TLC values is a TLC value. For example, <math>\langle 1, \text{``a''}, 2, \text{``b''} \rangle$  is a TLC value.

To complete the definition of what a TLC value is, I must explain what comparable means in rule 2. The basic idea is that two values should be comparable iff the semantics of  $TLA^+$  determines whether or not they are equal. For example, strings and numbers are not comparable because the semantics of  $TLA^+$  doesn't tell us whether or not "abc" equals 42. The set {"abc", 42} is therefore not a TLC value; rule 2 doesn't apply because "abc" and 42 are not comparable. On the other hand, {"abc"} and  $\{4,2\}$  are comparable because sets having different numbers of elements must be unequal. Hence, the two-element set  $\{\{\text{"abc"}\}, \{4,2\}\}$  is a TLC value. TLC considers a model value to be comparable to, and unequal to, any other value. The precise rules for comparability are given in Section 14.7.2.

## 14.2.2 How TLC Evaluates Expressions

Checking a specification requires evaluating expressions. For example, TLC does invariance checking by evaluating the invariant in each reachable state—that is, computing its TLC value, which should be TRUE. To understand what TLC can and cannot do, you have to know how it evaluates expressions.

TLC evaluates expressions in a straightforward way, generally evaluating subexpressions "from left to right". In particular:

- It evaluates  $p \wedge q$  by first evaluating p and, if it equals TRUE, then evaluating q.
- It evaluates  $p \lor q$  by first evaluating p and, if it equals FALSE, then evaluating q. It evaluates  $p \Rightarrow q$  as  $\neg p \lor q$ .
- It evaluates IF p THEN  $e_1$  ELSE  $e_2$  by first evaluating p, then evaluating either  $e_1$  or  $e_2$ .

To understand the significance of these rules, let's consider a simple example. TLC cannot evaluate the expression x[1] if x equals  $\langle \rangle$ , since  $\langle \rangle[1]$  is silly. (The

empty sequence  $\langle \rangle$  is a function whose domain is the empty set and hence does not contain 1.) The first rule implies that, if x equals  $\langle \rangle$ , then TLC can evaluate the formula

$$(x \neq \langle \rangle) \land (x[1] = 0)$$

but not the (logically equivalent) formula

$$(x[1] = 0) \land (x \neq \langle \rangle)$$

(When evaluating the latter formula, TLC first tries to compute  $\langle \rangle[1] = 0$ , reporting an error because it can't.) Fortunately, we naturally write the first formula rather than the second because it's easier to understand. People understand a formula by "mentally evaluating" it from left to right, much the way TLC does.

TLC evaluates  $\exists x \in S : p$  by enumerating the elements  $s_1, \ldots, s_n$  of S in some order and then evaluating p with  $s_i$  substituted for x, successively for  $i=1,\ldots,n$ . It enumerates the elements of a set S in a very straightforward way, and it gives up and declares an error if the set is not obviously finite. For example, it can obviously enumerate the elements of  $\{0,1,2,3\}$  and  $0\ldots 3$ . It enumerates a set of the form  $\{x \in S : p\}$  by first enumerating S, so it can enumerate  $\{i \in 0\ldots 5 : i < 4\}$  but not  $\{i \in Nat : i < 4\}$ .

TLC evaluates the expressions  $\forall x \in S: p$  and CHOOSE  $x \in S: p$  by first enumerating the elements of S, much the same way as it evaluates  $\exists x \in S: p$ . The semantics of TLA<sup>+</sup> states that CHOOSE  $x \in S: p$  is an arbitrary value if there is no x in S for which p is true. However, this case almost always arises because of a mistake, so TLC treats it as an error. Note that evaluating the expression

```
If n > 5 then choose i \in 1 ... n : i > 5 else 42
```

will not produce an error because TLC will not evaluate the CHOOSE expression if  $n \leq 5$ . (TLC would report an error if it tried to evaluate the CHOOSE expression when  $n \leq 5$ .)

TLC cannot evaluate "unbounded" quantifiers or CHOOSE expressions—that is, expressions having one of the forms

$$\exists x : p \qquad \forall x : p \qquad \text{CHOOSE } x : p$$

TLC cannot evaluate any expression whose value is not a TLC value, as defined in Section 14.2.1 above. In particular, TLC can evaluate a set-valued expression only if that expression equals a finite set, and it can evaluate a function-valued expression only if that expression equals a function whose domain is a finite set. TLC will evaluate expressions of the following forms only if it can enumerate the set S:

```
 \exists \, x \in S \, : \, p \qquad \qquad \forall \, x \in S \, : \, p \qquad \qquad \text{Choose } x \in S \, : \, p \\ \{x \in S \, : \, p\} \qquad \qquad \{e \, : \, x \in S\} \qquad \qquad [x \in S \mapsto e] \\ \text{Subset } S \qquad \qquad \text{Union } S
```

TLC can often evaluate an expression even when it can't evaluate all subexpressions. For example, it can evaluate

$$[n \in Nat \mapsto n * (n+1)][3]$$

which equals the TLC value 12, even though it can't evaluate

$$[n \in Nat \mapsto n * (n+1)]$$

which equals a function whose domain is the set *Nat*. (A function can be a TLC value only if its domain is a finite set.)

TLC evaluates recursively defined functions with a simple recursive procedure. If f is defined by  $f[x \in S] \triangleq e$ , then TLC evaluates f[c] by evaluating e with c substituted for x. This means that it can't handle some legal function definitions. For example, consider this definition from page 68:

$$mr[n \in Nat] \stackrel{\triangle}{=} [f \mapsto \text{if } n=0 \text{ then } 17 \text{ else } mr[n-1].f*mr[n].g,$$
  $g \mapsto \text{if } n=0 \text{ then } 42 \text{ else } mr[n-1].f+mr[n-1].g]$ 

To evaluate mr[3], TLC substitutes 3 for n and starts evaluating the right-hand side. But because mr[n] appears in the right-hand side, TLC must evaluate the subexpression mr[3], which it does by substituting 3 for n and starting to evaluate the right-hand side. And so on. TLC eventually detects that it's in an infinite loop and reports an error.

Legal recursive definitions that cause TLC to loop like this are rare, and they can be rewritten so TLC can handle them. Recall that we defined mr to express the mutual recursion:

$$f[n]=$$
 if  $n=0$  then 17 else  $f[n-1]*g[n]$   $g[n]=$  if  $n=0$  then 42 else  $f[n-1]+g[n-1]$ 

The subexpression mr[n] appeared in the expression defining mr[n] because f[n] depends on g[n]. To eliminate it, we have to rewrite the mutual recursion so that f[n] depends only on f[n-1] and g[n-1]. We do this by expanding the definition of g[n] in the expression for f[n]. Since the ELSE clause applies only to the case  $n \neq 0$ , we can rewrite the expression for f[n] as

$$f[n] = \text{if } n = 0 \text{ Then } 17 \text{ else } f[n-1] * (f[n-1] + g[n-1])$$

This leads to the following equivalent definition of mr:

$$\begin{aligned} mr[n \in Nat] & \stackrel{\triangle}{=} \\ [f \mapsto \text{if } n = 0 \text{ Then } 17 \\ & \quad \text{else } mr[n-1].f*(mr[n-1].f+mr[n-1].g)\,, \\ g \mapsto \text{if } n = 0 \text{ Then } 42 \text{ else } mr[n-1].f+mr[n-1].g\,] \end{aligned}$$

With this definition, TLC has no trouble evaluating mr[3].

The evaluation of ENABLED predicates and the action-composition operator "·" are described on page 240 in Section 14.2.6. Section 14.3 explains how TLC evaluates temporal-logic formulas for temporal checking.

If you're not sure whether TLC can evaluate an expression, try it and see. But don't wait until TLC gets to the expression in the middle of checking the entire specification. Instead, make a small example in which TLC evaluates just that expression. See the explanation on page 14.5.3 of how to use TLC as a TLA<sup>+</sup> calculator.

## 14.2.3 Assignment and Replacement

As we saw in the alternating bit example, the configuration file must determine the value of each constant parameter. To assign a TLC value v to a constant parameter c of the specification, we write c = v in the configuration file's CONSTANT statement. The value v may be a primitive TLC value or a finite set of primitive TLC values written in the form  $\{v_1, \ldots, v_n\}$ —for example,  $\{1, -3, 2\}$ . In v, any sequence of characters like a1 or foo that is not a number, a quoted string, or TRUE or FALSE is taken to be a model value.

In the assignment c = v, the symbol c need not be a constant parameter; it can also be a defined symbol. This assignment causes TLC to ignore the actual definition of c and to take v to be its value. Such an assignment is often used when TLC cannot compute the value of c from its definition. In particular, TLC cannot compute the value of NotAnS from the definition

$$NotAnS \stackrel{\triangle}{=} CHOOSE n : n \notin S$$

because it cannot evaluate the unbounded Choose expression. You can override this definition by assigning NotAnS a value in the Constant statement of the configuration file. For example, the assignment

$$NotAnS = NS$$

causes TLC to assign to NotAnS the model value NS. TLC ignores the actual definition of NotAnS. If you used the name NotAnS in the specification, you'd probably want TLC's error messages to call it NotAnS rather than NS. So, you'd probably use the assignment

which assigns to the symbol NotAnS the model value NotAnS. Remember that, in the assignment c = v, the symbol c must be defined or declared in the TLA<sup>+</sup> module, and v must be a primitive TLC value or a finite set of such values.

The CONSTANT statement of the configuration file can also contain replacements of the form  $c \leftarrow d$ , where c and d are symbols defined in the TLA<sup>+</sup>

Note that d is a defined symbol in the replacement  $c \leftarrow d$ , while  $\mathbf{v}$  is a TLC value in the substitution c = v.

module. This causes TLC to replace c by d when performing its calculations. One use of replacement is to give a value to an operator parameter. For example, suppose we wanted to use TLC to check the write-through cache specification of Section 5.6 (page 54). The WriteThroughCache module extends the MemoryInterface module, which contains the declaration

```
CONSTANTS Send(\_, \_, \_, \_), Reply(\_, \_, \_, \_), ...
```

We have to tell TLC how to evaluate the operators Send and Reply. We do this by first writing a module MCWriteThroughCache that extends the WriteThroughCache module and defines two operators

```
MCSend(p, d, old, new) \triangleq \dots

MCReply(p, d, old, new) \triangleq \dots
```

We then add to the configuration file's CONSTANT statement the replacements

```
Send <- MCSend
Reply <- MCReply</pre>
```

A replacement can also replace one defined symbol by another. In a specification, we usually write the simplest possible definitions. A simple definition is not always the easiest one for TLC to use. For example, suppose our specification requires an operator Sort such that Sort(S) is a sequence containing the elements of S in increasing order, if S is a finite set of numbers. Our specification in module SpecMod might use the simple definition

$$Sort(S) \stackrel{\triangle}{=} Choose \ s \in [1 .. \ Cardinality(S) \rightarrow S] : \ \forall \ i,j \in Domain \ s : (i < j) \Rightarrow (s[i] < s[j])$$

To evaluate Sort(S) for a set S containing n elements, TLC has to enumerate the  $n^n$  elements in the set  $[1 \dots n \to S]$  of functions. This may be unacceptably slow. We can write a module MCSpecMod that extends SpecMod and defines FastSort so it equals Sort when applied to finite sets of numbers, but can be evaluated more efficiently by TLC. We can then run TLC with a configuration file containing the replacement

```
Sort <- FastSort
```

One possible definition of FastSort is given in Section 14.4, on page 250.

# 14.2.4 Evaluating Temporal Formulas

Section 14.2.2 (page 231) explains what kind of ordinary expressions TLC can evaluate. The specification and properties that TLC checks are temporal formulas; this section describes the class of temporal formulas it can handle.

TLC can evaluate a TLA temporal formula iff (i) the formula is nice—a term defined in the next paragraph—and (ii) TLC can evaluate all the ordinary expressions of which the formula is composed. For example, a formula of the form  $P \rightsquigarrow Q$  is nice, so TLC can evaluate it iff it can evaluate P and Q. (Section 14.3 below explains on what states and pairs of states TLC evaluates the component expressions of a temporal formula.)

A temporal formula is nice iff it is the conjunction of formulas that belong to one of the following four classes:

#### **State Predicate**

**Invariance Formula** A formula of the form  $\Box P$ , where P is a state predicate.

**Box-Action Formula** A formula of the form  $\Box[A]_v$ , where A is an action and v is a state function.

**Simple Temporal Formula** To define this class, we first make the following definitions:

The terminology used here is not standard.

- The simple Boolean operators consist of the operators  $\land \lor \neg \Rightarrow \equiv \text{TRUE} \text{ FALSE}$  of propositional logic together with quantification over finite, constant sets.
- A temporal state formula is one obtained from state predicates by applying simple Boolean operators and the temporal operators  $\Box$ ,  $\diamond$ , and  $\sim$ . For example, if N is a constant, then

$$\forall i \in 1 ... N : \Box((x=i) \Rightarrow \exists j \in 1 ... i : \Diamond(y=j))$$

is a temporal state formula.

• A simple action formula is one of the following, where A is an action and v a state function:

$$WF_v(A)$$
  $SF_v(A)$   $\Box \Diamond \langle A \rangle_v$   $\Diamond \Box [A]_v$ 

The component expressions of  $WF_v(A)$  and  $SF_v(A)$  are  $\langle A \rangle_v$  and ENABLED  $\langle A \rangle_v$ . (The evaluation of ENABLED formulas is described on page 240.)

A simple temporal formula is then defined to be one constructed from temporal state formulas and simple action formulas by applying simple Boolean operators.

For convenience, we exclude invariance formulas from the class of simple temporal formulas, so these four classes of nice temporal formulas are disjoint.

TLC can therefore evaluate the temporal formula

$$\forall i \in 1 ... N : \Diamond(y=i) \Rightarrow \mathrm{WF}_{y}((y'=y+1) \land (y \geq i))$$

if N is a constant, because this is a simple temporal formula (and hence nice) and TLC can evaluate all of its component expressions. TLC cannot evaluate  $\Diamond \langle x' = 1 \rangle_x$ , since this is not a nice formula. It cannot evaluate the formula WF<sub>x</sub>(x'[1] = 0) if it must evaluate the action  $\langle x'[1] = 0 \rangle_x$  on a step  $s \to t$  in which  $x = \langle \rangle$  in state t.

A PROPERTY statement can specify any formulas that TLC can evaluate. The formula of a SPECIFICATION statement must contain exactly one conjunct that is a box-action formula. That conjunct specifies the next-state action.

## 14.2.5 Overriding Modules

TLC cannot compute 2 + 2 from the definition of + contained in the standard Naturals module. Even if we did use a definition of + from which TLC could compute sums, it would not do so very quickly. Arithmetic operators like + are implemented directly in Java, the language in which TLC is written. This is achieved by a general mechanism of TLC that allows a module to be overridden by a Java class that implements the operators defined in the module. When TLC encounters an EXTENDS Naturals statement, it loads the Java class that overrides the Naturals module rather than reading the module itself. There are Java classes to override the following standard modules: Naturals, Integers, Sequences, FiniteSets, and Bags. (The TLC module described below in Section 14.4 is also overridden by a Java class.) Intrepid Java programmers will find that writing a Java class to override a module is not too hard.

# 14.2.6 How TLC Computes States

When TLC evaluates an invariant, it is calculating the invariant's value, which is either TRUE or FALSE. When TLC evaluates the initial predicate or the next-state action, it is computing a set of states—for the initial predicate, the set of all initial states, and for the next-state action, the set of possible *successor states* (primed states) reached from a given starting (unprimed) state. I will describe how TLC does this for the next-state action; the evaluation of the initial predicate is analogous.

Recall that a state is an assignment of values to variables. TLC computes the successors of a given state s by assigning to all unprimed variables their values in state s, assigning no values to the primed variables, and then evaluating the next-state action. TLC evaluates the next-state action as described in Section 14.2.2 (page 231), except for two differences, which I now describe. This description assumes that TLC has already performed all the assignments and replacements specified by the CONSTANT statement of the configuration file and has expanded all definitions. Thus, the next-state action is a formula containing only variables, primed variables, model values, and built-in TLA<sup>+</sup> operators and constants.

The first difference in evaluating the next-state action is that TLC does not evaluate disjunctions from left to right. Instead, when it evaluates a subformula  $A_1 \vee \ldots \vee A_n$ , it splits the computation into n separate evaluations, each taking the subformula to be one of the  $A_i$ . Similarly, when it evaluates  $\exists x \in S : p$ , it splits the computation into separate evaluations for each element of S. An implication  $P \Rightarrow Q$  is treated as the disjunction  $(\neg P) \vee Q$ . For example, TLC splits the evaluation of

$$(A \Rightarrow B) \lor (C \land (\exists i \in S : D(i)) \land E)$$

into separate evaluations of the three disjuncts  $\neg A$ , B, and

$$C \wedge (\exists i \in S : D(i)) \wedge E$$

To evaluate the latter disjunct, it first evaluates C. If it obtains the value TRUE, then it splits this evaluation into the separate evaluations of  $D(i) \wedge E$ , for each i in S. It evaluates  $D(i) \wedge E$  by first evaluating D(i) and, if it obtains the value TRUE, then evaluating E.

The second difference in the way TLC evaluates the next-state action is that, for any variable x, if it evaluates an expression of the form x' = e when x' has not yet been assigned a value, then the evaluation yields the value TRUE and TLC assigns to x' the value obtained by evaluating the expression e. TLC evaluates an expression of the form  $x' \in S$  as if it were  $\exists v \in S : x' = v$ . It evaluates UNCHANGED x as x' = x for any variable x, and UNCHANGED  $\langle e_1, \ldots, e_n \rangle$  as

(UNCHANGED 
$$e_1$$
)  $\wedge \ldots \wedge$  (UNCHANGED  $e_n$ )

for any expressions  $e_i$ . Hence, TLC evaluates unchanged  $\langle x, \langle y, z \rangle \rangle$  as if it were

$$(x'=x) \wedge (y'=y) \wedge (z'=z)$$

Except when evaluating an expression of the form x'=e, TLC reports an error if it encounters a primed variable that has not yet been assigned a value. An evaluation stops, finding no states, if a conjunct evaluates to FALSE. An evaluation that completes and obtains the value TRUE finds the state determined by the values assigned to the primed variables. In the latter case, TLC reports an error if some primed variable has not been assigned a value.

To illustrate how this works, let's consider how TLC evaluates the next-state action

$$\begin{array}{l} (14.4) \ \lor \land \ x' \in 1 \ .. \ Len(y) \\ \ \land \ y' = Append(Tail(y), x') \\ \ \lor \land \ x' = x + 1 \\ \ \land \ y' = Append(y, x') \end{array}$$

We first consider the starting state with x = 1 and  $y = \langle 2, 3 \rangle$ . TLC splits the computation into evaluating the two disjuncts separately. It begins evaluating

the first disjunct of (14.4) by evaluating its first conjunct, which it treats as  $\exists i \in 1 ... Len(y) : x' = i$ . Since Len(y) = 2, the evaluation splits into separate evaluations of

$$\begin{array}{ll} (14.5) \, \wedge \, x' = 1 & \wedge \, x' = 2 \\ \wedge \, y' = Append(\mathit{Tail}(y), x') & \wedge \, y' = Append(\mathit{Tail}(y), x') \end{array}$$

TLC evaluates the first of these actions as follows. It evaluates the first conjunct, obtaining the value TRUE and assigning to x' the value 1; it then evaluates the second conjunct, obtaining the value TRUE and assigning to y' the value  $Append(Tail(\langle 2,3\rangle),1)$ . So, evaluating the first action of (14.5) finds the successor state with x=1 and  $y=\langle 3,1\rangle$ . Similarly, evaluating the second action of (14.5) finds the successor state with x=2 and  $y=\langle 3,2\rangle$ . In a similar way, TLC evaluates the second disjunct of (14.4) to find the successor state with x=2 and  $y=\langle 2,3,2\rangle$ . Hence, the evaluation of (14.4) finds three successor states.

Next, consider how TLC evaluates the next-state action (14.4) in a state with x=1 and y equal to the empty sequence  $\langle \, \rangle$ . Since Len(y)=0 and  $1\ldots 0$  is the empty set  $\{\,\}$ , TLC evaluates the first disjunct as

Evaluating the first conjunct yields FALSE, so the evaluation of the first disjunct of (14.4) stops, finding no successor states. Evaluating the second disjunct yields the successor state with x = 2 and  $y = \langle 2 \rangle$ .

Since TLC evaluates conjuncts from left to right, their order can affect whether or not TLC can evaluate the next-state action. For example, suppose the two conjuncts in the first disjunct of (14.4) were reversed, like this:

$$\land y' = Append(Tail(y), x') \land x' \in 1 ... Len(y)$$

When TLC evaluates the first conjunct of this action, it encounters the expression Append(Tail(y), x') before it has assigned a value to x', so it reports an error. Moreover, even if we were to change that x' to an x, TLC could still not evaluate the action starting in a state with  $y = \langle \rangle$ , since it would encounter the silly expression  $Tail(\langle \rangle)$  when evaluating the first conjunct.

The description given above of how TLC evaluates an arbitrary next-state action is good enough to explain how it works in almost all cases that arise in practice. However, it is not completely accurate. For example, interpreted literally, it would imply that TLC can cope with the following two next-state actions, which are both logically equivalent to  $(x' = \text{TRUE}) \land (y' = 1)$ :

(14.6) 
$$(x' = (y' = 1)) \land (x' = \text{true})$$
 if  $x' = \text{true}$  then  $y' = 1$  else false

In fact, TLC will produce error messages when presented with either of these bizarre next-state actions.

Remember that TLC computes initial states by using a similar procedure to evaluate the initial predicate. Instead of starting from given values of the unprimed variables and assigning values to the primed variables, it assigns values to the unprimed variables.

TLC evaluates enabled formulas essentially the same way it evaluates a next-state action. More precisely, to evaluate a formula enabled A, TLC computes successor states as if A were the next-state action. The formula evaluates to true iff there exists a successor state. To check if a step  $s \to t$  satisfies the composition  $A \cdot B$  of actions A and B, TLC first computes all states u such that  $s \to u$  is an A step and then checks if  $u \to t$  is a B step for some such u.

TLC may also have to evaluate an action when checking a property. In that case, it evaluates the action as it would any expression, and it has no trouble evaluating even the bizarre actions (14.6).

Action composition is discussed on page 77.

# 14.3 How TLC Checks Properties

Section 14.2 above explains how TLC evaluates expressions and computes initial states and successor states. This section describes how TLC uses evaluation to check properties—first for model-checking mode (its default), and then for simulation mode.

First, let's define some formulas that are obtained from the configuration file. In these definitions, a *specification conjunct* is a conjunct of the formula named by the SPECIFICATION statement (if there is one), a *property conjunct* is a conjunct of a formula named by a PROPERTY statement, and the conjunction of an empty set of formulas is defined to be TRUE. The definitions use the four classes of nice temporal formulas defined above in Section 14.2.4 on page 235.

- Init The specification's initial state predicate. It is specified by an INIT or SPECIFICATION statement. In the latter case, it is the conjunction of all specification conjuncts that are state predicates.
- Next The specification's next-state action. It is specified by a NEXT statement or a SPECIFICATION statement. In the latter case, it is the action N such that there is a specification conjunct of the form  $\square[N]_v$ . There must not be more than one such conjunct.
- Temporal The conjunction of every specification conjunct that is neither a state predicate nor a box-action formula. It is usually the specification's liveness condition.
- Invariant The conjunction of every state predicate I that is either named by an INVARIANT statement or for which some property conjunct equals  $\Box I$ .

*ImpliedInit* The conjunction of every property conjunct that is a state predicate.

ImpliedAction The conjunction of every action  $[A]_v$  such that some property conjunct equals  $\square[A]_v$ .

Implied Temporal The conjunction of every property conjunct that is a simple temporal formula, but is not of the form  $\Box I$ , where I is a state predicate.

Constraint The conjunction of all state predicates named by CONSTRAINT statements.

ActionConstraint The conjunction of all actions named by ACTION-CONSTRAINT statements. An action constraint is similar to an ordinary constraint, except it eliminates possible transitions rather than states. An ordinary constraint P is equivalent to the action constraint P'.

## 14.3.1 Model-Checking Mode

TLC keeps two data structures: a directed graph  $\mathcal{G}$  whose nodes are states, and a queue (a sequence)  $\mathcal{U}$  of states. A *state in*  $\mathcal{G}$  means a state that is a node of the graph  $\mathcal{G}$ . The graph  $\mathcal{G}$  is the part of the state reachability graph that TLC has found so far, and  $\mathcal{U}$  contains all states in  $\mathcal{G}$  whose successors TLC has not yet computed. TLC's computation maintains the following invariants:

- The states of  $\mathcal{G}$  satisfy the *Constraint* predicate.
- For every state s in  $\mathcal{G}$ , the edge from s to s is in  $\mathcal{G}$ .
- If there is an edge in  $\mathcal{G}$  from state s to a different state t, then t is a successor state of s that satisfies the action constraint. In other words, the step  $s \to t$  satisfies  $Next \wedge ActionConstraint$ .
- Each state s of  $\mathcal{G}$  is reachable from an initial state (one that satisfies the *Init* predicate) by a path in  $\mathcal{G}$ .
- $\mathcal{U}$  is a sequence of distinct states that are nodes in  $\mathcal{G}$ .
- For every state s in  $\mathcal{G}$  that is not in  $\mathcal{U}$ , and for every state t satisfying Constraint such that the step  $s \to t$  satisfies  $Next \wedge ActionConstraint$ , the state t and the edge from s to t are in  $\mathcal{G}$ .

TLC executes the following algorithm, starting with  $\mathcal{G}$  and  $\mathcal{U}$  empty:

- 1. Check that every ASSUME in the specification is satisfied by the values assigned to the constant parameters.
- 2. Compute the set of initial states by evaluating the initial predicate *Init*, as described above in Section 14.2.6. For each initial state s found:

- (a) Evaluate the predicates *Invariant* and *ImpliedInit* in state s; report an error and stop if either is false.
- (b) If the predicate *Constraint* is true in state s, then add s to the queue  $\mathcal{U}$  and add node s and edge  $s \to s$  to the graph  $\mathcal{G}$ .
- 3. While  $\mathcal{U}$  is nonempty, do the following:
  - (a) Remove the first state from  $\mathcal{U}$  and let s be that state.
  - (b) Find the set T of all successor states of s by evaluating the next-state action starting from s, as described above in Section 14.2.6.
  - (c) If T is empty and the deadlock option is not selected, then report a deadlock error and stop.
  - (d) For each state t in T, do the following:
    - i. If *Invariant* is false in state t or *ImpliedAction* is false for the step  $s \to t$ , then report an error and stop.
    - ii. If the predicate Constraint is true in state t and the step  $s \to t$  satisfies ActionConstraint, then
      - A. If t is not in  $\mathcal{G}$ , then add it to the tail of  $\mathcal{U}$  and add the node t and the edge  $t \to t$  to  $\mathcal{G}$ .
      - B. Add the edge  $s \to t$  to  $\mathcal{G}$ .

TLC can use multiple threads, and steps 3(b)–(d) may be performed concurrently by different threads for different states s. See the description of the workers option on page 253 below.

If formula ImpliedTemporal is not equal to TRUE, then whenever it adds an edge  $s \to t$  in the procedure above, TLC evaluates all the predicates and actions that appear in formulas Temporal and ImpliedTemporal for the step  $s \to t$ . (It does this when adding any edge, including the self-loops  $s \to s$  and  $t \to t$  in steps 2(b) and 3(d)ii.A.)

Periodically during the computation of  $\mathcal{G}$ , and when it has finished computing  $\mathcal{G}$ , TLC checks the ImpliedTemporal property as follows. Let  $\mathcal{T}$  be the set consisting of every behavior  $\tau$  that is the sequence of states in an infinite path in  $\mathcal{G}$  starting with an initial state. (For example,  $\mathcal{T}$  contains the path  $s \to s \to s \to \ldots$  for every initial state s in  $\mathcal{G}$ .) Note that every behavior in  $\mathcal{T}$  satisfies  $Init \land \Box [Next]_{vars}$ . TLC checks that every behavior in  $\mathcal{T}$  also satisfies the formula  $Temporal \Rightarrow ImpliedTemporal$ . (This is conceptually what happens; TLC does not actually check each behavior separately.) See Section 14.3.5 on page 247 below for a discussion of why TLC's checking of the ImpliedTemporal property may not do what you expect.

The computation of  $\mathcal{G}$  terminates only if the set of reachable states is finite. Otherwise, TLC will run forever—that is, until it runs out of resources or is stopped.

See page 226 for the definition of reachable state. TLC does not always perform all three of the steps described above. It does step 2 only for a non-constant module, in which case the configuration file must specify an *Init* formula. TLC does step 3 only if the configuration file specifies a *Next* formula, which it must do if it specifies an *Invariant*, *ImpliedAction*, or *ImpliedTemporal* formula.

## 14.3.2 Simulation Mode

In simulation mode, TLC repeatedly constructs and checks individual behaviors of a fixed maximum length. The maximum length can be specified with the *depth* option, as described on page 251 below. (Its default value is 100 states.) In simulation mode, TLC runs until you stop it.

To create and check a behavior, TLC uses the procedure described above for constructing the graph  $\mathcal{G}$ —except with the following difference. After computing the set of initial states, and after computing the set T of successors for a state s, TLC randomly chooses an element of that set. If the element does not satisfy the constraint, then the computation of  $\mathcal{G}$  stops. Otherwise, TLC puts only that state in  $\mathcal{G}$  and  $\mathcal{U}$ , and checks the *Invariant* and the *ImpliedInit* or the *ImpliedAction* formula for it. (The queue  $\mathcal{U}$  isn't actually maintained, since it would never contain more than a single element.) The construction of  $\mathcal{G}$  stops, and the formula  $Temporal \Rightarrow ImpliedTemporal$  is checked, when the specified maximum number of states have been generated. TLC then repeats the procedure, starting with  $\mathcal{G}$  and  $\mathcal{U}$  empty.

TLC's choices are not strictly random, but are generated using a pseudorandom number generator from a randomly chosen seed. The seed and another value called the *aril* are printed if TLC finds an error. As described in Section 14.5.1 below, using the *key* and *aril* options, you can get TLC to generate the behavior that displayed the error.

# 14.3.3 Views and Fingerprints

In the description above of how TLC checks properties, I wrote that the nodes of the graph  $\mathcal{G}$  are states. That is not quite correct. The nodes of  $\mathcal{G}$  are values of a state function called the *view*. TLC's default view is the tuple of all declared variables, whose value determines the state. However, you can specify that the view should be some other state function myview by putting the statement

#### VIEW myview

in the configuration file, where myview is an identifier that is either defined or else declared to be a variable.

When TLC computes initial states, it puts their views rather than the states themselves in  $\mathcal{G}$ . (The view of a state s is the value of the VIEW state function in

Remember that we are using the term *state* informally to mean an assignment of values to declared variables, rather than to all variables. state s.) If there are multiple initial states with the same view, only one of them is put in the queue  $\mathcal{U}$ . Instead of inserting an edge from a state s to a state t, TLC inserts the edge from the view of s to the view of t. In step 3(d)ii.A in the algorithm above, TLC checks if the view of t is in  $\mathcal{G}$ .

When using a view other than the default one, TLC may stop before it has found all reachable states. For the states it does find, it correctly performs safety checks—that is, the Invariant, ImpliedInit, and ImpliedAction checks. Moreover, it prints out a correct counterexample (a finite sequence of states) if it finds an error in one of those properties. However, it may incorrectly check the ImpliedTemporal property. Because the graph  $\mathcal G$  that TLC is constructing is not the actual reachability graph, it may report an error in the ImpliedTemporal property when none exists, printing out a bogus counterexample.

Specifying a nonstandard view can cause TLC not to check many states. You should do it when there is no need to check different states that have the same view. The most likely alternate view is a tuple consisting of some, but not all, declared variables. For example, you may have added one or more variables to help debug the specification. Using the tuple of the original variables as the view lets you add debugging variables without increasing the number of states that TLC must explore. If the properties being checked do not mention the debugging variables, then TLC will find all reachable states of the original specification and will correctly check all properties.

In the actual implementation, the nodes of the graph  $\mathcal{G}$  are not the views of states, but *fingerprints* of those views. A TLC fingerprint is a 64-bit number generated by a "hashing" function. Ideally, the probability that two different views have the same fingerprint is  $2^{-64}$ , which is a very small number. However, it is possible for a *collision* to occur, meaning that TLC mistakenly thinks that two different views are the same because they have the same fingerprint. If this happens, TLC will not explore all the states that it should. In particular, with the default view, TLC will report that it has checked all reachable states when it hasn't.

When it terminates, TLC prints out two estimates of the probability that a fingerprint collision occurred. The first is based on the assumption that the probability of two different views having the same fingerprint is  $2^{-64}$ . (Under this assumption, if TLC generated n views with m distinct fingerprints, then the probability of a collision is about  $m*(n-m)*2^{-64}$ .) However, the process of generating states is highly nonrandom, and no known fingerprinting scheme can guarantee that the probability of any two distinct states generated by TLC having the same fingerprint is actually  $2^{-64}$ . So, TLC also prints an empirical estimate of the probability that a collision occurred. It is based on the observation that, if there was a collision, then it is likely that there was also a "near miss". The estimate is the maximum value of  $1/|f_1-f_2|$  over all pairs  $\langle f_1, f_2 \rangle$  of distinct fingerprints generated by TLC. In practice, the probability of collision turns out to be very small unless TLC is generating billions of distinct states.

Views and fingerprinting apply only to model-checking mode. In simulation mode, TLC ignores any VIEW statement.

## 14.3.4 Taking Advantage of Symmetry

The memory specifications of Chapter 5 are symmetric in the set *Proc* of processors. Intuitively, this means that permuting the processors doesn't change whether or not a behavior satisfies a specification. To define symmetry more precisely, we first need some definitions.

A permutation of a finite set S is a function whose domain and range both equal S. In other words,  $\pi$  is a permutation of S iff

$$(S = \text{Domain } \pi) \land (\forall w \in S : \exists v \in S : \pi[v] = w)$$

A permutation is a function that is a permutation of its (finite) domain. If  $\pi$  is a permutation of a set S of values and s is a state, let  $s^{\pi}$  be the state obtained from s by replacing each value v in S with  $\pi[v]$ . To see what  $s^{\pi}$  means, let's take as an example the permutation  $\pi$  of {"a", "b", "c"} such that  $\pi["a"] = "b"$ ,  $\pi["b"] = "c"$ , and  $\pi["c"] = "a"$ . Suppose that, in state s, the values of the variables s and s are

$$x=\langle\text{``b''},\text{``c''},\text{``d''}\rangle$$
  $y=[i\in\{\text{``a''},\text{``b''}\}\mapsto\text{if}\ i=\text{``a''}$  then 7 else 42]

Then in state  $s^{\pi}$ , the values of the variables x and y are

$$x=\langle\,\text{``c"},\,\text{``a"},\,\text{``d"}\,\rangle$$
  $y=[i\in\{\,\text{``b"},\,\text{``c"}\,\}\mapsto\text{if}\ i=\,\text{``b"}$  then 7 else 42]

This example should give you an intuitive idea of what  $s^{\pi}$  means; I won't try to define it rigorously. If  $\sigma$  is the behavior  $s_1, s_2, \ldots$ , let  $\sigma^{\pi}$  be the behavior  $s_1^{\pi}, s_2^{\pi}, \ldots$ 

We can now define what symmetry means. A specification *Spec* is *symmetric* with respect to a permutation  $\pi$  iff the following condition holds: for any behavior  $\sigma$ , formula *Spec* is satisfied by  $\sigma$  iff it is satisfied by  $\sigma^{\pi}$ .

The memory specifications of Chapter 5 are symmetric with respect to any permutation of Proc. This means that there is no need for TLC to check a behavior  $\sigma$  if it has already checked the behavior  $\sigma^{\pi}$  for some permutation  $\pi$  of Proc. (Any error revealed by  $\sigma$  would also be revealed by  $\sigma^{\pi}$ .) We can tell TLC to take advantage of this symmetry by putting the following statement in the configuration file:

#### SYMMETRY Perms

where Perms is defined in the module to equal Permutations(Proc), the set of all permutations of Proc. (The Permutations operator is defined in the TLC

module, described in Section 14.4 below.) This SYMMETRY statement causes TLC to modify the algorithm described on pages 241–242 so that it never adds a state s to its queue  $\mathcal{U}$  of unexamined states and to its state graph  $\mathcal{G}$  if  $\mathcal{G}$  already contains the state  $s^{\pi}$ , for some permutation  $\pi$  of Proc. If there are n processes, this reduces the number of states that TLC examines by a factor of n!.

The memory specifications of Chapter 5 are also symmetric with respect to any permutation of the set Adr of memory addresses. To take advantage of this symmetry as well as the symmetry with respect to permutations of processors, we define the symmetry set (the set specified by the SYMMETRY statement) to equal

#### $Permutations(Proc) \cup Permutations(Adr)$

In general, the SYMMETRY statement can specify an arbitrary symmetry set  $\Pi$ , each element of which is a permutation of a set of model values. More precisely, each element  $\pi$  in  $\Pi$  must be a permutation such that all the elements of DOMAIN  $\pi$  are assigned model values by the configuration file's CONSTANT statement. (If the configuration has no SYMMETRY statement, we take the symmetry set  $\Pi$  to be the empty set.)

To explain what TLC does when given an arbitrary symmetry set  $\Pi$ , I need a few more definitions. If  $\tau$  is a sequence  $\langle \pi 1, \ldots, \pi n \rangle$  of permutations in  $\Pi$ , let  $s^{\tau}$  equal  $(\ldots((s^{\pi 1})^{\pi 2})\ldots)^{\pi n}$ . (If  $\tau$  is the empty sequence, then  $s^{\tau}$  is defined to equal s.) Define the equivalence class  $\hat{s}$  of a state s to be the set of states  $s^{\tau}$  for all sequences  $\tau$  of permutations in  $\Pi$ . For any state s, TLC keeps only a single element of  $\hat{s}$  in  $\mathcal{U}$  and  $\mathcal{G}$ . This is accomplished by the following modifications to the algorithm on pages 241–242. In step 2(b), TLC adds the state s to  $\mathcal{U}$  and  $\mathcal{G}$  only if  $\mathcal{U}$  and  $\mathcal{G}$  do not already contain a state in  $\hat{s}$ . Step 3(d)ii is changed to

- A. If no element in  $\hat{t}$  is in  $\mathcal{G}$ , then add t to the tail of  $\mathcal{U}$  and add the node t and the edge  $t \to t$  to  $\mathcal{G}$ .
- B. Add the edge  $s \to tt$  to  $\mathcal{G}$ , where tt is the unique element of  $\hat{t}$  that is (now) in  $\mathcal{G}$ .

When a VIEW statement appears in the configuration file, these changes are modified as described in Section 14.3.3 above so that views rather than states are put in  $\mathcal{G}$ .

If the specification and the properties being checked are, indeed, symmetric with respect to all permutations in the symmetry set, then TLC's Invariant, ImpliedInit, and ImpliedAction checking will find and correctly report any error that they would have found had the SYMMETRY statement been omitted. However, TLC may perform ImpliedTemporal checking incorrectly—it may miss errors, report an error that doesn't exist, or report a real error with an incorrect counterexample. So, you should do ImpliedTemporal checking when using a SYMMETRY statement only if you understand exactly what TLC is doing.

If the specification and properties are not symmetric with respect to all permutations in the symmetry set, then TLC may be unable to print an error trace if it does find an error. In that case, it will print the error message

Failed to recover the state from its fingerprint.

The symmetry set is used only in model-checking mode. TLC ignores it in simulation mode.

## 14.3.5 Limitations of Liveness Checking

If a specification violates a safety property, then there is a finite behavior that displays the violation. That behavior can be generated with a finite model. It is therefore, in principle, possible to discover the violation with TLC. It may be impossible to discover a violation of a liveness property with any finite model. To see why, consider the following simple specification EvenSpec that starts with x equal to zero and repeatedly increments it by 2:

Safety properties were defined on page 87.

EvenSpec 
$$\stackrel{\triangle}{=}$$
  $(x=0) \land \Box [x'=x+2]_x \land WF_x(x'=x+2)$ 

Obviously, x never equals 1 in any behavior satisfying EvenSpec. So, EvenSpec does not satisfy the liveness property  $\diamondsuit(x=1)$ . Suppose we ask TLC to check if EvenSpec implies  $\diamondsuit(x=1)$ . To get TLC to terminate, we must provide a constraint that limits it to generating a finite number of reachable states. All the infinite behaviors satisfying  $(x=0) \land \Box [x'=x+2]_x$  that TLC generates will then end in an infinite number of stuttering steps. In any such behavior, action x'=x+2 is always enabled, but only a finite number of x'=x+2 steps occur, so  $WF_x(x'=x+2)$  is false. TLC will therefore not report an error because the formula

$$WF_x(x'=x+2) \Rightarrow \Diamond(x=1)$$

is satisfied by all the infinite behaviors it generates.

When doing temporal checking, make sure that your model will permit infinite behaviors that satisfy the specification's liveness condition. For example, consider the finite model of the alternating bit protocol specification defined by the configuration file of Figure 14.3 on page 227. You should convince yourself that it allows infinite behaviors that satisfy formula *ABFairness*.

It's a good idea to verify that TLC is performing the liveness checking you expect. Have it check a liveness property that the specification does not satisfy and make sure it reports an error.

#### MODULE TLC

LOCAL INSTANCE Naturals
LOCAL INSTANCE Sequences

The keyword LOCAL means that definitions from the instantiated module are not obtained by a module that extends TLC.

#### OPERATORS FOR DEBUGGING

```
Print(out, val) \stackrel{\triangle}{=} val Causes TLC to print the values out and val.

Assert(val, out) \stackrel{\triangle}{=} \text{IF } val = \text{TRUE THEN TRUE} Causes TLC to report an error and print out if val is not true.

JavaTime \stackrel{\triangle}{=} \text{CHOOSE } n: n \in Nat Causes TLC to print the current time, in milliseconds elapsed since 00:00 on 1 Jan 1970 UT, modulo 2^{31}.
```

#### OPERATORS FOR REPRESENTING FUNCTIONS AND SETS OF PERMUTATIONS

```
d:>e \triangleq [x \in \{d\} \mapsto e] The function f with domain \{d_1,\ldots,d_n\} such that f[d_i]=e_i, for i=1,\ldots,n can be written  \text{IF } x \in \text{DOMAIN } f \text{ THEN } f[x] \text{ ELSE } g[x]]  The set of permutations of S. Permutations(S) \triangleq \{f \in [S \to S] : \forall w \in S : \exists v \in S : f[v]=w\}  The set of permutations of S.
```

## AN OPERATOR FOR SORTING

```
SortSeq(s, \_ \prec \_) \triangleq \text{ The result of sorting sequence $s$ according to the ordering } \prec. Let Perm \triangleq \text{ Choose } p \in Permutations(1 ... Len(s)) : \forall i, j \in 1 ... Len(s) : (i < j) \Rightarrow (s[p[i]] \prec s[p[j]]) \lor (s[p[i]] = s[p[j]]) In [i \in 1 ... Len(s) \mapsto s[Perm[i]]]
```

Figure 14.5: The standard module *TLC*.

# 14.4 The *TLC* Module

The standard TLC module, in Figure 14.5 on this page, defines operators that are handy when using TLC. The module on which you run TLC usually EXTENDS the TLC module, which is overridden by its Java implementation.

Module TLC begins with the statement

Module overriding is explained above in Section 14.2.5.

LOCAL INSTANCE Naturals

As explained on page 171, this is like an EXTENDS statement, except that the definitions included from the *Naturals* module are not obtained by any other module that extends or instantiates module *TLC*. Similarly, the next statement locally instantiates the *Sequences* module.

Module TLC next defines three operators Print, Assert, and JavaTime. They are of no use except in running TLC, when they can help you track down problems.

The operator Print is defined so that Print(out, val) equals val. But when TLC evaluates this expression, it prints the values of out and val. You can add Print expressions to a specification to help locate an error. For example, if your specification contains

```
∧ Print("a", TRUE)
∧ P
∧ Print("b", TRUE)
```

and TLC prints the "a" but not the "b" before reporting an error, then the error happened while TLC was evaluating P. If you know where the error is but don't know why it's occurring, you can add Print expressions to give you more information about what values TLC has computed.

To understand what gets printed when, you must know how TLC evaluates expressions, which is explained above in Sections 14.2 and 14.3. TLC usually evaluates an expression many times, so inserting a *Print* expression in the specification can produce a lot of output. One way to limit the amount of output is to put the *Print* expression inside an IF/THEN expression, so it is executed only in interesting cases.

The TLC module next defines the operator Assert so Assert(val, out) equals true if val equals true. If val does not equal true, evaluating Assert(val, out) causes TLC to print the value of out and to halt. (In this case, the value of Assert(val, out) is irrelevant.)

Next, the operator JavaTime is defined to equal an arbitrary natural number. However, TLC does not obey the definition of JavaTime when evaluating it. Instead, evaluating JavaTime yields the time at which the evaluation takes place, measured in milliseconds elapsed since 00:00 Universal Time on 1 January 1970, modulo  $2^{31}$ . If TLC is generating states slowly, using the JavaTime operator in conjunction with Print expressions can help you understand why. If TLC is spending too much time evaluating an operator, you may be able to replace the operator's definition with an equivalent one that TLC can evaluate more efficiently. (See Section 14.2.3 on page 234.)

The TLC module next defines the operators: > and @@ so that the expression

```
d_1 :> e_1 @@ \dots @@ d_n :> e_n
```

is the function f with domain  $\{d_1, \ldots, d_n\}$  such that  $f[d_i] = e_i$ , for  $i = 1, \ldots, n$ . For example, the sequence  $\langle \text{"ab"}, \text{"cd"} \rangle$ , which is a function with domain  $\{1, 2\}$ , can be written as

```
1 :> "ab" @@ 2 :> "cd"
```

TLC uses these operators to represent function values that it prints when evaluating a *Print* expression or reporting an error. However, it usually prints values the way they appear in the specification, so it usually prints a sequence as a sequence, not in terms of the :> and @@ operators.

Next comes the definition of Permutations(S) to be the set of all permutations of S, if S is a finite set. The Permutations operator can be used to specify a set of permutations for the SYMMETRY statement described in Section 14.3.4 above. More complicated symmetries can be expressed by defining a set  $\{\pi_1, \ldots, \pi_n\}$  of permutations, where each  $\pi_i$  is written as an explicit function using the :> and @@ operators. For example, consider a specification of a memory system in which each address is in some way associated with a processor. The specification would be symmetric under two kinds of permutations: ones that permute addresses associated with the same processor, and ones that permute the processors along with their associated addresses. Suppose we tell TLC to use two processors and four addresses, where addresses a11 and a12 are associated with processor p1 and addresses a21 and a22 are associated with processor p2. We can get TLC to take advantage of the symmetries by giving it the following set of permutations as the symmetry set:

The permutation p1:>p2 @@ ... @@ a22:>a12 interchanges the processors and their associated addresses. The permutation that just interchanges a21 and a22 need not be specified explicitly because it is obtained by interchanging the processors, interchanging a11 and a12, and interchanging the processors again.

The TLC module ends by defining the operator SortSeq, which can be used to replace operator definitions with ones that TLC can evaluate more efficiently. If s is a finite sequence and  $\prec$  is a total ordering relation on its elements, then  $SortSeq(s, \prec)$  is the sequence obtained from s by sorting its elements according to  $\prec$ . For example,  $SortSeq(\langle 3,1,3,8\rangle, >)$  equals  $\langle 8,3,3,1\rangle$ . The Java implementation of SortSeq allows TLC to evaluate it more efficiently than a user-defined sorting operator. For example, here's how we can use SortSeq to define an operator FastSort to replace the Sort operator defined on page 235.

```
FastSort(S) \triangleq \\ \text{LET } MakeSeq[SS \in \text{SUBSET } S] \triangleq \\ \text{IF } SS = \{\} \text{ THEN } \langle \rangle \\ \text{ELSE } \text{LET } ss \triangleq \text{CHOOSE } ss \in SS : \text{TRUE } \\ \text{IN } Append(MakeSeq[SS \setminus \{ss\}], ss) \\ \text{IN } SortSeq(MakeSeq[S], <)
```

# 14.5 How to Use TLC

## 14.5.1 Running TLC

Exactly how you run TLC depends on what operating system you are using and how it is configured. You will probably type a command of the form

program\_name options spec\_file

where

program\_name is specific to your system. It might be java tlatk.TLC.

 $spec\_file$  is the name of the file containing the TLA<sup>+</sup> specification. Each TLA<sup>+</sup> module named M that appears in the specification must be in a separate file named M.tla. The extension .tla may be omitted from  $spec\_file$ .

options is a sequence consisting of zero or more of the following options:

#### -deadlock

Tells TLC not to check for deadlock. Unless this option is specified, TLC will stop if it finds a deadlock—that is, a reachable state with no successor state.

#### -simulate

Tells TLC to run in simulation mode, generating randomly chosen behaviors, instead of generating all reachable states. (See Section 14.3.2 above.)

#### -depth num

This option causes TLC to generate behaviors of length at most *num* in simulation mode. Without this option, TLC will generate runs of length at most 100. This option is meaningful only when the *simulate* option is used.

## -seed num

In simulation mode, the behaviors generated by TLC are determined by the initial seed given to a pseudorandom number generator. Normally, the seed is generated randomly. This option causes TLC to let the seed be num, which must be an integer from  $-2^{63}$  to  $2^{63} - 1$ . Running TLC twice in simulation mode with the same seed and aril (see the aril option below) will produce identical results. This option is meaningful only when using the simulate option.

#### -aril num

This option causes TLC to use *num* as the *aril* in simulation mode. The aril is a modifier of the initial seed. When TLC finds an error in simulation mode, it prints out both the initial seed and an aril

number. Using this initial seed and aril will cause the first trace generated to be that error trace. Adding *Print* expressions will usually not change the order in which TLC generates traces. So, if the trace doesn't tell you what went wrong, you can try running TLC again on just that trace to print out additional information.

#### -coverage num

This option causes TLC to print "coverage" information every num minutes and at the end of its execution. For every action conjunct that "assigns a value" to a variable, TLC prints the number of times that conjunct has actually been used in constructing a new state. The values it prints may not be accurate, but their magnitude can provide useful information. In particular, a value of 0 indicates part of the next-state action that was never "executed". This might indicate an error in the specification, or it might mean that the model TLC is checking is too small to exercise that part of the action.

#### -recover run\_id

This option causes TLC to start executing the specification not from the beginning, but from where it left off at the last checkpoint. When TLC takes a checkpoint, it prints the run identifier. (That identifier is the same throughout an execution of TLC.) The value of  $run\_id$  should be that run identifier.

#### -cleanup

TLC creates a number of files when it runs. When it completes, it erases all of them. If TLC finds an error, or if you stop it before it finishes, TLC can leave some large files around. The *cleanup* option causes TLC to delete all files created by previous runs. Do not use this option if you are currently running another copy of TLC in the same directory; if you do, it can cause the other copy to fail.

#### -difftrace num

When TLC finds an error, it prints an error trace. Normally, that trace is printed as a sequence of complete states, where a state lists the values of all declared variables. The *difftrace* option causes TLC to print an abridged version of each state, listing only the variables whose values are different than in the preceding state. This makes it easier to see what is happening in each step, but harder to find the complete state.

#### -terse

Normally, TLC completely expands values that appear in error messages or in the output from evaluating Print expressions. The terse option causes TLC instead to print partially evaluated, shorter versions of these values.

#### -workers num

Steps 3(b)-(d) of the TLC execution algorithm described on pages 241–242 can be speeded up on a multiprocessor computer by the use of multiple threads. This option causes TLC to use *num* threads when finding reachable states. There is no reason to use more threads than there are actual processors on your computer. If the option is omitted, TLC uses a single thread.

#### -config config\_file

Specifies that the configuration file is named *config\_file*, which must be a file with extension .cfg. The extension .cfg may be omitted from *config\_file*. If this option is omitted, the configuration file is assumed to have the same name as  $spec_file$ , except with the extension .cfg.

#### -nowarning

There are TLA<sup>+</sup> expressions that are legal but are sufficiently unlikely that their presence probably indicates an error. For example, the expression  $[f \ \text{EXCEPT} \ ![v] = e]$  is probably incorrect if v is not an element of the domain of f. (In this case, the expression just equals f.) TLC normally issues a warning when it encounters such an unlikely expression; this option suppresses these warnings.

# 14.5.2 Debugging a Specification

When you write a specification, it usually contains errors. The purpose of running TLC is to find as many of those errors as possible. We hope an error in the specification will cause TLC to report an error. The challenge of debugging is to find the error in the specification that caused the error reported by TLC. Before addressing this challenge, let's first examine TLC's output when it finds no error.

## TLC's Normal Output

When you run TLC, the first thing it prints is the version number and creation date:

TLC Version 2.12 of 26 May 2003

TLC's messages may differ in format from the ones described here.

Always include this information when reporting any problems with TLC. Next, TLC describes the mode in which it's being run. The possibilities are

## Model-checking

in which it is exhaustively checking all reachable states, or

Running Random Simulation with seed 1901803014088851111.

in which it is running in simulation mode, using the indicated seed. (Seeds are described on pages 251-252.) Let's suppose it's running in model-checking mode. If you asked TLC to do liveness checking, it will now print something like

Implied-temporal checking--relative complexity = 8.

The time TLC takes for liveness checking is approximately proportional to the relative complexity. Even with a relative complexity of 1, checking liveness takes longer than checking safety. So, if the relative complexity is not small, TLC will probably take a very long time to complete, unless the model is very small. In simulation mode, a large complexity means that TLC will not be able to simulate very many behaviors. The relative complexity depends on the number of terms and the size of sets being quantified over in the temporal formulas.

TLC next prints a message like

Finished computing initial states:
4 states generated, with 2 of them distinct.

This indicates that, when evaluating the initial predicate, TLC generated 4 states, among which there were 2 distinct ones. TLC then prints one or more messages such as

Progress(9): 2846 states generated, 984 distinct states found. 856 states left on queue.

This message indicates that TLC has thus far constructed a state graph  $\mathcal G$  of diameter<sup>2</sup> 9, that it has generated and examined 2846 states, finding 984 distinct ones, and that the queue  $\mathcal U$  of unexplored states contains 856 states. After running for a while, TLC generates these progress reports about once every five minutes. For most specifications, the number of states on the queue increases monotonically at the beginning of the execution and decreases monotonically at the end. The progress reports therefore provide a useful guide to how much longer the execution is likely to take.

When TLC successfully completes, it prints

Model checking completed. No error has been found.

It then prints something like

 $\mathcal{G}$  and  $\mathcal{U}$  are described in Section 14.3.1 on page 241.

<sup>&</sup>lt;sup>2</sup>The diameter of  $\mathcal{G}$  is the smallest number d such that every state in  $\mathcal{G}$  can be reached from an initial state by a path containing at most d states. It is the depth TLC has reached in its breadth-first exploration of the set of states. When using multiple threads (specified with the workers option), the diameter TLC reports may not be quite correct.

Estimates of the probability that TLC did not check all reachable states because two distinct states had the same fingerprint:

```
calculated (optimistic): .000003
based on the actual fingerprints: .00007
```

As explained on page 244, these are TLC's two estimates of the probability of a fingerprint collision. Finally, TLC prints a message like

```
2846 states generated, 984 distinct states found, 0 states left on queue.
The state graph has diameter 15.
```

with the total number of states and the diameter of the state graph. While TLC is running, it may also print a message such as

```
-- Checkpointing run states/99-05-20-15-47-55 completed
```

This indicates that it has written a checkpoint that you can use to restart TLC in the event of a computer failure. (As explained in Section 14.5.3 on page 260, checkpoints have other uses as well.) The run identifier

```
states/99-05-20-15-47-55
```

is used with the *recover* option to restart TLC from where the checkpoint was taken. If only part of this message was printed—for example, because your computer crashed while TLC was taking the checkpoint—there is a slight chance that all the checkpoints are corrupted and you must start TLC again from the beginning.

## **Error Reports**

The first problems you find in your specification will probably be syntax errors. TLC reports them with

```
ParseException in parseSpec:
```

followed by the error message generated by the Syntactic Analyzer. Chapter 12 explains how to interpret the analyzer's error messages. Running your specification through the analyzer as you write it will catch a lot of simple errors quickly.

As explained in Section 14.3.1 above, TLC executes three basic phases. In the first phase, it checks assumptions; in the second, it computes the initial states; and in the third, it generates the successor states of states on the queue  $\mathcal U$  of unexplored states. You can tell if it has entered the third phase by whether or not it has printed the "initial states computed" message.

TLC's most straightforward error report occurs when it finds that one of the properties it is checking does not hold. Suppose we introduce an error into our alternating bit specification (Figure 14.1 on pages 223 and 224) by replacing the first conjunct of the invariant ABTypeInv with

```
\land msgQ \in Seq(Data)
```

TLC quickly finds the error and prints

```
Invariant ABTypeInv is violated
```

/\ msgQ = << << 1, d1 >> >>

It next prints a minimal-length<sup>3</sup> behavior that leads to the state not satisfying the invariant:

```
The behavior up to this point is:
STATE 1: <Initial predicate>
/ rBit = 0
/\ sBit = 0
/\ ackQ = <<
             >>
/\ rcvd = d1
/\ sent = d1
/\ sAck = 0
/\ msgQ = << >>
STATE 2: <Action at line 66 in AlternatingBit>
/ rBit = 0
/\ sBit = 1
/\ ackQ = <<
/ rcvd = d1
/\ sent = d1
/\ sAck = 0
```

Note that TLC indicates which part of the next-state action allows the step that produces each state.

TLC prints each state as a TLA<sup>+</sup> predicate that determines the state. When printing a state, TLC describes functions using the operators :> and @@ defined in the TLC module. (See Section 14.4 on page 248.)

The hardest errors to locate are usually the ones detected when TLC is forced to evaluate an expression that it can't handle, or one that is "silly" because its value is not specified by the semantics of  $TLA^+$ . As an example, let's introduce a typical "off-by-one" error into the alternating bit protocol by replacing the second conjunct in the definition of Lose with

$$\exists \ i \in 1 \dots Len(q): \\ q' = [j \in 1 \dots (Len(q)-1) \mapsto \text{if} \ j < i \ \text{Then} \ q[j-1] \\ \text{ELSE} \ q[j]]$$

<sup>&</sup>lt;sup>3</sup>When using multiple threads, it is possible, though unlikely, for there to be a shorter behavior that also violates the invariant.

If q has length greater than 1, then this defines Lose(q)[1] to equal q[0], which is a nonsensical value if q is a sequence. (The domain of a sequence q is the set  $1 \dots Len(q)$ , which does not contain 0.) Running TLC produces the error message

```
Error: Applying tuple << << 1, d1 >>, << 1, d1 >> >> to integer 0 which is out of domain.
```

It then prints a behavior leading to the error. TLC finds the error when evaluating the next-state action to compute the successor states for some state s, and s is the last state in that behavior. Had the error occurred when evaluating the invariant or the implied-action, TLC would have been evaluating it on the last state or step of the behavior.

Finally, TLC prints the location of the error:

```
The error occurred when TLC was evaluating the nested expressions at the following positions:

O. Line 57, column 7 to line 59, column 60 in AlternatingBit

Line 58, column 55 to line 58, column 60 in AlternatingBit
```

The first position identifies the second conjunct of the definition of Lose; the second identifies the expression q[j-1]. This tells you that the error occurred while TLC was evaluating q[j-1], which it was doing as part of the evaluation of the second conjunct of the definition of Lose. You must infer from the printed trace that it was evaluating the definition of Lose while evaluating the action LoseMsg. In general, TLC prints a tree of nested expressions—higher-level ones first. It seldom locates the error as precisely as you would like; often it just narrows it down to a conjunct or disjunct of a formula. You may need to insert Print expressions to locate the problem. See the discussion on page 259 for further advice on locating errors.

# 14.5.3 Hints on Using TLC Effectively

## Start Small

The constraint and the assignment of values to the constant parameters define a model of the specification. How long it takes TLC to check a specification depends on the specification and the size of the model. Running on a 600MHz work station, TLC finds about 700 distinct reachable states per second for the alternating bit protocol specification. For some specifications, the time it takes TLC to generate a state grows with the size of the model; it can also increase as the generated states become more complicated. For some specifications run on larger models, TLC finds fewer than one reachable state per second.

You should always begin testing a specification with a tiny model, which TLC can check quickly. Let sets of processes and of data values have only one element; let queues be of length one. A specification that has not been tested probably has lots of errors. A small model will quickly catch most of the simple ones. When a very small model reveals no more errors, you can then run TLC with larger models to try to catch more subtle errors.

One way to figure out how large a model TLC can handle is to estimate the approximate number of reachable states as a function of the parameters. However, this can be hard. If you can't do it, increase the model size very gradually. The number of reachable states is typically an exponential function of the model's parameters; and the value of  $a^b$  grows very fast with increasing values of b.

Many systems have errors that will show up only on models too large for TLC to check exhaustively. After having TLC model check your specification on as large a model as your patience allows, you can run it in simulation mode on larger models. Random simulation is not an effective way to catch subtle errors, but it's worth trying; you might get lucky.

## Be Suspicious of Success

Section 14.3.5 on page 247 explains why you should be suspicious if TLC does not find a violation of a liveness property; the finite model may mask errors. You should also be suspicious if TLC finds no error when checking safety properties. It's very easy to satisfy a safety property by simply doing nothing. For example, suppose we forgot to include the SndNewValue action in the alternating bit protocol specification's next-state action. The sender would then never try to send any values. But the resulting specification would still satisfy the protocol's correctness condition, formula ABCSpec of module ABCorrectness. (The specification doesn't require that values must be sent.)

The coverage option described on page 252 provides one way to catch such problems. Another way is to make sure that TLC finds errors in properties that should be violated. For example, if the alternating bit protocol is sending messages, then the value of *sent* should change. You can verify that it does change by checking that TLC reports a violation of the property

$$\forall d \in Data : (sent = d) \Rightarrow \Box(sent = d)$$

A good sanity check is to verify that TLC finds states that are reached only by performing a number of operations. For example, the caching memory specification of Section 5.6 should have reachable states in which a particular processor has both a read and two write operations in the memQ queue. Reaching such a state requires a processor to perform two writes followed by a read to an uncached address. We can verify that such a state is reachable by having TLC find a violation of an invariant declaring that there aren't a read and two writes for

the same processor in memQ. (Of course, this requires a model in which memQ can be large enough.) Another way to check that certain states are reached is by using the Print operator inside an IF/THEN expression in an invariant to print a message when a suitable state is reached.

## Let TLC Help You Figure Out What Went Wrong

When TLC reports that an invariant is violated, it may not be obvious what part of the invariant is false. If you give separate names to the conjuncts of your invariant and list them separately in the configuration file's INVARIANT statement, TLC will tell you which conjunct is false. However, it may be hard to see why even an individual conjunct is false. Instead of spending a lot of time trying to figure it out by yourself, it's easier to add *Print* expressions and let TLC tell you what's going wrong.

If you rerun TLC from the beginning with a lot of *Print* expressions, it will print output for every state it checks. Instead, you should start TLC from the state in which the invariant is false. Define a predicate, say *ErrorState*, that describes this state, and modify the configuration file to use *ErrorState* as the initial predicate. Writing the definition of *ErrorState* is easy—just copy the last state in TLC's error trace.<sup>4</sup>

You can use the same trick if any safety property is violated, or if TLC reports an error when evaluating the next-state action. For an error in a property of the form  $\Box[A]_v$ , rerun TLC using the next-to-last state in the error trace as the initial predicate, and using the last state in the trace, with the variable names primed, as the next-state action. To find an error that occurs when evaluating the next-state action, use the last state in the error trace as the initial predicate. (In this case, TLC may find several successor states before reporting the error.)

If you have introduced model values in the configuration file, they will undoubtedly appear in the states printed by TLC. So, if you are to copy those states into the module, you will have to declare the model values as constant parameters and then assign to each of these parameters the model value of the same name. For example, the configuration file we used for the alternating bit protocol introduces model values d1 and d2. So, we would add to module MCAlternatingBit the declaration

Constants d1, d2

and add to the CONSTANT statement of the configuration file the assignments

$$d1 = d1$$
  $d2 = d2$ 

which assign to the constant parameters d1 and d2 the model values d1 and d2, respectively.

<sup>&</sup>lt;sup>4</sup>Defining *ErrorState* is not so easy if you use the *difftrace* option, which is a reason for not using that option.

## Don't Start Over After Every Error

After you've eliminated the errors that are easy to find, TLC may have to run for a long time before finding an error. Very often, it takes more than one try to fix an error properly. If you start TLC from the beginning after correcting an error, it may run for a long time only to report that you made a silly mistake in the correction. If the error was discovered when taking a step from a correct state, then it's a good idea to check your correction by starting TLC from that state. As explained above, you do this by defining a new initial predicate that equals the state printed by TLC.

Another way to avoid starting from scratch after an error is by using checkpoints. A checkpoint saves the current state graph  $\mathcal{G}$  and queue  $\mathcal{U}$  of unexplored states. It does not save any other information about the specification. You can restart TLC from a checkpoint even if you have changed the specification, as long as the specification's variables and the values that they can assume haven't changed. More precisely, you can restart from a checkpoint iff the view of any state computed before the checkpoint has not changed and the symmetry set is the same. When you correct an error that TLC found after running for a long time, you may want to use the *recover* option (page 252) to continue TLC from the last checkpoint instead of having it recheck all the states it has already checked.<sup>5</sup>

The view and symmetry set are defined in Sections 14.3.3 and 14.3.4, respectively.

## Check Everything You Can

Verify that your specification satisfies all the properties you think it should. For example, you shouldn't be content to check that the alternating bit protocol specification satisfies the higher-level specification ABCSpec of module ABCorrectness. You should also check lower-level properties that you expect it to satisfy. One such property, revealed by studying the algorithm, is that there should never be more than two different messages in the msgQ queue. So, we can check that the following predicate is an invariant:

$$Cardinality(\{msgQ[i]: i \in 1 ... Len(msgQ)\}) \le 2$$

(We must add the definition of *Cardinality* to module *MCAlternatingBit* by adding *FiniteSets* to its EXTENDS statement.)

It's a good idea to check as many invariance properties as you can. If you think that some state predicate should be an invariant, let TLC test if it is. Discovering that the predicate isn't an invariant may not reveal an error, but it will probably teach you something about your specification.

 $<sup>^5</sup>$ Some states in the graph  $\mathcal G$  may not be saved by a checkpoint; they will be rechecked when restarting from the checkpoint.

#### Be Creative

Even if a specification seems to lie outside the realm of what it can handle, TLC may be able to help check it. For example, suppose a specification's next-state action has the form  $\exists n \in Nat : A(n)$ . TLC cannot evaluate quantification over an infinite set, so it apparently can't deal with this specification. However, we can enable TLC to evaluate the quantified formula by using the configuration file's CONSTANT statement to replace Nat with the finite set  $0 \dots n$ , for some n. This replacement profoundly changes the specification's meaning. However, it might nonetheless allow TLC to reveal errors in the specification. Never forget that your objective in using TLC is not to verify that a specification is correct; it's to find errors.

Replacement is explained in Section 14.2.3.

## Use TLC as a TLA<sup>+</sup> Calculator

Misunderstanding some aspect of  $TLA^+$  can lead to errors in your specification. Use TLC to check your understanding of  $TLA^+$  by running it on small examples. TLC checks assumptions, so you can turn it into a  $TLA^+$  calculator by having it check a module with no specification, only ASSUME statements. For example, if g equals

$$[f \text{ EXCEPT } ![d] = e_1, ![d] = e_2]$$

what is the value of g[d]? You can ask TLC by letting it check a module containing

Assume let 
$$f \triangleq [i \in 1...10 \mapsto 1]$$
 
$$g \triangleq [f \text{ except } ![2] = 3, \ ![2] = 4]$$
 In  $Print(g[2], \text{true})$ 

You can have it verify that  $(F \Rightarrow G) \equiv (\neg F \lor G)$  is a tautology by checking

ASSUME 
$$\forall F, G \in BOOLEAN : (F \Rightarrow G) \equiv (\neg F \lor G)$$

TLC can even look for counterexamples to a conjecture. Can every set be written as the disjunction of two different sets? Check it for all subsets of  $1 \dots 4$  with

```
ASSUME \forall S \in \text{SUBSET} (1 ... 4): IF \exists T, U \in \text{SUBSET} (1 ... 4): (T \neq U) \land (S = T \cup U) THEN TRUE ELSE Print(S, \text{TRUE})
```

When TLC is run just to check assumptions, it may need no information from the configuration file. But you must provide a configuration file, even if that file is empty.

# 14.6 What TLC Doesn't Do

We would like TLC to generate all the behaviors that satisfy a specification. But no program can do this for an arbitrary specification. I have already mentioned some limitations of TLC. There are other limitations that you may stumble on. One of them is that the Java classes that override the *Naturals* and *Integers* modules handle only numbers in the interval  $-2^{31}$ ..  $(2^{31}-1)$ ; TLC reports an error if any computation generates a value outside this interval.

TLC can't generate all behaviors satisfying an arbitrary specification, but it might achieve the easier goal of ensuring that every behavior it does generate satisfies the specification. However, for reasons of efficiency, TLC doesn't always meet this goal. It deviates from the semantics of TLA<sup>+</sup> in two ways.

The first deviation is that TLC doesn't preserve the precise semantics of CHOOSE. As explained in Section 16.1, if S equals T, then CHOOSE  $x \in S: P$  should equal CHOOSE  $x \in T: P$ . However, TLC guarantees this only if S and T are syntactically the same. For example, TLC might compute different values for the two expressions

CHOOSE 
$$x \in \{1, 2, 3\} : x < 3$$
 CHOOSE  $x \in \{3, 2, 1\} : x < 3$ 

A similar violation of the semantics of TLA<sup>+</sup> exists with CASE expressions, whose semantics are defined (in Section 16.1.4) in terms of CHOOSE.

The second part of the semantics of TLA<sup>+</sup> that TLC does not preserve is the representation of strings. In TLA<sup>+</sup>, the string "abc" is a three-element sequence—that is, a function with domain {1, 2, 3}. TLC treats strings as primitive values, not as functions. It thus considers the legal TLA<sup>+</sup> expression "abc" [2] to be an error.

# 14.7 The Fine Print

This section describes in detail two aspects of TLC that were sketched above: the grammar of the configuration file, and the precise definition of TLC values.

# 14.7.1 The Grammar of the Configuration File

The grammar of TLC's configuration file is described in the TLA<sup>+</sup> module ConfigFileGrammar in Figure 14.6 on the next page. More precisely, the set of sentences ConfigGrammar.File, where ConfigGrammar is defined in the module, describes all syntactically correct configuration files from which comments have been removed. The ConfigFileGrammar module extends the BNFGrammars module, which is explained above in Section 11.1.4 (page 179).

Here are some additional restrictions on the configuration file that are not specified by module *ConfigFileGrammar*. There can be at most one INIT and

```
- Module ConfigFileGrammar —
EXTENDS BNFGrammars
                            LEXEMES
Letter \stackrel{\triangle}{=} OneOf("abcdefghijklmnopqrstuvwxyz\_ABCDEFGHIJKLMNOPQRSTUVWXYZ")
Num \triangleq OneOf("0123456789")
LetterOrNum \triangleq Letter \cup Num
               \triangleq LetterOrNum \cup OneOf("\sim ! @ # \ \% ^ & *-+=|() { } [], :; '' <> .?/")
AnyChar
SingularKW \triangleq \{\text{"SPECIFICATION"}, \text{"INIT"}, \text{"NEXT"}, \text{"VIEW"}, \text{"SYMMETRY"}\}
PluralKW
   {"CONSTRAINT", "CONSTRAINTS", "ACTION-CONSTRAINT", "ACTION-CONSTRAINTS",
    "INVARIANT", "INVARIANTS", "PROPERTY", "PROPERTIES"}
Keyword \triangleq SingularKW \cup PluralKW \cup \{\text{"CONSTANT"}, \text{"CONSTANTS"}\}
AnyIdent \triangleq LetterOrNum^* \& Letter \& LetterOrNum^*
          \triangleq AnyIdent \setminus Keyword
ConfigGrammar \triangleq
                          THE BNF GRAMMAR
  LET P(G) \triangleq
         \land G.File ::= G.Statement^+
         \land G.Statement ::= Tok(SingularKW) \& Tok(Ident)
                             | Tok(PluralKW) \& Tok(Ident)^*
                                  Tok({"CONSTANT", "CONSTANTS"})
                               & (G.Replacement \mid G.Assignment)^*
         \land G.Replacement ::= Tok(Ident) \& tok("<-") \& Tok(AnyIdent)
         \land G.Assignment ::= Tok(Ident) \& tok("=") \& G.IdentValue
         \land G.IdentValue ::=
                                  Tok(AnyIdent) \mid G.Number \mid G.String
                                      tok("{")
                                  & (Nil \mid G.IdentValue \& (tok(",") \& G.IdentValue)*)
                                  & tok("}")
         \land G.Number ::= (Nil \mid tok("-")) \& Tok(Num^+)
         \land G.String ::= tok(""") \& Tok(AnyChar^*) \& tok(""")
       LeastGrammar(P)
```

**Figure 14.6:** The BNF grammar of the configuration file.

one NEXT statement. There can be one SPECIFICATION statement, but only if there is no INIT or NEXT statement. (See page 243 in Section 14.3.1 for conditions on when these statements must appear.) There can be at most one VIEW statement and at most one SYMMETRY statement. Multiple instances of other statements are allowed. For example, the two statements

```
INVARIANT Inv1
INVARIANT Inv2 Inv3
```

specify that TLC is to check the three invariants Inv1, Inv2, and Inv3. These statements are equivalent to the single statement

INVARIANT Inv1 Inv2 Inv3

## 14.7.2 Comparable TLC Values

Section 14.2.1 (page 230) describes TLC values. That description is incomplete because it does not define exactly when values are comparable. The precise definition is that two TLC values are comparable iff the following rules imply that they are:

- Two primitive values are comparable iff they have the same value type.
   This rule implies that "abc" and "123" are comparable, but "abc" and 123 are not.
- 2. A model value is comparable with any value. (It is equal only to itself.)
- 3. Two sets are comparable if they have different numbers of elements, or if they have the same numbers of elements and all the elements in one set are comparable with all the elements in the other.
  - This rule implies that  $\{1\}$  and  $\{"a", "b"\}$  are comparable and that  $\{1, 2\}$  and  $\{2, 3\}$  are comparable. However,  $\{1, 2\}$  and  $\{"a", "b"\}$  are not comparable.
- 4. Two functions f and g are comparable iff (i) their domains are comparable and (ii) if their domains are equal, then f[x] and g[x] are comparable for every element x in their domain.
  - This rule implies that  $\langle 1,2 \rangle$  and  $\langle \text{"a"},\text{"b"},\text{"c"} \rangle$  are comparable, and that  $\langle 1,\text{"a"} \rangle$  and  $\langle 2,\text{"bc"} \rangle$  are comparable. However,  $\langle 1,2 \rangle$  and  $\langle \text{"a"},\text{"b"} \rangle$  are not comparable.

# ${\bf Part~IV}$ ${\bf The~TLA}^+ {\bf Language}$

This part of the book describes TLA<sup>+</sup> in detail. Chapter 15 explains the syntax; Chapters 16 and 17 explain the semantics; and Chapter 18 contains the standard modules. Almost all of the TLA<sup>+</sup> language has already been described—mainly through examples. In fact, most of the language was described in Chapters 1–6. This part gives complete specification of the language.

A completely formal specification of  $TLA^+$  would consist of a formal definition of the set of legal (syntactically well-formed) modules, and a precisely defined meaning operator that assigns to every legal module M its mathematical meaning  $[\![M]\!]$ . Such a specification would be quite long and of limited interest. Instead, I have tried to provide a fairly informal specification that is detailed enough to show mathematically sophisticated readers how they could write a completely formal one.

These chapters are heavy going, and few people will want to read them completely. However, I hope they can serve as a reference manual for anyone who reads or writes TLA<sup>+</sup> specifications. If you have a question about the finer details of the syntax or the meaning of some part of the language, you should be able to find the answer here.

Tables 1–8 on the next page through page 273 provide a tiny reference manual. Tables 1–4 very briefly describe all the built-in operators of TLA<sup>+</sup>. Table 5 lists all the user-definable operator symbols and indicates which ones are already used by the standard modules. It's a good place to look when choosing notation for your specification. Table 6 gives the precedence of the operators; it is explained in Section 15.2.1 on page 283. Table 7 lists all operators defined by the standard modules. Finally, Table 8 shows how to type any symbol that doesn't have an obvious ASCII equivalent.

```
Logic
   \wedge \vee \neg \Rightarrow \equiv
   TRUE FALSE BOOLEAN [the set {TRUE, FALSE}]
   \forall x: p \quad \exists x: p \quad \forall x \in S: p \quad (1) \quad \exists x \in S: p \quad (1)
   CHOOSE x:p [An x satisfying p] CHOOSE x \in S:p [An x in S satisfying p]
Sets
   = \ \neq \ \in \ \notin \ \cup \ \cap \ \subseteq \ \setminus \ [\text{set difference}]
   \{e_1,\ldots,e_n\}
                        [Set consisting of elements e_i]
   \{x \in S : p\}^{(2)} [Set of elements x in S satisfying p]
   \{e: x \in S\} (1) [Set of elements e such that x in S]
   SUBSET S
                        [Set of subsets of S]
   UNION S
                         [Union of all elements of S]
Functions
   f[e]
                                      [Function application]
   DOMAIN f
                                      [Domain of function f]
   [x \in S \mapsto e] (1)
                                      [Function f such that f[x] = e for x \in S]
   [S \rightarrow T]
                                     [Set of functions f with f[x] \in T for x \in S]
   [f EXCEPT ![e_1] = e_2] (3) [Function \hat{f} equal to f except \hat{f}[e_1] = e_2]
Records
   e.h
                                   [The h-field of record e]
   [h_1 \mapsto e_1, \dots, h_n \mapsto e_n] [The record whose h_i field is e_i]
   [h_1:S_1,\ldots,h_n:S_n]
                                   [Set of all records with h_i field in S_i]
   [r \text{ EXCEPT } !.h = e]^{(3)}
                                   [Record \hat{r} equal to r except \hat{r}.h = e]
Tuples
                       [The i^{\text{th}} component of tuple e]
   e[i]
   \langle e_1, \ldots, e_n \rangle
                      [The n-tuple whose i^{\text{th}} component is e_i]
   S_1 \times \ldots \times S_n [The set of all n-tuples with i^{\text{th}} component in S_i]
Strings and Numbers
   c_1 \ldots c_n
                                             [A literal string of n characters]
   STRING
                                              [The set of all strings]
   d_1 \dots d_n \quad d_1 \dots d_n \cdot d_{n+1} \dots d_m [Numbers (where the d_i are digits)]
(1) x \in S may be replaced by a comma-separated list of items v \in S, where v is either a
```

**Table 1:** The constant operators.

(3)  $![e_1]$  or !.h may be replaced by a comma separated list of items  $!a_1 \cdots a_n$ , where each

comma-separated list or a tuple of identifiers. (2) x may be an identifier or tuple of identifiers.

 $a_i$  is  $[e_i]$  or  $.h_i$ .

Table 2: Miscellaneous constructs.

```
\begin{array}{ll} e' & \qquad & [\text{The value of } e \text{ in the final state of a step}] \\ [A]_e & \qquad & [A \lor (e' = e)] \\ \langle A \rangle_e & \qquad & [A \land (e' \neq e)] \\ \text{ENABLED } A & \qquad & [\text{An } A \text{ step is possible}] \\ \text{UNCHANGED } e & \qquad & [e' = e] \\ A \cdot B & \qquad & [\text{Composition of actions}] \end{array}
```

Table 3: Action operators.

Table 4: Temporal operators.

## **Infix Operators**

## Postfix Operators $^{(7)}$

## **Prefix Operator**

\_ (8)

**Table 5:** User-definable operator symbols.

<sup>(1)</sup> Defined by the Naturals, Integers, and Reals modules.

<sup>(2)</sup> Defined by the *Reals* module.

<sup>(3)</sup> Defined by the Sequences module.

<sup>(4)</sup>  $x^y$  is printed as  $x^y$ .

<sup>(5)</sup> Defined by the *Bags* module.

<sup>(6)</sup> Defined by the TLC module.

<sup>(7)</sup>  $e^+$  is printed as  $e^+$ , and similarly for \* and \*#.

<sup>(8)</sup> Defined by the Integers and Reals modules.

Prefix Operators											
	$\neg$		4-4		4 - 15	UNION		8-8			
	ENABLED		4-15	$\Diamond$	4 - 15	DOM	AIN	9-9			
	UNCHANGED		4 - 15	SUBSET	8-8	_	-	12 - 12			
Infix Operators											
,	1 1						_	11 11 / )			
$\Rightarrow$	1–1	<u> </u>	5–5	<:	7–7		$\ominus$	11–11 (a)			
<del>+</del> >	2–2	«	5–5	\	8–8	( )	_	11–11 (a)			
=	2–2	$\prec$	5-5	$\cap$	8–8	(a)		11–11 (a)			
$\sim$	2-2	$\preceq$	5–5	U	8–8	(a)	&	13–13 (a)			
^	3–3 (a)	$\propto$	5-5	• •	9–9		&&	, ,			
V	3–3 (a)	$\sim$	5–5		9–9		·	13–13 (a)			
$\neq$	5-5	$\simeq$	5–5	!!	9-13		0	13–13			
$\dashv$	5-5		5–5	##		(a)	$\otimes$	13–13 (a)			
::=	5-5		5–5	\$	9–13	(a)	*	13–13 (a)			
:=	5-5		5–5	\$\$	9–13	(a)	**	13–13 (a)			
<	5-5	$\supseteq$	5-5	??	9-13	(a)	/	13-13			
=	5-5	$\subset$	5-5	П	9-13	(a)	//	13-13			
=	5-5	$\subseteq$	5-5		9-13	(a)	$\circ$	13-13  (a)			
>	5-5	$\succ$	5-5	$\forall$	9-13	(a)	•	13-13  (a)			
$\approx$	5-5	<u>≻</u>	5-5	}	9-14		÷	13-13			
$\simeq$	5-5		5-5	$\oplus$	10-10	` '	0	13-13  (a)			
$\cong$ $\dot{=}$	5-5	$\supseteq$	5-5	+	10-10		*	13-13  (a)			
	5-5	$\vdash$	5-5	++	10-10	. ,	^	14 – 14			
$\geq$	5-5	$\models$	5-5	%	10-11		^^	14 - 14			
$\gg$	5-5	.(1)	5–14 (a			` /	.(2)	17-17  (a)			
$\in$	5-5	@@	6–6 (a	.)	10-11	(a)					
∉	5-5	:>	7 - 7		10-11	(a)					

# 

**Table 6:** The precedence ranges of operators. The relative precedence of two operators is unspecified if their ranges overlap. Left-associative operators are indicated by (a).

**Postfix Operators** 

^# 15-15

′ 15–15

\* 15-15

<sup>(2)</sup> Record field (period).

Modules Naturals, Integers, Reals

- (1) Only infix is defined in *Naturals*.
- (2) Defined only in *Reals* module.
- (3) Exponentiation.
- (4) Not defined in *Naturals* module.

### Module Sequences

#### ${\bf Module}\ {\it Finite Sets}$

IsFiniteSet Cardinality

### Module Bags

$\oplus$	BagIn	CopiesIn	SubBag
$\ominus$	${\it BagOfAll}$	EmptyBag	
	BagToSet	IsABag	
BagCardinality	BagUnion	SetToBag	

#### Module RealTime

RTBound RTnow now (declared to be a variable)

### Module TLC

 $:> @@ Print Assert JavaTime Permutations \\ SortSeq$ 

**Table 7:** Operators defined in the standard modules.

```
\land
         /\ or \land
                                             =>
         ~ or \lnot or \neg
                                      \equiv
                                             <=> or \equiv
                                                                            ==
\in
         \in
                                             \notin
                                                                     \neq
                                                                           # or /=
        <<
\langle
                                             >>
                                                                     []
        <
<
                                             >
                                                                     \Diamond
                                                                            <>
≤
≪
        \leq or =< or <=
                                                                            ~>
                                             \geq or >=
                                      >>
                                             \gg
                                                                            -+->
\cup \ \cup \ \lor \ \lor
         \prec
                                             \succ
                                                                           |->
                                                                     \mapsto
                                             \succeq
         \preceq
                                                                            \div
         \subseteq
                                             \supseteq
                                                                            \cdot
         \subset
                                      \supset
                                             \supset
                                                                           \o or \circ
\sqsubset
                                             \sqsupset
                                                                           \bullet
\sqsubseteq
                                             \sqsupseteq
                                                                            \star
         |-
                                      \dashv
                                             -|
                                                                     \bigcirc
                                                                           \bigcirc
         1=
                                             =|
                                                                           \sim
                                             <-
        ->
                                                                     \simeq
                                                                           \simeq
\cap
         \cap or \intersect
                                      \cup
                                             \cup or \union
                                                                     \asymp
                                                                           \asymp
П
         \sqcap
                                      \Box
                                             \sqcup
                                                                            \approx
                                                                     \approx
                                             \uplus
\oplus
         (+) or \o
                                      \forall
                                                                            \cong
         (−) or \ominus
                                             \X or \times
\ominus
                                                                            \doteq
\odot
         (.) or \odot
                                      ?
                                             \wr
                                                                           \textbf{x^{^{\prime}}y}^{^{(2)}}
                                                                     x^y
\otimes
         (\X) or \otimes
                                      \propto
                                             \propto
                                                                            x^+ (2)
                                                                     x^+
\oslash
         (/) or \oslash
                                             "s" (1)
                                                                           x^* (2)
                                                                     x^*
\exists
                                                                     x^{\#}
        \E
                                             \A
                                                                            x^# (2)
3
        \EE
                                      A
                                             \AA
]_v
        ]_v
                                      \rangle_v
                                             >>_v
WF_v
        \mathtt{WF}\_v
                                      SF_v
                                             \mathtt{SF}\_v
```

**Table 8:** The ASCII representations of typeset symbols.

<sup>(1)</sup> s is a sequence of characters. See Section 16.1.10 on page 307.

<sup>(2)</sup> x and y are any expressions.

<sup>(3)</sup> a sequence of four or more – or = characters.

# Chapter 15

# The Syntax of TLA<sup>+</sup>

This book uses the ASCII version of TLA<sup>+</sup>—the version based on the ASCII character set. One can define other versions of TLA<sup>+</sup> that use different sets of characters. A different version might allow an expression like  $\Omega[\mathring{a}] \circ \langle \text{``ca''} \rangle$ . Since mathematical formulas look pretty much the same in most languages, the basic syntax of all versions of TLA<sup>+</sup> should be the same. Different versions would differ in their lexemes and in the identifiers and strings they allow. This chapter describes the syntax of the ASCII version, the only one that now exists.

The term syntax has two different usages, which I will somewhat arbitrarily attribute to mathematicians and computer scientists. A computer scientist would say that  $\langle a, a \rangle$  is a syntactically correct TLA<sup>+</sup> expression. A mathematician would say that the expression is syntactically correct iff it appears in a context in which a is defined or declared. A computer scientist would call this requirement a semantic rather than a syntactic condition. A mathematician would say that  $\langle a, a \rangle$  is meaningless if a isn't defined or declared, and one can't talk about the semantics of a meaningless expression. This chapter describes the syntax of TLA<sup>+</sup>, in the computer scientist's sense of syntax. The "semantic" part of the syntax is specified in Chapters 16 and 17.

TLA<sup>+</sup> is designed to be easy for humans to read and write. In particular, its syntax for expressions tries to capture some of the richness of ordinary mathematical notation. This makes a precise specification of the syntax rather complicated. Such a specification has been written in TLA<sup>+</sup>, but it's quite detailed and you probably don't want to look at it unless you are writing a parser for the language. This chapter gives a less formal description of the syntax that should answer any questions likely to arise in practice. Section 15.1 specifies precisely a simple grammar that ignores some aspects of the syntax such as operator precedence, indentation rules for  $\wedge$  and  $\vee$  lists, and comments. These other aspects are explained informally in Section 15.2. Sections 15.1 and 15.2 describe the grammar of a TLA<sup>+</sup> module viewed as a sequence of lexemes, where

a lexeme is a sequence of characters such as  $\mid \rightarrow \mid$  that forms an atomic unit of the grammar. Section 15.3 describes how the sequence of characters that you actually type are turned into a sequence of lexemes. It includes the precise syntax for comments.

This chapter describes the ASCII syntax for  $TLA^+$  specifications. Typeset versions of specifications appear in this book. For example, the infix operator typeset as  $\prec$  is represented in ASCII as  $\prec$ . Table 8 on page 273 gives the correspondence between the ASCII and typeset versions of all  $TLA^+$  symbols for which the correspondence may not be obvious.

# 15.1 The Simple Grammar

The simple grammar of TLA<sup>+</sup> is described in BNF. More precisely, it is specified below in the TLA<sup>+</sup> module *TLAPlusGrammar*. This module uses the operators for representing BNF grammars defined in the *BNFGrammars* module of Section 11.1.4 (page 179). Module *TLAPlusGrammar* contains comments describing how to read the specification as an ordinary BNF grammar. So, if you are familiar with BNF grammars and just want to learn the syntax of TLA<sup>+</sup>, you don't have to understand how the TLA<sup>+</sup> operators for writing grammars are defined. Otherwise, you should read Section 11.1.4 before trying to read the following module.

- MODULE TLAPlusGrammar

EXTENDS Naturals, Sequences, BNFGrammars

This module defines a simple grammar for TLA<sup>+</sup> that ignores many aspects of the language, such as operator precedence and indentation rules. I use the term sentence to mean a sequence of lexemes, where a lexeme is just a string. The BNFGrammars module defines the following standard conventions for writing sets of sentences:  $L \mid M$  means an L or an M,  $L^*$  means the concatenation of zero or more Ls, and  $L^+$  means the concatenation of one or more Ls. The concatenation of an L and an M is denoted by L & M rather than the customary juxtaposition L M. Nil is the null sentence, so Nil & L equals L for any L.

A token is a one-lexeme sentence. There are two operators for defining sets of tokens: if s is a lexeme, then tok(s) is the set containing the single token  $\langle s \rangle$ ; and if S is a set of lexemes, then Tok(S) is the set containing all tokens  $\langle s \rangle$  for  $s \in S$ . In comments, I will not distinguish between the token  $\langle s \rangle$  and the string s.

We begin by defining two useful operators. First, a CommaList(L) is defined to be an L or a sequence of Ls separated by commas.

 $CommaList(L) \stackrel{\triangle}{=} L \& (tok(",") \& L)^*$ 

Next, if c is a character, then we define AtLeast4("c") to be the set of tokens consisting of 4 or more c's.

 $AtLeast4(s) \stackrel{\triangle}{=} Tok(\{s \circ s \circ s\} \& \{s\}^+)$ 

We now define some sets of lexemes. First is *ReservedWord*, the set of words that can't be used as identifiers. (Note that BOOLEAN, TRUE, FALSE, and STRING are identifiers that are predefined.)

```
ReservedWord \triangleq
                                                "UNION",
 {"ASSUME",
                   "ELSE",
                                 "LOCAL",
                                                "VARIABLE"
   "ASSUMPTION".
                   "ENABLED".
                                "MODULE"
                   "EXCEPT"
                                "OTHER",
                                                "VARIABLES"
   "AXIOM",
                                "SF "
                   "EXTENDS",
                                                "WF ".
   "CASE",
   "CHOOSE".
                   "IF".
                                                "WITH".
                                 "SUBSET".
   "CONSTANT"
                   "IN"
                                 "THEN"
   "CONSTANTS"
                   "INSTANCE",
                                "THEOREM".
   "DOMAIN",
                                "UNCHANGED"
                   "LET",
```

Next are three sets of characters—more precisely, sets of 1-character lexemes. They are the sets of letters, numbers, and characters that can appear in an identifier.

```
Letter \triangleq
```

OneOf("abcdefghijklmnopqrstuvwxyzABCDEFGHIJKLMNOPQRSTUVWXYZ")

```
Numeral \triangleq OneOf("0123456789")

NameChar \triangleq Letter \cup Numeral \cup \{"\_"\}
```

We now define some sets of tokens. A *Name* is a token composed of letters, numbers, and \_ characters that contains at least one letter, but does not begin with "WF\_" or "SF\_" (see page 290 for an explanation of this restriction). It can be used as the name of a record field or a module. An *Identifier* is a *Name* that isn't a reserved word.

```
Name \triangleq Tok((NameChar^* \& Letter \& NameChar^*) \\ \setminus (\{\text{"WF\_"}, \text{"SF\_"}\} \& NameChar^+))
Identifier \triangleq Name \setminus Tok(ReservedWord)
```

An IdentifierOrTuple is either an identifier or a tuple of identifiers. Note that  $\langle \ \rangle$  is typed as <<>>.

```
IdentifierOrTuple \triangleq \\Identifier \mid tok("<") \& CommaList(Identifier) \& tok(">>")
```

A Number is a token representing a number. You can write the integer 63 in the following ways: 63, 63.00,  $\111111$  or  $\111111$  (binary),  $\077$  or  $\077$  (octal), or  $\13f$ ,  $\13f$ ,  $\13f$ , or  $\13f$  (hexadecimal).

```
Number \stackrel{\Delta}{=} Tok(NumberLexeme)
```

A *String* token represents a literal string. See Section 16.1.10 on page 307 to find out how special characters are typed in a string.

```
String \triangleq Tok(\{"""\} \& STRING \& \{"""\})
```

We next define the sets of tokens that represent prefix operators (like  $\square$ ), infix operators (like +), and postfix operators (like prime (')). See Table 8 on page 273 to find out what symbols these ASCII strings represent.

```
PrefixOp \triangleq Tok(\{ "-", "-", "\setminus lnot", "\setminus neg", "[]", "<>", "DOMAIN", "
                       "ENABLED", "SUBSET", "UNCHANGED", "UNION" })
InfixOp \triangleq
                                                                         "%%",
  Tok(\{"!!",
                     "#"
                              "##"
                                        "$".
                                                   "$$".
                                                             "%",
                                        "(-)"
          "&".
                     "&&"
                              "(+)"
                                                   "(.)"
                                                                         "(\X)",
                     "**"
          "*"
                              "+",
                                                                         "__"
                                         "<"
                                                             "?"
                                                                         "??"
          "@@"
                                                                         " | -"
                              "~>"
          "|="
          "\approx",
                           "\geq",
                                              "\oslash",
                                                                    "\sqsupseteq",
          "\asymp",
                                              "\otimes",
                                                                    "\star",
                           "\gg",
          "\bigcirc"
                            "\in",
                                              "\prec",
                                                                    "\subset"
          "\bullet",
                                               "\preceq"
                                                                    "\subseteq",
                           "\intersect",
                                              "\propto",
                                                                    "\succ",
          "\cap",
                           "\land",
          "\cdot",
                                              "\sim",
                           "\leq",
                                                                    "\succeq"
          "\circ",
                                               "\simeq"
                                                                    "\supset"
                           "\II",
          "\cong",
                           "\lor",
                                               "\sqcap",
                                                                    "\supseteq",
          "\cup",
                           "\o",
                                               "\sqcup",
                                                                    "\union",
          "\div",
                           "\odot"
                                               "\sqsubset"
                                                                    "\uplus",
                                                                    "\wr",
          "\doteq"
                           "\ominus".
                                               "\sqsubseteq",
          "\equiv",
                           "\oplus",
                                               "\sqsupset"
                                                                                    })
PostfixOp \triangleq Tok(\{\text{``+''}, \text{``*''}, \text{``+'''}, \text{``})
```

Formally, the grammar TLAPlusGrammar of  $TLA^+$  is the smallest grammar satisfying the BNF productions below.

```
TLAPlusGrammar \triangleq
LET P(G) \triangleq
```

Here is the BNF grammar. Terms that begin with "G.", like G.Module, represent nonterminals. The terminals are sets of tokens, either defined above or described with the operators tok and Tok. The operators AtLeast4 and CommaList are defined above.

```
 \land G.Module ::= AtLeast4("-") \& tok("MODULE") \& Name \& AtLeast4("-") \\ \& (Nil \mid (tok("EXTENDS") \& CommaList(Name))) \\ \& (G.Unit)* \\ \& AtLeast4("=")
```

```
\land G.Unit ::=
                  G. Variable Declaration
                  G.ConstantDeclaration
                 (Nil | tok("LOCAL")) & G.OperatorDefinition
                 (Nil | tok("LOCAL")) & G.FunctionDefinition
                  (Nil | tok("LOCAL")) & G.Instance
                  (Nil \mid tok("LOCAL")) \& G.ModuleDefinition
                  G.Assumption
                  G.\,Theorem
                  G.Module
                 AtLeast4("-")
\land G. Variable Declaration ::=
       Tok({"VARIABLE", "VARIABLES"}) & CommaList(Identifier)
\land G.ConstantDeclaration ::=
       Tok(\{"CONSTANT", "CONSTANTS"\}) \& CommaList(G.OpDecl)
\land \ G.OpDecl \ ::=
                    Identifier
                    Identifier & tok("(") & CommaList(tok("_")) & tok(")")
                    PrefixOp & tok("_")
                    tok("_") & InfixOp & tok("_")
tok("_") & PostfixOp
\land G.OperatorDefinition ::=
                                    G.NonFixLHS
                                    PrefixOp & Identifier
                                    Identifier & InfixOp & Identifier
                                    Identifier & PostfixOp )
                            & tok("==")
                            \& G.Expression
\land G.NonFixLHS ::=
          Identifier
             | tok("(") & CommaList(Identifier | G.OpDecl) & tok(")"))
\land G.FunctionDefinition ::=
          Identifier
       & tok("["]) & CommaList(G.QuantifierBound) & tok("]")
       & tok("==")
       \& G.Expression
```

```
( IdentifierOrTuple | CommaList(Identifier) )
\land G.QuantifierBound ::=
                            & tok("\in")
                            & G.Expression
\land G.Instance ::=
                       tok("INSTANCE")
                   & Name
                   & (Nil \mid tok("WITH") \& CommaList(G.Substitution))
                          ( Identifier | PrefixOp | InfixOp | PostfixOp )
\land G.Substitution ::=
                       & tok("<-")
                       \& G.Argument
\land G.Argument ::=
                        G.Expression
                     G. General Prefix Op
                        G. {\it General Infix Op}
                        G. General Post fix Op
\land \ \textit{G.InstancePrefix} \ ::= \\
         Identifier
               Nil
      & (
              tok("(") \& CommaList(G.Expression) \& tok(")"))
      & tok("!")
\land G.GeneralIdentifier ::= G.InstancePrefix & Identifier
\land G.GeneralPrefixOp ::= G.InstancePrefix & PrefixOp
\land G.GeneralInfixOp ::= G.InstancePrefix & InfixOp
\land G.GeneralPostfixOp ::= G.InstancePrefix & PostfixOp
\land G.ModuleDefinition ::= G.NonFixLHS \& tok("==") \& G.Instance
\land G.Assumption ::=
     Tok(\{\text{"ASSUME"}, \text{"ASSUMPTION"}, \text{"AXIOM"}\}) \& G.Expression
\land G.Theorem ::= tok("THEOREM") \& G.Expression
The comments give examples of each of the different types of expression.
\land G.Expression ::=
         G. General Identifier A(x+7)!B!Id
        G.GeneralIdentifier & tok("(")
                                                         A! Op(x+1, y)
              & CommaList(G.Argument) & tok(")")
         G.GeneralPrefixOp \& G.Expression subset S.foo
```

& tok("]")

```
G. Expression & G. GeneralInfixOp & G. Expression a + b
| G.Expression \& G.GeneralPostfixOp x[1]'
tok("(") \& G.Expression \& tok(")") (x+1)
  Tok(\{``\A", ``\E"\}) \& CommaList(G.QuantifierBound) \quad \forall x \in S, \langle y, z \rangle \in T : F(x, y, z)
        & tok(":") & G.Expression
   Tok(\{\text{``A"}, \text{``E"}, \text{``AA"}, \text{``EE"}\}) & CommaList(Identifier) \quad \exists x, y : x + y > 0
        & tok(":") & G.Expression
       tok("CHOOSE")
                                               Choose \langle x, y \rangle \in S : F(x, y)
   & IdentifierOrTuple
   & (Nil \mid tok("\in") \& G.Expression)
   & tok(":")
   & G.Expression
tok("{"}) & (Nil \mid CommaList(G.Expression)) & tok("{"})  {1, 2, 2 + 2}
       tok("{")
                                                             \{x \in Nat : x > 0\}
   & IdentifierOrTuple & tok("\in") & G.Expression
   & tok(":")
   & G.Expression
   & tok("}")
       tok("{")
                                            \{F(x, y, z) : x, y \in S, z \in T\}
   \& G.Expression
   & tok(":")
   & CommaList(G.QuantifierBound)
   & tok("\}")
  G.Expression & tok("["]) & CommaList(G.Expression) & tok("]") f[i+1, j]
       tok("[")
                                            [i, j \in S, \langle p, q \rangle \in T \mapsto F(i, j, p, q)]
   \& CommaList(G.QuantifierBound)
   & tok("|->")
   & G.Expression
   & tok("]")
tok("["]) \& G.Expression \& tok("->") \& G.Expression \& tok("]") [(S \cup T) \rightarrow U]
tok("["]) \& CommaList(Name \& tok("|->") \& G.Expression) [a \mapsto x+1, b \mapsto y]
```

```
tok(""") \& CommaList(Name \& tok(""") \& G.Expression) [a: Nat, b: S \cup T]
        & tok("]")
       tok("[")
                               [f \text{ EXCEPT } ![1, x].r = 4, ![\langle 2, y \rangle] = e]
   & G.Expression
   & tok("EXCEPT")
   & CommaList(
                         tok("!")
                            tok(".") & Name
                            tok("["] \& CommaList(G.Expression) \& tok("]"))^+
                     & tok("=") & G.Expression)
   & tok("]")
tok("<") & CommaList(G.Expression) & tok(">>") <math>\langle 1, 2, 1+2 \rangle
  G.Expression & (Tok(\{``X", ``times"\}) & G.Expression)^+ Nat \times (1 . . 3) \times Real
  tok("["] \& G.Expression \& tok("]\_") \& G.Expression [A \lor B]_{\langle x,y\rangle}
  tok("<") \& G.Expression \& tok(">>\_") \& G.Expression <math>\langle x'=y+1 \rangle_{(x*y)}
   Tok(\{\text{"WF\_"}, \text{"SF\_"}\}) \& G.Expression
                                                     WF_{vars}(Next)
        & tok("(") & G.Expression & tok(")")
  tok("IF") & G.Expression & tok("THEN")
                                                               IF p THEN A ELSE B
        & G.Expression & tok("ELSE") & G.Expression
       tok("CASE")
                                                                    case p1
                                                                                      e1
                                                                        \Box p2
                                                                                      e2
   & (Let CaseArm \triangleq
                                                                        \square other
                 G.Expression \& tok("->") \& G.Expression
              CaseArm \& (tok("[]") \& CaseArm)^*)
   & (
         | (tok("[]") & tok("OTHER") & tok("->") & G.Expression))
        tok("LET")
                                         Let x \stackrel{\triangle}{=} y + 1
                                             f[t \in Nat] \stackrel{\Delta}{=} t^2
             G. Operator Definition
                                         IN x + f[y]
            G.Function Definition
              G.ModuleDefinition)^+
    & tok("IN")
    \& G.Expression
  (tok("/\") \& G.Expression)^+
  (tok("\")") \& G.Expression)^+
```

```
| Number 09001
| String "foo"
| tok("O") @ (Can be used only in an except expression.)
IN LeastGrammar(P)
```

# 15.2 The Complete Grammar

We now complete our explanation of the syntax of TLA<sup>+</sup> by giving the details that are not described by the BNF grammar in the previous section. Section 15.2.1 gives the precedence rules, Section 15.2.2 gives the alignment rules for conjunction and disjunction lists, and Section 15.2.3 describes comments. Section 15.2.4 briefly discusses the syntax of temporal formulas. Finally, for completeness, Section 15.2.5 explains the handling of two anomalous cases that you're unlikely ever to encounter.

# 15.2.1 Precedence and Associativity

The expression a+b\*c is interpreted as a+(b\*c) rather than (a+b)\*c. This convention is described by saying that the operator \* has higher precedence than the operator \*. In general, operators with higher precedence are applied before operators of lower precedence. This applies to prefix operators (like SUBSET) and postfix operators (like ') as well as to infix operators like + and \*. Thus, a+b' is interpreted as a+(b'), rather than as (a+b)', because ' has higher precedence than +. Application order can also be determined by associativity. The expression a-b-c is interpreted as (a-b)-c because - is a left-associative infix operator.

In TLA<sup>+</sup>, the precedence of an operator is a range of numbers, like 9–13. The operator \$ has higher precedence than the operator :> because the precedence of \$ is 9–13, and this entire range is greater than the precedence range of :>, which is 7–7. An expression is illegal (not syntactically well-formed) if the order of application of two operators is not determined because their precedence ranges overlap and they are not two instances of an associative infix operator. For example, the expression a + b \* c' % d is illegal for the following reason. The precedence range of ' is higher than that of \*, and the precedence range of \* is higher than that of both + and %, so this expression can be written as a + (b\*(c')) % d. However, the precedences of + (10-10) and % (10-11) overlap, so we don't know if the expression is to be interpreted as (a + (b\*(c'))) % d or a + ((b\*(c'))) % d), and it is therefore illegal.

TLA<sup>+</sup> embodies the philosophy that it's better to require parentheses than to allow expressions that could easily be misinterpreted. Thus, \* and / have overlapping precedence, making an expression like a/b\*c illegal. (This also makes a\*b/c illegal, even though (a\*b)/c and a\*(b/c) happen to be equal when \* and / have their usual definitions.) Unconventional operators like \$ have wide precedence ranges for safety. But, even when the precedence rules imply that parentheses aren't needed, it's often a good idea to use them anyway if you think there's any chance that a reader might not understand how an expression is parsed.

Table 6 on page 271 gives the precedence ranges of all operators and tells which infix operators are left associative. (No  $TLA^+$  operators are right associative.) Note that the symbols  $\in$ , =, and "." are used both as fixed parts of constructs and as infix operators. They are not infix operators in the following two expressions:

```
\{x \in S : p(x)\}  [f \text{ EXCEPT } !.a = e]
```

so the precedence of the corresponding infix operators plays no role in parsing these expressions. Below are some additional precedence rules not covered by the operator precedence ranges.

### **Function Application**

Function application is treated like an operator with precedence range 16–16, giving it higher precedence than any operator except period ("."), the record-field operator. Thus,  $a + b \cdot c[d]'$  is interpreted as  $a + ((b \cdot c)[d])'$ ).

### Cartesian Products

In the Cartesian product construct,  $\times$  (typed as  $\X$  or  $\times$ ) acts somewhat like an associative infix operator with precedence range 10–13. Thus,  $A \times B \subseteq C$  is interpreted as  $(A \times B) \subseteq C$ , rather than as  $A \times (B \subseteq C)$ . However,  $\times$  is part of a special construct, not an infix operator. For example, the three sets  $A \times B \times C$ ,  $(A \times B) \times C$ , and  $A \times (B \times C)$  are all different:

```
\begin{array}{lll} A\times B\times C &=& \{\langle\, a,b,c\,\rangle\,:\, a\in A,\, b\in B,\, c\in C\}\\ (A\times B)\times C &=& \{\langle\, \langle\, a,b\,\rangle,c\,\rangle\,:\, a\in A,\, b\in B,\, c\in C\}\\ A\times (B\times C) &=& \{\langle\, a,\langle\, b,c\,\rangle\,\rangle\,:\, a\in A,\, b\in B,\, c\in C\} \end{array}
```

The first is a set of triples; the last two are sets of pairs.

### **Undelimited Constructs**

TLA<sup>+</sup> has several expression-making constructs with no explicit right-hand terminator. They are: CHOOSE, IF/THEN/ELSE, CASE, LET/IN, and quantifier constructs. These constructs are treated as prefix operators with the lowest possible

precedence, so an expression made with one of them extends as far as possible. More precisely, the expression is ended only by one of the following:

- The beginning of the next module unit. (Module units are produced by the *Unit* nonterminal in the BNF grammar of Section 11.1.4; they include definition and declaration statements.)
- A right delimiter whose matching left delimiter occurs before the beginning of the construct. Delimiter pairs are ( ), [ ], { }, and \( \).
- Any of the following lexemes, if they are not part of a subexpression: THEN, ELSE, IN, comma (,), colon (:), and  $\rightarrow$ . For example, the subexpression  $\forall x: P$  is ended by the THEN in the expression

```
IF \forall x: P THEN 0 ELSE 1
```

- The CASE separator □ (not the prefix temporal operator that is typed the same) ends all of these constructs except a CASE statement without an OTHER clause. That is, the □ acts as a delimiter except when it can be part of a CASE statement.
- Any symbol not to the right of the ∧ or ∨ prefixing a conjunction or disjunction list element containing the construct. (See Section 15.2.2 on the next page.)

Here is how some expressions are interpreted under this rule:

IF 
$$x>0$$
 THEN  $y+1$  ELSE  $y-1$  means IF  $x>0$  THEN  $y+1$  ELSE  $(y-1+2)$  
$$\forall x\in S: P(x) \text{ means} \qquad \forall x\in S: (P(x)\vee Q)$$

As these examples show, indentation is ignored—except in conjunction and disjunction lists, discussed below. The absence of a terminating lexeme (an END) for an IF/THEN/ELSE or CASE construct usually makes an expression less cluttered, but sometimes it does require you to add parentheses.

#### Subscripts

TLA uses subscript notation in the following constructs:  $[A]_e$ ,  $\langle A \rangle_e$ , WF $_e(A)$ , and SF $_e(A)$ . In TLA $^+$ , these are written with a "\_" character, as in <<A>>\_e. This notation is, in principle, problematic. The expression <<A>>\_x /\ B, which we expect to mean  $(\langle A \rangle_x) \wedge B$ , could conceivably be interpreted as  $\langle A \rangle_{(x \wedge B)}$ . The precise rule for parsing these constructs isn't important; you should put parentheses around the subscript except in the following two cases:

- The subscript is a General Identifier in the BNF grammar.
- The subscript is an expression enclosed by one of the following matching delimiter pairs: (), [],  $\langle \rangle$ , or  $\{ \}$ —for example,  $\langle x, y \rangle$  or (x + y).

Although [A]\_f[x] is interpreted correctly as  $[A]_{f[x]}$ , it will be easier to read in the ASCII text (and will be formatted properly by TLATEX) if you write it as [A]\_(f[x]).

# 15.2.2 Alignment

The most novel aspect of TLA<sup>+</sup> syntax is the aligned conjunction and disjunction lists. If you write such a list in a straightforward manner, then it will mean what you expect it to. However, you might wind up doing something weird through a typing error. So, it's a good idea to know what the exact syntax rules are for these lists. I give the rules here for conjunction lists; the rules for disjunction lists are analogous.

A conjunction list is an expression that begins with  $\land$ , which is typed as  $\land$ . Let c be the column in which the  $\not$  occurs. The conjunction list consists of a sequence of conjuncts, each beginning with a  $\land$ . A conjunct is ended by any one of the following that occurs after the  $\not$ :

- 1. Another  $\wedge$  whose / character is in column c and is the first nonspace character on the line.
- 2. Any nonspace character in column c or a column to the left of column c.
- 3. A right delimiter whose matching left delimiter occurs before the beginning of the conjunction list. Delimiter pairs are (), [],  $\{$   $\}$ , and  $\langle$   $\rangle$ .
- 4. The beginning of the next module unit. (Module units are produced by the *Unit* nonterminal in the BNF grammar; they include definition and declaration statements.)

In case 1, the  $\land$  begins the next conjunct in the same conjunction list. In the other three cases, the end of the conjunct is the end of the entire conjunction list. In all cases, the character ending the conjunct does not belong to the conjunct. With these rules, indentation properly delimits expressions in a conjunction list—for example:

It's best to indent each conjunction completely to the right of its  $\land$  symbol. These examples illustrate precisely what happens if you don't:

In the second example,  $\wedge x'$  is interpreted as a conjunction list containing only one conjunct, and the second  $/\!\!\!/$  is interpreted as an infix operator.

You can't use parentheses to circumvent the indentation rules. For example, this is illegal:

The rules imply that the first  $\land$  begins a conjunction list that is ended before the =. That conjunction list is therefore  $\land$  (x', which has an unmatched left parenthesis.

The conjunction/disjunction list notation is quite robust. Even if you mess up the alignment by typing one space too few or too many—something that's easy to do when the conjuncts are long—the formula is still likely to mean what you intended. Here's an example of what happens if you misalign a conjunct:

While not interpreted the way you expected, this formula is equivalent to  $A \wedge B \wedge C$ , which is what you meant in the first place.

Most keyboards contain one key that is the source of a lot of trouble: the tab key (sometimes marked on the keyboard with a right arrow). On my computer screen, I can produce

by beginning the second line with eight space characters and the third with one tab character. In this case, it is unspecified whether or not the two / characters occur in the same column. Tab characters are an anachronism left over from the days of typewriters and of computers with memory capacity measured in kilobytes. I strongly advise you never to use them. But, if you insist on using them, here are the rules:

- A tab character is considered to be equivalent to one or more space characters, so it occupies one or more columns.
- Identical sequences of space and tab characters that occur at the beginning
  of a line occupy the same number of columns.

There are no other guarantees if you use tab characters.

### 15.2.3 Comments

Comments are described in Section 3.5 on page 32. A comment may appear between any two lexemes in a specification. There are two types of comments:

- A delimited comment is a string of the form " $(*" \circ s \circ "*)$ ", where s is any string in which occurrences of "(\*" and "\*)" are properly matched. More precisely, a delimited comment is defined inductively to be a string of the form " $(*" \circ s_1 \circ \cdots \circ s_n \circ "*)$ ", where each  $s_i$  is either (i) a string containing neither the substring "(\*" nor the substring "\*)", or (ii) a delimited comment. (In particular, "(\*\*)" is a delimited comment.)
- An end-of-line comment is a string of the form "\\*"  $\circ s \circ$  " $\langle LF \rangle$ ", where s is any string not containing an end-of-line character  $\langle LF \rangle$ .

I like to write comments as shown here:

Grammatically, this piece of specification has four distinct comments, the first and last consisting of the same string (\*\*\*\*...\*\*\*). But a person reading it would regard them as a single comment, spread over four lines. This kind of commenting convention is not part of the TLA<sup>+</sup> language, but it is supported by the TLATEX typesetting program, as described in Section 13.4 on page 214.

# 15.2.4 Temporal Formulas

The BNF grammar treats  $\Box$  and  $\Diamond$  simply as prefix operators. However, as explained in Section 8.1 (page 88), the syntax of temporal formulas places restrictions on their use. For example,  $\Box(x'=x+1)$  is not a legal formula. It's not hard to write a BNF grammar that specifies legal temporal formulas made from the temporal operators and ordinary Boolean operators like  $\neg$  and  $\land$ . However, such a BNF grammar won't tell you which of these two expressions is legal:

LET 
$$F(P,Q) \triangleq P \wedge \Box Q$$
 LET  $F(P,Q) \triangleq P \wedge \Box Q$  IN  $F(x=1, x=y+1)$  IN  $F(x=1, x'=y+1)$ 

The first is legal; the second isn't because it represents the illegal formula

$$(x=1) \land \Box(x'=y+1)$$
 This formula is illegal.

The precise rules for determining if a temporal formula is syntactically well-formed involve first replacing all defined operators by their definitions, using the procedure described in Section 17.4 below. I won't bother specifying these rules.

In practice, temporal operators are not used very much in TLA<sup>+</sup> specifications, and one rarely writes definitions of new ones such as

$$F(P,Q) \stackrel{\Delta}{=} P \wedge \Box Q$$

The syntactic rules for expressions involving such operators are of academic interest only.

### 15.2.5 Two Anomalies

There are two sources of potential ambiguity in the grammar of  $TLA^+$  that you are unlikely to encounter and that have *ad hoc* resolutions. The first of these arises from the use of - as both an infix operator (as in 2-2) and a prefix operator (as in 2+2). This poses no problem when - is used in an ordinary expression. However, there are two places in which an operator can appear by itself:

- As the argument of a higher-order operator, as in HOp(+, -).
- In an instance substitution, such as

INSTANCE M WITH 
$$Plus \leftarrow +$$
,  $Minus \leftarrow -$ 

In both these cases, the symbol - is interpreted as the infix operator. You must type -. to denote the prefix operator. You also have to type -. if you should ever want to define the prefix - operator, as in

$$-. a \stackrel{\triangle}{=} UMinus(a)$$

In ordinary expressions, you just type - as usual for both operators.

The second source of ambiguity in the TLA<sup>+</sup> syntax is an unlikely expression of the form  $\{x \in S : y \in T\}$ , which might be taken to mean either of the following:

LET 
$$p(x) \triangleq y \in T$$
 IN  $\{x \in S : p(x)\}$  This is a subset of  $S$ .  
LET  $p(y) \triangleq x \in S$  IN  $\{p(y) : y \in T\}$  This is a subset of BOOLEAN (the set {TRUE, FALSE}).

It is interpreted as the first formula.

# 15.3 The Lexemes of TLA<sup>+</sup>

So far, this chapter has described the sequences of lexemes that form syntactically correct TLA<sup>+</sup> modules. More precisely, because of the alignment rules, syntactic correctness depends not just on the sequence of lexemes, but also on the position of each lexeme—that is, on the row and columns in which the characters of the lexeme appear. To complete the definition of the syntax of TLA<sup>+</sup>,

this section explains how a sequence of characters is turned into a sequence of lexemes.

All characters that precede the beginning of the module are ignored. Ignoring a character does not change the row or column of any other character in the sequence. The module begins with a sequence of four or more dashes ("-" characters), followed by zero or more space characters, followed by the six-character string "MODULE". (This sequence of characters yields the first two lexemes of the module.) The remaining sequence of characters is then converted to a sequence of lexemes by iteratively applying the following rule until the module-ending ==···= token is found:

The next lexeme begins at the next text character that is not part of a comment, and consists of the largest sequence of consecutive characters that form a legal TLA<sup>+</sup> lexeme. (It is an error if no such lexeme exists.)

Space, tab, and the end-of-line character are not text characters. It is undefined whether characters such as form feed are considered text characters. (You should not use such characters outside comments.)

In the BNF grammar, a Name is a lexeme that can be used as the name of a record field. The semantics of  $TLA^+$ , in which r.c is an abbreviation for r["c"], would allow any string to be a Name. However, some restriction is needed—for example, allowing a string like "a+b" to be a Name would make it impossible in practice to decide if r.a+b meant r["a+b"] or r["a"]+b. The one unusual restriction in the definition of Name on page 277 is the exclusion of strings beginning with (but not consisting entirely of) "WF\_" and "SF\_". With this restriction, such strings are not legal  $TLA^+$  lexemes. Hence, the input WF\_x(A) is broken into the five lexemes "WF\_", "x", "(", "A", and ")", and it is interpreted as the expression  $WF_x(A)$ .

# Chapter 16

# The Operators of TLA<sup>+</sup>

This chapter describes the built-in operators of TLA<sup>+</sup>. Most of these operators have been described in Part I. Here, you can find brief explanations of the operators, along with references to the longer descriptions in Part I. The explanations cover some subtle points not mentioned elsewhere. The chapter can serve as a reference manual for readers who have finished Part I or who are already familiar enough with the mathematical concepts that the brief explanations are all they need.

The chapter includes a formal semantics of the operators. The rigorous description of  $TLA^+$  that a formal semantics provides is usually needed only by people building  $TLA^+$  tools. If you're not building a tool and don't have a special fondness for formalism, you will probably want to skip all the subsections titled *Formal Semantics*. However, you may some day encounter an obscure question about the meaning of a  $TLA^+$  operator that is answered only by the formal semantics.

This chapter also defines some of the "semantic" conditions on the syntax of TLA<sup>+</sup> that are omitted from the grammar of Chapter 15. For example, it tells you that  $[a:Nat,\ a:\texttt{BOOLEAN}]$  is an illegal expression. Other semantic conditions on expressions arise from a combination of the definitions in this chapter and the conditions stated in Chapter 17. For example, this chapter defines  $\exists\ x,x:p$  to equal  $\exists\ x:(\exists\ x:p)$ , and Chapter 17 tells you that the latter expression is illegal.

# 16.1 Constant Operators

We first define the constant operators of TLA<sup>+</sup>. These are the operators of ordinary mathematics, having nothing to do with TLA or temporal logic. All

the constant operators of  $TLA^+$  are listed in Table 1 on page 268 and Table 2 on page 269.

An operator combines one or more expressions into a "larger" expression. For example, the set union operator  $\cup$  combines two expressions  $e_1$  and  $e_2$  into the expression  $e_1 \cup e_2$ . Some operators don't have simple names like  $\cup$ . There's no name for the operator that combines the n expressions  $e_1, \ldots, e_n$  to form the expression  $\{e_1, \ldots, e_n\}$ . We could name it  $\{\ldots, \}$  or  $\{-, \ldots, -\}$ , but that would be awkward. Instead of explicitly mentioning the operator, I'll refer to the construct  $\{e_1, \ldots, e_n\}$ . The distinction between an operator like  $\cup$  and the nameless one used in the construct  $\{e_1, \ldots, e_n\}$  is purely syntactic, with no mathematical significance. In Chapter 17, we'll abstract away from this syntactic difference and treat all operators uniformly. For now, we'll stay closer to the syntax.

### Formal Semantics

A formal semantics for a language is a translation from that language into some form of mathematics. We assign a mathematical expression [e], called the *meaning* of e, to certain terms e in the language. Since we presumably understand the mathematics, we know what [e] means, and that tells us what e means.

Meaning is generally defined inductively. For example, the meaning  $\llbracket e_1 \cup e_2 \rrbracket$  of the expression  $e_1 \cup e_2$  would be defined in terms of the meanings  $\llbracket e_1 \rrbracket$  and  $\llbracket e_2 \rrbracket$  of its subexpressions. This definition is said to define the semantics of the operator  $\cup$ .

Because much of TLA<sup>+</sup> is a language for expressing ordinary mathematics, much of its semantics is trivial. For example, the semantics of  $\cup$  can be defined by

$$\llbracket e_1 \cup e_2 \rrbracket \ \stackrel{\triangle}{=} \ \llbracket e_1 \rrbracket \cup \llbracket e_2 \rrbracket$$

In this definition, the  $\cup$  to the left of the  $\stackrel{\triangle}{=}$  is the TLA<sup>+</sup> symbol, while the one to the right is the set-union operator of ordinary mathematics. We could make the distinction between the two uses of the symbol  $\cup$  more obvious by writing

$$\llbracket e_1 \setminus cup \ e_2 \rrbracket \ \stackrel{\triangle}{=} \ \llbracket e_1 \rrbracket \cup \llbracket e_2 \rrbracket$$

But that wouldn't make the definition any less trivial.

Instead of trying to maintain a distinction between the TLA<sup>+</sup> operator  $\cup$  and the operator of set theory that's written the same, we simply use TLA<sup>+</sup> as the language of mathematics in which to define the semantics of TLA<sup>+</sup>. That is, we take as primitive certain TLA<sup>+</sup> operators that, like  $\cup$ , correspond to well-known mathematical operators. We describe the formal semantics of the constant operators of TLA<sup>+</sup> by defining them in terms of these primitive operators. We also describe the semantics of some of the primitive operators by stating the axioms that they satisfy.

# 16.1.1 Boolean Operators

The truth values of logic are written in TLA<sup>+</sup> as TRUE and FALSE. The built-in constant BOOLEAN is the set consisting of those two values:

BOOLEAN 
$$\stackrel{\triangle}{=}$$
 {TRUE, FALSE}

TLA<sup>+</sup> provides the usual operators<sup>1</sup> of propositional logic:

$$\wedge$$
  $\vee$   $\neg$   $\Rightarrow$  (implication)  $\equiv$  TRUE FALSE

They are explained in Section 1.1. Conjunctions and disjunctions can also be written as aligned lists:

The standard quantified formulas of predicate logic are written in TLA<sup>+</sup> as

$$\forall x : p \qquad \exists x : p$$

I call these the *unbounded* quantifier constructions. The *bounded* versions are written as

$$\forall x \in S : p \qquad \exists x \in S : p$$

The meanings of these expressions are described in Section 1.3.  $TLA^+$  allows some common abbreviations—for example:

$$\forall x, y : p \triangleq \forall x : (\forall y : p)$$

$$\exists x, y \in S, z \in T : p \triangleq \exists x \in S : (\exists y \in S : (\exists z \in T : p))$$

TLA<sup>+</sup> also allows bounded quantification over tuples, such as

$$\forall \langle x, y \rangle \in S : p$$

This formula is true iff, for any pair  $\langle a, b \rangle$  in S, the formula obtained from p by substituting a for x and b for y is true.

#### Formal Semantics

Propositional and predicate logic, along with set theory, form the foundation of ordinary mathematics. In defining the semantics of  $TLA^+$ , we therefore take as primitives the operators of propositional logic and the simple unbounded quantifier constructs  $\exists x : p$  and  $\forall x : p$ , where x is an identifier. Among the

<sup>&</sup>lt;sup>1</sup>TRUE and FALSE are operators that take no arguments.

Boolean operators described above, this leaves only the general forms of the quantifiers, given by the BNF grammar of Chapter 15, whose meanings must be defined. This is done by defining those general forms in terms of the simple forms.

The unbounded operators have the general forms

$$\forall x_1,\ldots,x_n:p \qquad \exists x_1,\ldots,x_n:p$$

where each  $x_i$  is an identifier. They are defined in terms of quantification over a single variable by

$$\forall x_1, \dots, x_n : p \triangleq \forall x_1 : (\forall x_2 : (\dots \forall x_n : p) \dots)$$

and similarly for  $\exists$ . The bounded operators have the general forms

$$\forall \mathbf{y}_1 \in S_1, \dots, \mathbf{y}_n \in S_n : p \qquad \exists \mathbf{y}_1 \in S_1, \dots, \mathbf{y}_n \in S_n : p$$

where each  $\mathbf{y}_i$  has the form  $x_1, \ldots, x_k$  or  $\langle x_1, \ldots, x_k \rangle$ , and each  $x_j$  is an identifier. The general forms of  $\forall$  are defined inductively by

$$\forall x_1, \dots, x_k \in S : p \qquad \triangleq \forall x_1, \dots, x_k : (x_1 \in S) \land \dots \land (x_k \in S) \Rightarrow p$$

$$\forall \mathbf{y}_1 \in S_1, \dots, \mathbf{y}_n \in S_n : p \triangleq \forall \mathbf{y}_1 \in S_1 : \dots \forall \mathbf{y}_n \in S_n : p$$

$$\forall \langle x_1, \dots, x_k \rangle \in S : p \triangleq \forall x_1, \dots, x_k : (\langle x_1, \dots, x_k \rangle \in S) \Rightarrow p$$

where the  $\mathbf{y}_i$  are as before. In these expressions, S and the  $S_i$  lie outside the scope of the quantifier's bound identifiers. The definitions for  $\exists$  are similar. In particular:

$$\exists \langle x_1, \ldots, x_k \rangle \in S : p \triangleq \exists x_1, \ldots, x_k : (\langle x_1, \ldots, x_k \rangle \in S) \land p$$

See Section 16.1.9 for further details about tuples.

# 16.1.2 The Choose Operator

A simple unbounded CHOOSE expression has the form

CHOOSE 
$$x : p$$

As explained in Section 6.6, the value of this expression is some arbitrary value v such that p is true if v is substituted for x, if such a v exists. If no such v exists, then the expression has a completely arbitrary value.

The bounded form of the CHOOSE expression is

Choose 
$$x \in S : p$$

It is defined in terms of the unbounded form by

(16.1) CHOOSE 
$$x \in S : p \stackrel{\triangle}{=} \text{ CHOOSE } x : (x \in S) \land p$$

It is equal to some arbitrary value v in S such that p, with v substituted for x, is true—if such a v exists. If no such v exists, the Choose expression has a completely arbitrary value.

A CHOOSE expression can also be used to choose a tuple. For example,

Choose 
$$\langle x, y \rangle \in S : p$$

equals some pair  $\langle v, w \rangle$  in S such that p, with v substituted for x and w substituted for y, is true—if such a pair exists. If no such pair exists, it has an arbitrary value, which need not be a pair.

The unbounded CHOOSE operator satisfies the following two rules:

```
(16.2) (\exists x : P(x)) \equiv P(\text{CHOOSE } x : P(x))
(\forall x : P(x) = Q(x)) \Rightarrow ((\text{CHOOSE } x : P(x)) = (\text{CHOOSE } x : Q(x)))
```

for any operators P and Q. We know nothing about the value chosen by CHOOSE except what we can deduce from these rules.

The second rule allows us to deduce the equality of certain CHOOSE expressions that we might expect to be different. In particular, for any operator P, if there exists no x satisfying P(x), then CHOOSE x:P(x) equals the unique value CHOOSE x:FALSE. For example, the *Reals* module defines division by

$$a/b \stackrel{\triangle}{=} \text{ Choose } c \in Real : a = b * c$$

For any nonzero number a, there exists no number c such that a = 0 \* c. Hence, a/0 equals Choose c: False, for any nonzero a. We can therefore deduce that 1/0 equals 2/0.

We would expect to be unable to deduce anything about the nonsensical expression 1/0. It's a bit disquieting to prove that it equals 2/0. If this upsets you, here's a way to define division that will make you happier. First define an operator *Choice* so that Choice(v, P) equals CHOOSE x: P(x) if there exists an x satisfying P(x), and otherwise equals some arbitrary value that depends on v. There are many ways to define Choice; here's one:

$$Choice(v, P(\_)) \triangleq \text{If } \exists x : P(x) \text{ THEN CHOOSE } x : P(x)$$
  
ELSE (CHOOSE  $x : x.a = v$ ). $b$ 

You can then define division by

$$\begin{array}{ccc} a/b & \stackrel{\Delta}{=} & \text{LET} & P(c) & \stackrel{\Delta}{=} & (c \in \mathit{Real}) \land (a = b * c) \\ & \text{IN} & \mathit{Choice}(a, P) \end{array}$$

This definition makes it impossible to deduce any relation between 1/0 and 2/0. You can use *Choice* instead of Choose whenever this kind of problem arises—if you consider 1/0 equaling 2/0 to be a problem. But there is seldom any practical reason for worrying about it.

#### Formal Semantics

We take the construct CHOOSE x:p, where x is an identifier, to be primitive. This form of the CHOOSE operator is known to mathematicians as *Hilbert's*  $\varepsilon$ . Its meaning is defined mathematically by the rules (16.2).<sup>2</sup>

An unbounded CHOOSE of a tuple is defined in terms of the simple unbounded CHOOSE construct by

CHOOSE 
$$\langle x_1, \ldots, x_n \rangle : p \triangleq$$
  
CHOOSE  $y : (\exists x_1, \ldots, x_n : (y = \langle x_1, \ldots, x_n \rangle) \land p)$ 

where y is an identifier that is different from the  $x_i$  and does not occur in p. The bounded CHOOSE construct is defined in terms of unbounded CHOOSE by (16.1), where x can be either an identifier or a tuple.

### 16.1.3 Interpretations of Boolean Operators

The meaning of a Boolean operator when applied to Boolean values is a standard part of traditional mathematics. Everyone agrees that TRUE  $\land$  FALSE equals FALSE. However, because TLA<sup>+</sup> is untyped, an expression like  $2 \land \langle 5 \rangle$  is legal. We must therefore decide what it means. There are three ways of doing this, which I call the *conservative*, *moderate*, and *liberal* interpretations.

In the conservative interpretation, the value of an expression like  $2 \land \langle 5 \rangle$  is completely unspecified. It could equal  $\sqrt{2}$ . It need not equal  $\langle 5 \rangle \land 2$ . Hence, the ordinary laws of logic, such as the commutativity of  $\land$ , are valid only for Boolean values.

In the liberal interpretation, the value of  $2 \land \langle 5 \rangle$  is specified to be a Boolean. It is not specified whether it equals TRUE or FALSE. However, all the ordinary laws of logic, such as the commutativity of  $\land$ , are valid. Hence,  $2 \land \langle 5 \rangle$  equals  $\langle 5 \rangle \land 2$ . More precisely, any tautology of propositional or predicate logic, such as

$$(\forall x : p) \equiv \neg(\exists x : \neg p)$$

is valid, even if p is not necessarily a Boolean for all values of x.<sup>3</sup> It is easy to show that the liberal approach is sound.<sup>4</sup> For example, one way of defining operators that satisfy the liberal interpretation is to consider any non-Boolean value to be equivalent to FALSE.

The conservative and liberal interpretations are equivalent for most specifications, except for ones that use Boolean-valued functions. In practice, the

<sup>&</sup>lt;sup>2</sup>Hilbert's  $\varepsilon$  is discussed at length in *Mathematical Logic and Hilbert's \varepsilon-Symbol* by A. C. Leisenring, published by Gordon and Breach, New York, 1969.

 $<sup>^3</sup>$ Equality (=) is not an operator of propositional or predicate logic; this tautology need not be valid for non-Boolean values if  $\equiv$  is replaced by =.

<sup>&</sup>lt;sup>4</sup>A sound logic is one in which FALSE is not provable.

conservative interpretation doesn't permit you to use f[x] as a Boolean expression even if f is defined to be a Boolean-valued function. For example, suppose we define the function tnat by

$$tnat \stackrel{\triangle}{=} [n \in Nat \mapsto TRUE]$$

so tnat[n] equals TRUE for all n in Nat. The formula

$$(16.3) \ \forall \ n \in Nat : tnat[n]$$

equals TRUE in the liberal interpretation, but not in the conservative interpretation. Formula (16.3) is equivalent to

$$\forall n : (n \in Nat) \Rightarrow tnat[n]$$

which asserts that  $(n \in Nat) \Rightarrow tnat[n]$  is true for all n, including, for example, n = 1/2. For (16.3) to equal TRUE, the formula  $(1/2 \in Nat) \Rightarrow tnat[1/2]$ , which equals FALSE  $\Rightarrow tnat[1/2]$ , must equal TRUE. But the value of tnat[1/2] is not specified; it might equal  $\sqrt{2}$ . The formula FALSE  $\Rightarrow \sqrt{2}$  equals TRUE in the liberal interpretation; its value is unspecified in the conservative interpretation. Hence, the value of (16.3) is unspecified in the conservative interpretation. If we are using the conservative interpretation, instead of (16.3), we should write

$$\forall n \in Nat : (tnat[n] = TRUE)$$

This formula equals TRUE in both interpretations.

The conservative interpretation is philosophically more satisfying, since it makes no assumptions about a silly expression like  $2 \land \langle 5 \rangle$ . However, as we have just seen, it would be nice if the not-so-silly formula FALSE  $\Rightarrow \sqrt{2}$  equaled TRUE. We therefore introduce the moderate interpretation, which lies between the conservative and liberal interpretations. It assumes only that expressions involving FALSE and TRUE have their expected values—for example, FALSE  $\Rightarrow \sqrt{2}$  equals TRUE, and FALSE  $\land$  2 equals FALSE. In the moderate interpretation, (16.3) equals TRUE, but the value of  $\langle 5 \rangle \land 2$  is still completely unspecified.

The laws of logic still do not hold unconditionally in the moderate interpretation. The formulas  $p \wedge q$  and  $q \wedge p$  are equivalent only if p and q are both Booleans, or if one of them equals FALSE. When using the moderate interpretation, we still have to check that all the relevant values are Booleans before applying any of the ordinary rules of logic in a proof. This can be burdensome in practice.

The semantics of TLA<sup>+</sup> asserts that the rules of the moderate interpretation are valid. The liberal interpretation is neither required nor forbidden. You should write specifications that make sense under the moderate interpretation. However, you (and the implementer of a tool) are free to use the liberal interpretation if you wish.

### 16.1.4 Conditional Constructs

TLA<sup>+</sup> provides two conditional constructs for forming expressions that are inspired by constructs from programming languages: IF/THEN/ELSE and CASE.

The  ${\tt IF/THEN/ELSE}$  construct was introduced on page 16 of Section 2.2. Its general form is

```
IF p THEN e_1 ELSE e_2
```

It equals  $e_1$  if p is true, and  $e_2$  if p is false.

An expression can sometimes be simplified by using a CASE construct instead of nested IF/THEN/ELSE constructs. The CASE construct has two general forms:

(16.4) Case 
$$p_1 \to e_1 \square \ldots \square p_n \to e_n$$
  
Case  $p_1 \to e_1 \square \ldots \square p_n \to e_n \square$  other  $\to e$ 

If some  $p_i$  is true, then the value of these expressions is some  $e_i$  such that  $p_i$  is true. For example, the expression

CASE 
$$n \ge 0 \to e_1 \square n \le 0 \to e_2$$

equals  $e_1$  if n > 0 is true, equals  $e_2$  if n < 0 is true, and equals either  $e_1$  or  $e_2$  if n = 0 is true. In the latter case, the semantics of TLA<sup>+</sup> does not specify whether the expression equals  $e_1$  or  $e_2$ . The CASE expressions (16.4) are generally used when the  $p_i$  are mutually disjoint, so at most one  $p_i$  can be true.

The two expressions (16.4) differ when  $p_i$  is false for all i. In that case, the value of the first is unspecified, while the value of the second is e, the OTHER expression. If you use a CASE expression without an OTHER clause, the value of the expression should matter only when  $\exists i \in 1 \dots n : p_i$  is true.

### Formal Semantics

The IF/THEN/ELSE and CASE constructs are defined as follows in terms of CHOOSE:

IF 
$$p$$
 THEN  $e_1$  ELSE  $e_2 \triangleq \text{CHOOSE } v : (p \Rightarrow (v = e_1)) \land (\neg p \Rightarrow (v = e_2))$ 

CASE  $p_1 \rightarrow e_1 \square \ldots \square p_n \rightarrow e_n \triangleq \text{CHOOSE } v : (p_1 \land (v = e_1)) \lor \ldots \lor (p_n \land (v = e_n))$ 

CASE  $p_1 \rightarrow e_1 \square \ldots \square p_n \rightarrow e_n \square \text{OTHER} \rightarrow e \triangleq \text{CASE } p_1 \rightarrow e_1 \square \ldots \square p_n \rightarrow e_n \square \neg (p_1 \lor \ldots \lor p_n) \rightarrow e$ 

# 16.1.5 The Let/In Construct

The LET/IN construct was introduced on page 60 of Section 5.6. The expression

Let 
$$d \stackrel{\triangle}{=} f$$
 in  $e$ 

equals e in the context of the definition  $d \triangleq f$ . For example,

LET 
$$sq(i) \stackrel{\triangle}{=} i * i$$
 IN  $sq(1) + sq(2) + sq(3)$ 

equals 1\*1+2\*2+3\*3, which equals 14. The general form of the construct is

Let 
$$\Delta_1 \ldots \Delta_n$$
 in  $e$ 

where each  $\Delta_i$  has the syntactic form of any TLA<sup>+</sup> definition. Its value is e in the context of the definitions  $\Delta_i$ . More precisely, it equals

LET 
$$\Delta_1$$
 IN (LET  $\Delta_2$  IN (... LET  $\Delta_n$  IN  $e$ )...)

Hence, the symbol defined in  $\Delta_1$  can be used in the definitions  $\Delta_2, \ldots, \Delta_n$ .

#### Formal Semantics

The formal semantics of the LET construct is defined below in Section 17.4 (page 325).

# 16.1.6 The Operators of Set Theory

TLA<sup>+</sup> provides the following operators on sets:

and the following set constructors:

$$\{e_1, \dots, e_n\}$$
  $\{x \in S : p\}$   $\{e : x \in S\}$ 

They are all described in Section 1.2 (page 11) and Section 6.1 (page 65). Equality is also an operator of set theory, since it formally means equality of sets.  $TLA^+$  provides the usual operators = and  $\neq$ .

The set construct  $\{x \in S : p\}$  can also be used with x a tuple of identifiers. For example,

$$\{\langle a, b \rangle \in Nat \times Nat : a > b\}$$

is the set of all pairs of natural numbers whose first component is greater than its second—pairs such as  $\langle 3,1 \rangle$ . In the set construct  $\{e: x \in S\}$ , the clause  $x \in S$  can be generalized in exactly the same way as in a bounded quantifier such as  $\forall x \in S: p$ . For example,

$$\{\langle a, b, c \rangle : a, b \in Nat, c \in Real\}$$

is the set of all triples whose first two components are natural numbers and whose third component is a real number.

#### Formal Semantics

TLA<sup>+</sup> is based on Zermelo-Fränkel set theory, in which every value is a set. In set theory,  $\in$  is taken as a primitive, undefined operator. We could define all the other operators of set theory in terms of  $\in$ , using predicate logic and the CHOOSE operator. For example, set union could be defined by

$$S \cup T \stackrel{\triangle}{=} \text{ CHOOSE } U : \forall x : (x \in U) \equiv (x \in S) \lor (x \in T)$$

(To reason about  $\cup$ , we would need axioms from which we can deduce the existence of the chosen set U.) Another approach we could take is to let certain of the operators be primitive and define the rest in terms of them. For example,  $\cup$  can be defined in terms of UNION and the construct  $\{e_1, \ldots, e_n\}$  by

$$S \cup T \triangleq \text{UNION } \{S, T\}$$

We won't try to distinguish a small set of primitive operators; instead, we treat  $\cup$  and union as equally primitive. Operators that we take to be primitive are defined mathematically in terms of the rules that they satisfy. For example,  $S \cup T$  is defined by

$$\forall x : (x \in (S \cup T)) \equiv (x \in S) \lor (x \in T)$$

However, there is no such defining rule for the primitive operator  $\in$ . We take only the simple forms of the constructs  $\{x \in S : p\}$  and  $\{e : x \in S\}$  as primitive, and we define the more general forms in terms of them.

$$S = T \triangleq \forall x : (x \in S) \equiv (x \in T).$$

$$e_1 \neq e_2 \triangleq \neg (e_1 = e_2).$$

$$e \notin S \triangleq \neg (e \in S).$$

$$S \cup T \text{ is defined by } \forall x : (x \in (S \cup T)) \equiv (x \in S) \lor (x \in T).$$

$$S \cap T \text{ is defined by } \forall x : (x \in (S \cap T)) \equiv (x \in S) \land (x \in T).$$

$$S \subseteq T \triangleq \forall x : (x \in S) \Rightarrow (x \in T).$$

$$S \setminus T \text{ is defined by } \forall x : (x \in (S \setminus T)) \equiv (x \in S) \land (x \notin T).$$

$$\text{SUBSET } S \text{ is defined by } \forall x : (T \in SUBSET S) \equiv (T \subseteq S).$$

$$\text{UNION } S \text{ is defined by } \forall x : (x \in UNION S) \equiv (\exists T \in S : x \in T).$$

$$\{e_1, \dots, e_n\} \triangleq \{e_1\} \cup \dots \cup \{e_n\},$$

$$\text{where } \{e\} \text{ is defined by}$$

$$\forall x : (x \in \{e\}) \equiv (x = e).$$

$$\text{For } n = 0, \text{ this construct is the empty set } \{\}, \text{ defined by}$$

$$\forall x : x \notin \{\}$$

$$\{x \in S : p\}$$

where x is a bound identifier or a tuple of bound identifiers. The expression S is outside the scope of the bound identifier(s). For x an identifier, this is a primitive expression that is defined mathematically by

$$\forall y : (y \in \{x \in S : p\}) \equiv (y \in S) \land \widehat{p}$$

where the identifier y does not occur in S or p, and  $\hat{p}$  is p with y substituted for x. For x a tuple, the expression is defined by

$$\{\langle x_1, \dots, x_n \rangle \in S : p\} \triangleq \{y \in S : (\exists x_1, \dots, x_n : (y = \langle x_1, \dots, x_n \rangle) \land p)\}$$

where y is an identifier different from the  $x_i$  that does not occur in S or p. See Section 16.1.9 for further details about tuples.

$$\{e: \mathbf{y}_1 \in S_1, \ldots, \mathbf{y}_n \in S_n\}$$

where each  $\mathbf{y}_i$  has the form  $x_1, \ldots, x_k$  or  $\langle x_1, \ldots, x_k \rangle$ , and each  $x_j$  is an identifier that is bound in the expression. The expressions  $S_i$  lie outside the scope of the bound identifiers. The simple form  $\{e: x \in S\}$ , for x an identifier, is taken to be primitive and is defined by

$$\forall y : (y \in \{e : x \in S\}) \equiv (\exists x \in S : e = y)$$

The general form is defined inductively in terms of the simple form by

$$\left\{ e : \mathbf{y}_1 \in S_1, \dots, \mathbf{y}_n \in S_n \right\} \stackrel{\triangle}{=}$$
 Union  $\left\{ \left\{ e : \mathbf{y}_1 \in S_1, \dots, \mathbf{y}_{n-1} \in S_{n-1} \right\} : \mathbf{y}_n \in S_n \right\}$  
$$\left\{ e : x_1, \dots, x_n \in S \right\} \stackrel{\triangle}{=} \left\{ e : x_1 \in S, \dots, x_n \in S \right\}$$
 
$$\left\{ e : \langle x_1, \dots, x_n \rangle \in S \right\} \stackrel{\triangle}{=}$$
 
$$\left\{ \left( \text{LET } z \stackrel{\triangle}{=} \text{ CHOOSE } \langle x_1, \dots, x_n \rangle : y = \langle x_1, \dots, x_n \rangle \right.$$
 
$$\left. x_1 \stackrel{\triangle}{=} z[1] \right.$$
 
$$\vdots$$
 
$$\left. x_n \stackrel{\triangle}{=} z[n] \quad \text{in } e) : y \in S \right\}$$

where the  $x_i$  are identifiers, and y and z are identifiers distinct from the  $x_i$  that do not occur in e or S. See Section 16.1.9 for further details about tuples.

### 16.1.7 Functions

Functions are described in Section 5.2 (page 48); the difference between functions and operators is discussed in Section 6.4 (page 69). In TLA<sup>+</sup>, we write f[v] for

the value of the function f applied to v. A function f has a domain domain f, and the value of f[v] is specified only if v is an element of domain f. We let  $[S \to T]$  denote the set of all functions f such that domain f = S and  $f[v] \in T$ , for all  $v \in S$ .

Functions can be described explicitly with the construct

$$(16.5) [x \in S \mapsto e]$$

This is the function f with domain S such that f[v] equals the value obtained by substituting v for x in e, for any  $v \in S$ . For example,

$$[n \in Nat \mapsto 1/(n+1)]$$

is the function f with domain Nat such that f[0] = 1, f[1] = 1/2, f[2] = 1/3, etc. We can define an identifier fcn to equal the function (16.5) by writing

$$(16.6) \ fcn[x \in S] \stackrel{\triangle}{=} e$$

The identifier fcn can appear in the expression e, in which case this is a recursive function definition. Recursive function definitions were introduced in Section 5.5 (page 54) and discussed in Section 6.3 (page 67).

The EXCEPT construct describes a function that is "almost the same as" another function. For example,

(16.7) 
$$[f]$$
 EXCEPT  $![u] = a, ![v] = b]$ 

is the function  $\widehat{f}$  that is the same as f, except that  $\widehat{f}[u] = a$  and  $\widehat{f}[v] = b$ . More precisely, (16.7) equals

```
 [x \in \operatorname{DOMAIN} f \mapsto \operatorname{if} \ x = v \ \operatorname{THEN} \ b  Else if x = u then a else f[x]]
```

Hence, if neither u nor v is in the domain of f, then (16.7) equals f. If u = v, then (16.7) equals [f] EXCEPT ![v] = b].

An exception clause can have the general form  $![v_1]\cdots[v_n]=e.$  For example,

(16.8) 
$$[f]$$
 EXCEPT  $![u][v] = a]$ 

is the function  $\widetilde{f}$  that is the same as f, except that  $\widetilde{f}[u][v]$  equals a. That is,  $\widetilde{f}$  is the same as f, except that  $\widetilde{f}[u]$  is the function that is the same as f[u], except that  $\widetilde{f}[u][v] = a$ . The symbol @ occurring in an exception clause stands for the "original value". For example, an @ in the expression a of (16.8) denotes f[u][v].

In TLA<sup>+</sup>, a function of multiple arguments is one whose domain is a set of tuples; and  $f[v_1, \ldots, v_n]$  is an abbreviation for  $f[\langle v_1, \ldots, v_n \rangle]$ . The  $x \in S$  clause (16.5) and (16.6) can be generalized in the same way as in a bounded quantifier—for example, here are two different ways of writing the same function:

$$[m, n \in Nat, r \in Real \mapsto e]$$
  $[\langle m, n, r \rangle \in Nat \times Nat \times Real \mapsto e]$ 

This is a function whose domain is a set of triples. It is not the same as the function

$$[\langle m, n \rangle \in Nat \times Nat, r \in Real \mapsto e]$$

whose domain is the set  $(Nat \times Nat) \times Real$  of pairs like  $\langle \langle 1, 3 \rangle, 1/3 \rangle$ , whose first element is a pair of natural numbers.

#### Formal Semantics

Mathematicians traditionally define a function to be a set of pairs. In TLA<sup>+</sup>, pairs (and all tuples) are functions. We take as primitives the constructs

$$f[e]$$
 Domain  $f$   $[S \to T]$   $[x \in S \mapsto e]$ 

where x is an identifier. These constructs are defined mathematically by the rules they satisfy. The other constructs, and the general forms of the construct  $[x \in S \mapsto e]$ , are defined in terms of them. These definitions use the operator IsAFcn, which is defined as follows so that IsAFcn(f) is true iff f is a function:

$$IsAFcn(f) \stackrel{\triangle}{=} f = [x \in DOMAIN f \mapsto f[x]]$$

The first rule, which is not naturally associated with any one construct, is that two functions are equal iff they have the same domain and assign the same value to each element in their domain:

$$\begin{array}{l} \forall f,g: \mathit{IsAFcn}(f) \land \mathit{IsAFcn}(g) \Rightarrow \\ ((f=g) \equiv \land \mathit{domain} \ f = \mathit{domain} \ g \\ \land \forall \ x \in \mathit{domain} \ f : f[x] = g[x] \,) \end{array}$$

The rest of the semantics of functions is given below. There is no separate defining rule for the DOMAIN operator.

$$f[e_1,\ldots,e_n]$$

where the  $e_i$  are expressions. For n = 1, this is a primitive expression. For n > 1, it is defined by

$$f[e_1,\ldots,e_n] = f[\langle e_1,\ldots,e_n \rangle]$$

The tuple  $\langle e_1, \dots, e_n \rangle$  is defined in Section 16.1.9.

$$[\mathbf{y}_1 \in S_1, \ldots, \mathbf{y}_n \in S_n \mapsto e]$$

where each  $\mathbf{y}_i$  has the form  $x_1, \ldots, x_k$  or  $\langle x_1, \ldots, x_k \rangle$ , and each  $x_j$  is an identifier that is bound in the expression. The expressions  $S_i$  lie outside the scope of the bound identifiers. The simple form  $[x \in S \mapsto e]$ , for x an identifier, is primitive and is defined by two rules:

(Domain 
$$[x \in S \mapsto e]$$
) =  $S$   
 $\forall y \in S : [x \in S \mapsto e][y] = \text{Let } x \stackrel{\triangle}{=} y \text{ in } e$ 

where y is an identifier different from x that does not occur in S or e. The general form of the construct is defined inductively in terms of the simple form by

$$[x_1 \in S_1, \dots, x_n \in S_n \mapsto e] \qquad \stackrel{\triangle}{=} \quad [\langle x_1, \dots, x_n \rangle \in S_1 \times \dots \times S_n \mapsto e]$$

$$[\dots, x_1, \dots, x_k \in S_i, \dots \mapsto e] \qquad \stackrel{\triangle}{=} \quad [\dots, x_1 \in S_i, \dots, x_k \in S_i, \dots \mapsto e]$$

$$[\dots, \langle x_1, \dots, x_k \rangle \in S_i, \dots \mapsto e] \stackrel{\triangle}{=}$$

$$[\dots, y \in S_i, \dots \mapsto \text{LET } z \qquad \stackrel{\triangle}{=} \text{ CHOOSE } \langle x_1, \dots, x_k \rangle : y = \langle x_1, \dots, x_k \rangle$$

$$x_1 \qquad \stackrel{\triangle}{=} z[1]$$

$$\vdots$$

$$x_k \qquad \stackrel{\triangle}{=} z[k] \quad \text{IN } e]$$

where y and z are identifiers that do not appear anywhere in the original expression. See Section 16.1.9 for details about tuples.

 $[S \to T]$  is defined by

$$\begin{array}{ccc} \forall f \ : \ f \in [S \to T] & \equiv \\ & \mathit{IsAFcn}(f) \ \land \ (S = \mathsf{Domain} \ f) \ \land \ (\forall \ x \in S \ : \ f[x] \in T) \end{array}$$

where x and f do not occur in S or T, and IsAFcn is defined above.

[
$$f \text{ except } !\mathbf{a}_1 = e_1, \ldots, !\mathbf{a}_n = e_n$$
]

where each  $\mathbf{a}_i$  has the form  $[d_1] \dots [d_k]$  and each  $d_j$  is an expression. For the simple case when n = 1 and  $\mathbf{a}_1$  is [d], this is defined by<sup>5</sup>

where y does not occur in f, d, or e. The general form is defined inductively in terms of this simple case by

$$\begin{split} [f & \text{ except } ! \mathbf{a}_1 = e_1, \, \dots, \, ! \mathbf{a}_n = e_n] & \triangleq \\ & [[f & \text{ except } ! \mathbf{a}_1 = e_1, \, \dots, \, ! \mathbf{a}_{n-1} = e_{n-1}] \text{ except } ! \mathbf{a}_n = e_n] \end{split}$$
 
$$[f & \text{ except } ! [d_1] \dots [d_k] = e] & \triangleq \\ & [f & \text{ except } ! [d_1] = [@ & \text{ except } ! [d_2] \dots [d_k] = e]]$$

$$f[\mathbf{y}_1 \in S_1, \dots, \mathbf{y}_n \in S_n] \stackrel{\triangle}{=} e$$
 is defined to be an abbreviation for  $f \stackrel{\triangle}{=} \text{ CHOOSE } f : f = [\mathbf{y}_1 \in S_1, \dots, \mathbf{y}_n \in S_n \mapsto e]$ 

 $<sup>^5</sup> Since @$  is not actually an identifier, Let @  $\stackrel{\Delta}{=}$  ... isn't legal TLA+ syntax. However, its meaning should be clear.

### 16.1.8 Records

TLA<sup>+</sup> borrows from programming languages the concept of a record. Records were introduced in Section 3.2 (page 28) and further explained in Section 5.2 (page 48). As in programming languages, r.h is the h field of record r. Records can be written explicitly as

$$[h_1 \mapsto e_1, \ldots, h_n \mapsto e_n]$$

which equals the record with n fields, whose  $h_i$  field equals  $e_i$ , for i = 1, ..., n. The expression

$$[h_1:S_1,\ldots,h_n:S_n]$$

is the set of all such records with  $e_i \in S_i$ , for i = 1, ..., n. These expressions are legal only if the  $h_i$  are all different. For example, [a:S, a:T] is illegal.

The EXCEPT construct, explained in Section 16.1.7 above, can be used for records as well as functions. For example,

$$[r \text{ EXCEPT } !.a = e]$$

is the record  $\hat{r}$  that is the same as r, except that  $\hat{r}.a = e$ . An exception clause can mix function application and record fields. For example,

$$[f \text{ EXCEPT } ![v].a = e]$$

is the function  $\widehat{f}$  that is the same as f, except that  $\widehat{f}[v].a = e$ .

In TLA<sup>+</sup>, a record is a function whose domain is a finite set of strings, where r.h means r["h"], for any expression r and record field h. Thus, the following two expressions describe the same record:

$$[fo \mapsto 7, ba \mapsto 8]$$
  $[x \in \{\text{"fo", "ba"}\} \mapsto \text{If } x = \text{"fo" Then 7 Else 8}]$ 

The name of a record field is syntactically an identifier. In the ASCII version of TLA<sup>+</sup>, it is a string of letters, digits, and the underscore character (\_) that contains at least one letter. Strings are described below in Section 16.1.10.

#### Formal Semantics

 $e.h \triangleq e["h"]$ 

The record constructs are defined in terms of function constructs.

$$[h_1 \mapsto e_1, \dots, h_n \mapsto e_n] \stackrel{\triangle}{=} [y \in \{\text{``h}_1\text{''}, \dots, \text{``h}_n\text{''}\} \mapsto \\ \text{CASE } (y = \text{``h}_1\text{''}) \to e_1 \square \dots \square (y = \text{``h}_n\text{''}) \to e_n]$$

where y does not occur in any of the expressions  $e_i$ . The  $h_i$  must all be distinct.

$$[h_1: S_1, \dots, h_n: S_n] \triangleq \{ [h_1 \mapsto y_1, \dots, h_n \mapsto y_n] : y_1 \in S_1, \dots, y_n \in S_n \}$$

where the  $y_i$  do not occur in any of the expressions  $S_j$ . The  $h_i$  must all be distinct.

 $[r \text{ EXCEPT } ! \mathbf{a}_1 = e_1, \dots, ! \mathbf{a}_n = e_n]$ 

where  $\mathbf{a}_i$  has the form  $b_1 \dots b_k$  and each  $b_j$  is either (i) [d], where d is an expression, or (ii) .h, where h is a record field. It is defined to equal the corresponding function EXCEPT construct in which each .h is replaced by ["h"].

# 16.1.9 Tuples

An *n*-tuple is written in TLA<sup>+</sup> as  $\langle e_1, \ldots, e_n \rangle$ . As explained in Section 5.4, an *n*-tuple is defined to be a function whose domain is the set  $\{1, \ldots, n\}$ , where  $\langle e_1, \ldots, e_n \rangle[i] = e_i$ , for  $1 \leq i \leq n$ . The Cartesian product  $S_1 \times \cdots \times S_n$  is the set of all *n*-tuples  $\langle e_1, \ldots, e_n \rangle$  such that  $e_i \in S_i$ , for  $1 \leq i \leq n$ .

In  $TLA^+$ , × is not an associative operator. For example,

```
\langle 1, 2, 3 \rangle \in Nat \times Nat \times Nat
\langle \langle 1, 2 \rangle, 3 \rangle \in (Nat \times Nat) \times Nat
\langle 1, \langle 2, 3 \rangle \rangle \in Nat \times (Nat \times Nat)
```

and the tuples  $\langle 1,2,3 \rangle$ ,  $\langle \langle 1,2 \rangle, 3 \rangle$ , and  $\langle 1,\langle 2,3 \rangle \rangle$  are not equal. More precisely, the triple  $\langle 1,2,3 \rangle$  is unequal to either of the pairs  $\langle \langle 1,2 \rangle, 3 \rangle$  or  $\langle 1,\langle 2,3 \rangle \rangle$  because a triple and a pair have unequal domains. The semantics of TLA<sup>+</sup> does not specify if  $\langle 1,2 \rangle$  equals 1 or if 3 equals  $\langle 2,3 \rangle$ , so we don't know whether or not  $\langle \langle 1,2 \rangle,3 \rangle$  and  $\langle 1,\langle 2,3 \rangle \rangle$  are equal.

The 0-tuple  $\langle e \rangle$  is the unique function having an empty domain. The 1-tuple  $\langle e \rangle$  is different from e. That is, the semantics does not specify whether or not they are equal. There is no special notation for writing a set of 1-tuples. The easiest way to denote the set of all 1-tuples  $\langle e \rangle$  with  $e \in S$  is  $\{\langle e \rangle : e \in S\}$ .

In the standard Sequences module, described in Section 18.1 (page 339), an n-element sequence is represented as an n-tuple. The module defines several useful operators on sequences/tuples.

#### Formal Semantics

Tuples and Cartesian products are defined in terms of functions (defined in Section 16.1.7) and the set *Nat* of natural numbers (defined in Section 16.1.11).

$$\langle e_1, \ldots, e_n \rangle \stackrel{\triangle}{=} [i \in \{j \in Nat : (1 \le j) \land (j \le n)\} \mapsto e_i]$$
  
where  $i$  does not occur in any of the expressions  $e_j$ .

$$S_1 \times \cdots \times S_n \triangleq \{\langle y_1, \dots, y_n \rangle : y_1 \in S_1, \dots, y_n \in S_n \}$$
  
where the identifiers  $y_i$  do not occur in any of the expressions  $S_j$ .

### 16.1.10 Strings

TLA<sup>+</sup> defines a string to be a tuple of characters. (Tuples are defined in Section 16.1.9 above.) Thus, "abc" equals

$$\langle \text{"abc"}[1], \text{"abc"}[2], \text{"abc"}[3] \rangle$$

The semantics of TLA<sup>+</sup> does not specify what a character is. However, it does specify that different characters (those having different computer representations) are different. Thus "a"[1], "b"[1], and "A"[1] (the characters a, b, and A) are all different. The built-in operator STRING is defined to be the set of all strings.

Although  $TLA^+$  doesn't specify what a character is, it's easy to define operators that assign values to characters. For example, here's the definition of an operator Ascii that assigns to every lower-case letter its ASCII representation.<sup>6</sup>

$$Ascii(char) \stackrel{\Delta}{=} 96 + \text{CHOOSE } i \in 1...26:$$
 "abcdefghijklmnopqrstuvwxyz" $[i] = char$ 

This defines Ascii("a"[1]) to equal 97, the ASCII code for the letter a, and Ascii("z"[1]) to equal 122, the ASCII code for z. Section 11.1.4 on page 179 illustrates how a specification can make use of the fact that strings are tuples.

Exactly what characters may appear in a string is system-dependent. A Japanese version of  $TLA^+$  might not allow the character a. The standard ASCII version contains the following characters:

```
a b c d e f g h i j k l m n o p q r s t u v w x y z

A B C D E F G H I J K L M N O P Q R S T U V W X Y Z

0 1 2 3 4 5 6 7 8 9

^{\sim} @ # $ % ^{\sim} & * _ - + = ( ) { } [ ] <> | / \ , . ? :; ' , "

^{\sim} (HT) (tab) ^{\sim} (LF) (line feed) ^{\sim} (FF) (form feed) ^{\sim} (CR) (carriage return)
```

plus the space character. Since strings are delimited by a double-quote ("), some convention is needed for typing a string that contains a double-quote. Conventions are also needed to type characters like  $\langle LF \rangle$  within a string. In the ASCII version of  $TLA^+$ , the following pairs of characters, beginning with a  $\backslash$  character, are used to represent these special characters:

$$\label{eq:total_$$

 $<sup>^6</sup>$ This clever way of using CHOOSE to map from characters to numbers was pointed out to me by Georges Gonthier.

With this convention, "a\\"b\"" represents the string consisting of the following five characters:  $a \ " b "$ . In the ASCII version of TLA<sup>+</sup>, a \ character can appear in a string expression only as the first character of one of these six two-character sequences.

#### Formal Semantics

We assume a set *Char* of characters, which may depend on the version of TLA<sup>+</sup>. (The identifier *Char* is not a pre-defined symbol of TLA<sup>+</sup>.)

STRING 
$$\stackrel{\Delta}{=} Seq(Char)$$

where Seq is the operator defined in the Sequences module of Section 18.1 so that Seq(S) is the set of all finite sequences of elements of S.

"
$$c_1 \ldots c_n$$
"  $\stackrel{\triangle}{=} \langle c_1, \ldots, c_n \rangle$ 

where each  $c_i$  is some representation of a character in *Char*.

#### 16.1.11 Numbers

TLA<sup>+</sup> defines a sequence of digits like 63 to be the usual natural number—that is, 63 equals 6\*10+3. TLA<sup>+</sup> also allows the binary representation \b1111111, the octal representation \o77, and the hexadecimal representation \h3F of that number. (Case is ignored in the prefixes and in the hexadecimal representation, so \h3F and \h3f are equivalent to \h3F.) Decimal numbers are also pre-defined in TLA<sup>+</sup>; for example, 3.14159 equals  $314159/10^5$ .

Numbers are pre-defined in TLA<sup>+</sup>, so 63 is defined even in a module that does not extend or instantiate one of the standard numbers modules. However, sets of numbers like Nat and arithmetic operators like + are not. You can write a module that defines + any way you want, in which case 40 + 23 need not equal 63. Of course, 40 + 23 does equal 63 for + defined by the standard numbers modules Naturals, Integers, and Reals, which are described in Section 18.4.

#### Formal Semantics

The set *Nat* of natural numbers, along with its zero element *Zero* and successor function *Succ*, is defined in module *Peano* on page 345. The meaning of a representation of a natural number is defined in the usual manner:

$$0 \stackrel{\triangle}{=} Zero \qquad 1 \stackrel{\triangle}{=} Succ[Zero] \qquad 2 \stackrel{\triangle}{=} Succ[Succ[Zero]] \qquad \dots$$

The *ProtoReals* module on pages 346–347 defines the set *Real* of real numbers to be a superset of the set *Nat*, and defines the usual arithmetic operators on

real numbers. The meaning of a decimal number is defined in terms of these operators by

$$c_1 \cdots c_m \cdot d_1 \cdots d_n \stackrel{\triangle}{=} c_1 \cdots c_m d_1 \cdots d_n / 10^n$$

# 16.2 Nonconstant Operators

The nonconstant operators are what distinguish TLA<sup>+</sup> from ordinary mathematics. There are two classes of nonconstant operators: action operators, listed in Table 3 on page 269, and temporal operators, listed in Table 4 on page 269.

Section 16.1 above talks about the meanings of the built-in constant operators of TLA<sup>+</sup>, without considering their arguments. We can do that for constant operators, since the meaning of  $\subseteq$  in the expression  $e_1 \subseteq e_2$  doesn't depend on whether or not the expressions  $e_1$  and  $e_2$  contain variables or primes. To understand the nonconstant operators, we need to consider their arguments. Thus, we can no longer talk about the meanings of the operators in isolation; we must describe the meanings of expressions built from those operators.

A basic expression is one that contains built-in TLA<sup>+</sup> operators, declared constants, and declared variables. We now describe the meaning of all basic TLA<sup>+</sup> expressions, including ones that contain nonconstant built-in operators. We start by considering basic constant expressions, ones containing only the constant operators we have already studied and declared constants.

# 16.2.1 Basic Constant Expressions

Section 16.1 above defines the meanings of the constant operators. This in turn defines the meaning of any expression built from these operators and declared constants. For example, if S and T are declared by

CONSTANTS 
$$S, T(\_)$$

then  $\exists x : S \subseteq T(x)$  is a formula that equals TRUE if there is some value v such that every element of S is an element of T(v), and otherwise equals FALSE. Whether  $\exists x : S \subseteq T(x)$  equals TRUE or FALSE depends on what actual values we assign to S and to T(v), for all v; so that's as far as we can go in assigning a meaning to the expression.

A formula is a Boolean-valued expression. There are some basic constant formulas that are true regardless of the values we assign to their declared constants—for example, the formula

$$(S \subset T) \equiv (S \cap T = S)$$

Such a formula is said to be valid.

#### Formal Semantics

Section 16.1 defines all the built-in constant operators in terms of a subset of them called the primitive operators. These definitions can be formulated as an inductive set of rules that define the meaning  $[\![c]\!]$  of any basic constant expression c. For example, from the definition

$$e \notin S \stackrel{\triangle}{=} \neg (e \in S)$$

we get the rule

$$\llbracket e \notin S \rrbracket = \neg(\llbracket e \rrbracket \in \llbracket S \rrbracket)$$

These rules define the meaning of a basic constant expression to be an expression containing only primitive constant operators and declared constants.

A basic constant expression e is a formula iff its meaning [e] is Boolean-valued, regardless of what values are substituted for the declared constants. As explained in Section 16.1.3, this will depend on whether we are using the liberal, moderate, or conservative interpretations of the Boolean operators.

If S and T are constants declared as above, then the meaning  $[\![\exists\,x:S\subseteq T(x)]\!]$  of the expression  $\exists\,x:S\subseteq T(x)$  is the expression itself. Logicians usually carry things further, assigning some meanings  $[\![S]\!]$  and  $[\![T]\!]$  to declared constants and defining  $[\![\exists\,x:S\subseteq T(x)]\!]$  to equal  $\exists\,x:[\![S]\!]\subseteq [\![T]\!](x)$ . For simplicity, I have short-circuited that extra level of meaning.

We are taking as given the meaning of an expression containing only primitive constant operators and declared constants. In particular, we take as primitive the notion of validity for such expressions. Section 16.1 defines the meaning of any basic constant expression in terms of these expressions, so it defines what it means for a basic constant formula to be valid.

# 16.2.2 The Meaning of a State Function

A *state* is an assignment of values to variables. (In ZF set theory, on which the semantics of TLA<sup>+</sup> is based, *value* is just another term for *set*.) States were discussed in Sections 2.1 and 2.3.

A state function is an expression that is built from declared variables, declared constants, and constant operators. (State functions can also contain ENABLED expressions, which are described below.) State functions are discussed on page 25 in Section 3.1. A state function assigns a constant expression to every state. If state function e assigns to state s the constant expression v, then we say that v is the value of e in state s. For example, if s is a declared variable, s is a declared constant, and s is a state that assigns to s the value 42; then the value of s in state s is the constant expression s in A Boolean-valued state function is called a state predicate. A state predicate is valid iff it has the value TRUE in every state.

#### Formal Semantics

A state is an assignment of values to variables. Formally, a state s is a function whose domain is the set of all variable names, where s["x"] is the value that s assigns to variable x. We write s[x] instead of s["x"].

A basic state function is an expression that is built from declared variables, declared constants, constant operators, and ENABLED expressions, which are expressions of the form ENABLED e. An ENABLED-free basic state function is one with no ENABLED expressions. The meaning of a basic state function is a mapping from states to values. We let s[e] be the value that state function e assigns to a state e. Since a variable is a state function, we thus say both that state e assigns e assigns e and that the state function e assigns e assigns e and that the state function e assigns e assigns e and that the state function e assigns e assigns e assigns e and that the state function e assigns e assigns e and that the state function e assigns e as e as e and that the state function e as e as e as e as e and e as e and e as e are e as e as e as e as e as e and e as e as e as e and e as e as e and e as e as e and e as e as e as e and e as e and e as e as e and e as e

Using the meanings assigned to the constant operators in Section 16.1 above, we inductively define s[e] for any ENABLED-free state function e to be an expression built from the primitive TLA<sup>+</sup> constant operators, declared constants, and the values assigned by s to each variable. For example, if x is a variable and S is a constant, then

$$s[\![x \notin S]\!] = \neg(s[\![x]\!] \in S)$$

It is easy to see that s[c] equals [c], for any constant expression c. (This expresses formally that a constant has the same value in all states.)

To define the meaning of all basic state function, not just ENABLED-free ones, we must define the meaning of an ENABLED expression. This is done below.

The formal semantics talks about state functions, not state predicates. Because  $TLA^+$  is typeless, there is no formal distinction between a state predicate and a state function. By a state predicate, we mean a state function e such that s[e] is Boolean-valued for every reachable state s of some specification. See the discussion of actions on pages 313–314.

I described the meaning of a state function as a "mapping" on states. This mapping cannot be a function, because there is no set of all states. Since for any set S there is a state that assigns the value S to each variable, there are too many states to form a set. (See the discussion of Russell's paradox on page 66.) To be formal, we should define an operator M such that, if s is a state and e is a syntactically correct basic state function, then M(s,e), which we write s[e], is the basic constant expression that is the meaning of e in state s.

Actually, this way of describing the semantics isn't right either. A state is a mapping from variables to values (sets), not to constant expressions. Since there are an uncountable number of sets and only a countable number of finite sequences of strings, there are values that can't be described by any expression. Suppose  $\xi$  is such a value, and let s be a state that assigns the value  $\xi$  to the variable x. Then  $s[x = \{\}]$  equals  $\xi = \{\}$ , which isn't a constant expression because  $\xi$  isn't an expression. So, to be really formal, we would have to define a semantic constant expression to be one made from primitive constant operators,

declared constants, and arbitrary values. The meaning of a basic state function is a mapping from states to semantic constant expressions.

We won't bother with these details. Instead, we define a semi-formal semantics for basic expressions that is easier to understand. Mathematically sophisticated readers who understand the less formal exposition should be able to fill in the missing formal details.

#### 16.2.3 Action Operators

A transition function is an expression built from state functions using the priming operator (') and the other action operators of TLA<sup>+</sup> listed in Table 3 on page 269. A transition function assigns a value to every step, where a step is a pair of states. In a transition function, an unprimed occurrence of a variable x represents the value of x in the first (old) state, and a primed occurrence of x represents its value in the second (new) state. For example, if state x assigns the value 4 to x and state x assigns the value 5 to x, then the transition function x' - x assigns to the step  $x \to x$  the value 5 – 4, which equals 1 (if – has its usual definition).

An action is a Boolean-valued transition function, such as x' > x. We say that action A is true on step  $s \to t$ , or that  $s \to t$  is an A step, iff A assigns the value TRUE to  $s \to t$ . An action is said to be valid iff it is true on any step.

The action operators of  $TLA^+$  other than ' have the following meanings, where A and B are actions and e is a state function:

$$[A]_e \stackrel{\triangle}{=} A \lor (e' = e)$$

$$\langle A \rangle_e \stackrel{\triangle}{=} A \wedge (e' \neq e)$$

ENABLED A is the state function that is true in state s iff there is some state t such that  $s \to t$  is an A step.

UNCHANGED 
$$e \stackrel{\triangle}{=} e' = e$$

 $A \cdot B$  is the action that is true on step  $s \to t$  iff there is a state u such that  $s \to u$  is an A step and  $u \to t$  is a B step.

Priming and the construct  $[A]_v$  are introduced in Section 2.2 (page 15); the UNCHANGED operator is introduced on page 26 of Section 3.1; ENABLED is introduced on page 97 of Section 8.4; the construct  $\langle A \rangle_v$  is defined on page 91 of Section 8.1; and the action-composition operator "·" is introduced in Section 7.3 (page 76).

#### Formal Semantics

A basic transition function is a basic expression that does not contain any temporal operators. The meaning of a basic transition function e is an assignment of a basic constant expression  $\langle s, t \rangle \llbracket e \rrbracket$  to any pair of states  $\langle s, t \rangle$ . (We use here the more conventional notation  $\langle s, t \rangle$  instead of  $s \to t$ .) A transition function is valid iff  $\langle s, t \rangle \llbracket e \rrbracket$  is valid, for all states s and t.

If e is a basic state function, then we interpret e as a basic transition function by defining  $\langle s,t\rangle \llbracket e \rrbracket$  to equal  $s\llbracket e \rrbracket$ . As indicated above, UNCHANGED and the constructs  $[A]_e$  and  $\langle A\rangle_e$  are defined in terms of priming. To define the meanings of the remaining action operators, we first define existential quantification over all states. Let IsAState be an operator such that IsAState(s) is true iff s is a state—that is, a function whose domain is the set of all variable names. (It's easy to define IsAState using the operator IsAFcn, defined on page 303.) Existential quantification over all states is then defined by

$$\exists_{\text{state }} s : p \triangleq \exists s : IsAState(s) \land p$$

for any formula p. The meanings of all transition functions and all state functions (including ENABLED expressions) is then defined inductively by the definitions already given and the following definitions of the remaining action operators:

e' is the transition function defined by  $\langle s,t\rangle \llbracket e' \rrbracket \stackrel{\triangle}{=} t \llbracket e \rrbracket$  for any state function e.

ENABLED A is the state function defined by

$$s[[ENABLED A]] \stackrel{\triangle}{=} \exists_{state} t : \langle s, t \rangle [[A]]$$

for any transition function A.

 $A \cdot B$  is the transition function defined by

$$\langle s,t\rangle \llbracket A\cdot B\rrbracket \ \stackrel{\Delta}{=} \ \exists_{\,\mathrm{state}}\, u: \langle s,u\rangle \llbracket A\rrbracket \wedge \langle u,t\rangle \llbracket B\rrbracket$$

for any transition functions A and B.

The formal semantics talks about transition functions, not actions. Since TLA<sup>+</sup> is typeless, there is no formal distinction between an action and an arbitrary transition function. We could define an action A to be a transition function such that  $\langle s,t\rangle[\![A]\!]$  is a Boolean for all states s and t. However, what we usually mean by an action is a transition function A such that  $\langle s,t\rangle[\![A]\!]$  is a Boolean whenever s and t are reachable states of some specification. For example, a specification with a variable b of type BOOLEAN might contain an action  $b \wedge (y' = y)$ . We can calculate the meaning of ENABLED  $(b \wedge (y' = y))$  as follows:

Types are explained on page 25.

$$\begin{split} s & \text{[ENABLED } (b \land (y' = y)) \text{]} \\ &= \exists_{\text{state}} \, t : \langle s, t \rangle [\![b \land (y' = y)]\!] & \text{By definition of ENABLED.} \\ &= \exists_{\text{state}} \, t : \langle s, t \rangle [\![b]\!] \land (\langle s, t \rangle [\![y']\!] = \langle s, t \rangle [\![y]\!]) & \text{By definition of } \land \text{ and } =. \\ &= \exists_{\text{state}} \, t : s [\![b]\!] \land (t [\![y]\!] = s [\![y]\!]) & \text{By definition of } ', \text{ since } \langle s, t \rangle [\![e]\!] = s [\![e]\!], \\ &\text{for any state function } e. \end{split}$$

If  $s[\![b]\!]$  is a Boolean, we can now continue the calculation as follows:

```
 \exists_{\text{ state }} t : s\llbracket b \rrbracket \wedge (t\llbracket y \rrbracket = s\llbracket y \rrbracket) \\ = s\llbracket b \rrbracket \wedge \exists_{\text{ state }} t : (t\llbracket y \rrbracket = s\llbracket y \rrbracket) \text{ By predicate logic, since } t \text{ does not occur in } s\llbracket b \rrbracket. \\ = s\llbracket b \rrbracket \qquad \text{The existence of } t \text{ is obvious—for example, let it equal } s.
```

Hence,  $s[[ENABLED (b \land (y'=y))]]$  equals s[[b]], if s[[b]] is a Boolean. However, if s is a state that assigns the value 2 to the variable b and the value -7 to the variable y, then

$$s[[ENABLED (b \land (y'=y))]] = \exists_{state} t : 2 \land (t[[y]] = -7)$$

The last expression may or may not equal 2. (See the discussion of the interpretation of the Boolean operators in Section 16.1.3 on page 296.) If the specification we are writing makes sense, it can depend on the meaning of ENABLED  $(b \land (y'=y))$  only for states in which the value of b is a Boolean. We don't care about its value in a state that assigns to b the value 2, just as we don't care about the value of 3/x in a state that assigns the value "abc" to x. See the discussion of silly expressions in Section 6.2 (page 67).

### 16.2.4 Temporal Operators

As explained in Section 8.1, a temporal formula F is true or false for a behavior, where a behavior is a sequence of states. Syntactically, a temporal formula is defined inductively to be a state predicate or a formula having one of the forms shown in Table 4 on page 269, where e is a state function, A is an action, and F and G are temporal formulas. All the temporal operators in Table 4 are explained in Chapter 8—except for  $\stackrel{+}{\Longrightarrow}$ , which is explained in Section 10.7 (page 156).

The formula  $\Box F$  is true for a behavior  $\sigma$  iff the temporal formula F is true for  $\sigma$  and all suffixes of  $\sigma$ . To define the constructs  $\Box[A]_e$  and  $\diamondsuit\langle A\rangle_e$ , we regard an action B to be a temporal formula that is true of a behavior  $\sigma$  iff the first two states of  $\sigma$  form a B step. Thus,  $\Box[A]_e$  is true of  $\sigma$  iff every successive pair of states of  $\sigma$  is a  $[A]_e$  step. All the other temporal operators of  $\mathrm{TLA}^+$ , except  $\exists$ ,  $\bigvee$ , and  $\overset{+}{\smile}$ , are defined as follows in terms of  $\Box$ :

The temporal existential quantifier  $\exists$  is a hiding operator,  $\exists x : F$  meaning formula F with the variable x hidden. To define this more precisely, we first define  $\natural \sigma$  to be the (possibly finite) sequence of states obtained by removing

from  $\sigma$  all stuttering steps—that is, by removing any state that is the same as the previous one. We then define  $\sigma \sim_x \tau$  to be true iff  $\natural \sigma$  and  $\natural \tau$  are the same except for the values that their states assign to the variable x. Thus,  $\sigma \sim_x \tau$  is true iff  $\sigma$  can be obtained from  $\tau$  (or vice-versa) by adding and/or removing stuttering steps and changing the values assigned to x by its states. Finally,  $\exists x : F$  is defined to be true for a behavior  $\sigma$  iff F is true for some behavior  $\tau$  such that  $\sigma \sim_x \tau$ .

The temporal universal quantifier  $\forall$  is defined in terms of  $\exists$  by

$$\forall x : F \triangleq \neg(\exists x : \neg F)$$

The formula  $F \xrightarrow{\perp} G$  asserts that G does not become false before F does. More precisely, we define a formula H to be true for a finite prefix  $\rho$  of a behavior  $\sigma$  iff H is true for some (infinite) behavior that extends  $\rho$ . (In particular, H is true of the empty prefix iff H satisfies some behavior.) Then  $F \xrightarrow{\perp} G$  is defined to be true for a behavior  $\sigma$  iff (i)  $F \Rightarrow G$  is true for  $\sigma$  and (ii) for every finite prefix  $\rho$  of  $\sigma$ , if F is true for  $\rho$  then G is true for the prefix of  $\sigma$  that is one state longer than  $\rho$ .

#### Formal Semantics

Formally, a behavior is a function from the set Nat of natural numbers to states. (We think of a behavior  $\sigma$  as the sequence  $\sigma[0], \sigma[1], \ldots$  of states.) The meaning of a temporal formula is a predicate on behaviors—that is, a mapping from behaviors to Booleans. We write  $\sigma \models F$  for the value that the meaning of F assigns to the behavior  $\sigma$ . The temporal formula F is valid iff  $\sigma \models F$  is true, for all behaviors  $\sigma$ .

Above, we have defined all the other temporal operators in terms of  $\Box$ ,  $\exists$ , and  $\dot{}$  $\Rightarrow$ . Formally, since an action is not a temporal formula, the construct  $\Box[A]_e$  is not an instance of the temporal operator  $\Box$ , so its meaning should be defined separately. The construct  $\Diamond\langle A\rangle_e$ , which is similarly not an instance of  $\Diamond$ , is then defined to equal  $\neg\Box[\neg A]_e$ .

To define the meaning of  $\square$ , we first define  $\sigma^{+n}$  to be the behavior obtained by deleting the first n states of  $\sigma$ :

$$\sigma^{+n} \stackrel{\triangle}{=} [i \in Nat \mapsto \sigma[i+n]]$$

We then define the meaning of  $\square$  as follows, for any temporal formula F, transition function A and state function e:

$$\sigma \models \Box F \quad \stackrel{\triangle}{=} \ \forall \, n \in Nat : \, \sigma^{+n} \models F$$
  
$$\sigma \models \Box [A]_e \stackrel{\triangle}{=} \ \forall \, n \in Nat : \, \langle \sigma[n], \sigma[n+1] \rangle \llbracket [A]_e \rrbracket$$

Instead of writing  $\sigma_i$  as in Chapter 8, we use here the standard functional notation  $\sigma[i]$ .

To formalize the definition of  $\exists$  given above, we first define  $\natural$  as follows, letting f be the function such that  $\sigma[n] = \natural \sigma[f[n]]$ , for all n:

$$\exists \text{ Let } f[n \in Nat] \ \stackrel{\triangle}{=} \ \text{if } n = 0 \text{ Then } 0 \\ \text{Else if } \sigma[n] = \sigma[n-1] \\ \text{Then } f[n-1] \\ \text{Else } f[n-1] + 1 \\ S \ \stackrel{\triangle}{=} \ \{f[n]: n \in Nat\} \\ \text{In } [n \in S \mapsto \sigma[\text{Choose } i \in Nat: f[i] = n]]$$

Next, let  $s_{x \leftarrow v}$  be the state that is the same as state s except that it assigns to the variable x the value v. We then define  $\sim_x$  by

$$\sigma \sim_x \tau \stackrel{\triangle}{=} \exists \sigma = [n \in \text{DOMAIN} \exists \tau \mapsto \tau_{x \leftarrow \exists \sigma[n] \llbracket x \rrbracket}]$$

We next define existential quantification over behaviors. This is done much as we defined quantification over states on page 313 above; we first define IsABehavior so that  $IsABehavior(\sigma)$  is true iff  $\sigma$  is a behavior, and we then define

$$\exists_{\text{behavior}} \sigma : F \triangleq \exists \sigma : IsABehavior(\sigma) \land F$$

We can now define the meaning of  $\exists$  by

$$\sigma \models \exists x : F \stackrel{\triangle}{=} \exists_{\text{behavior}} \tau : (\sigma \sim_x \tau) \land (\tau \models F)$$

Finally, we define the meaning of  $\stackrel{+}{\rightharpoonup}$  as follows:

$$\begin{array}{ll} \sigma \models F \xrightarrow{+} G & \triangleq \\ & \text{LET } PrefixSat(n,H) & \triangleq \\ & \exists_{\text{behavior}} \tau : \wedge \forall \, i \in 0 \ldots (n-1) : \tau[i] = \sigma[i] \\ & \wedge \tau \models H \\ & \text{IN } \wedge \sigma \models F \Rightarrow G \\ & \wedge \forall \, n \in Nat : PrefixSat(n,F) \Rightarrow PrefixSat(n+1,G) \end{array}$$

# Chapter 17

# The Meaning of a Module

Chapter 16 defines the meaning of the built-in TLA<sup>+</sup> operators. In doing so, it defines the meaning of a basic expression—that is, of an expression containing only built-in operators, declared constants, and declared variables. We now define the meaning of a module in terms of basic expressions. Since a TLA<sup>+</sup> specification consists of a collection of modules, this defines the semantics of TLA<sup>+</sup>.

We also complete the definition of the syntax of TLA<sup>+</sup> by giving the remaining context-dependent syntactic conditions not described in Chapter 15. Here's a list of some illegal expressions that satisfy the grammar of Chapter 15, and where in this chapter you can find the conditions that make them illegal.

- F(x), if F is defined by  $F(x,y) \triangleq x + y$  (Section 17.1)
- (x'+1)' (Section 17.2)
- x + 1, if x is not defined or declared (Section 17.3)
- $F \stackrel{\triangle}{=} 0$ , if F is already defined (Section 17.5)

This chapter is meant to be read in its entirety. To try to make it as readable as possible, I have made the exposition somewhat informal. Wherever I could, I have used examples in place of formal definitions. The examples assume that you understand the approximate meanings of the TLA<sup>+</sup> constructs, as explained in Part I. I hope that mathematically sophisticated readers will see how to fill in the missing formalism.

# 17.1 Operators and Expressions

Because it uses conventional mathematical notation, TLA<sup>+</sup> has a rather rich syntax, with several different ways of expressing the same basic type of math-

ematical operation. For example, the following expressions are all formed by applying an operator to a single argument e:

$$Len(e) - e \quad \{e\} \quad e'$$

This section develops a uniform way of writing all these expressions, as well as more general kinds of expressions.

## 17.1.1 The Arity and Order of an Operator

An operator has an *arity* and an *order*. An operator's arity describes the number and order of its arguments. It's the arity of the Len operator that tells us that Len(s) is a legal expression, while Len(s,t) and Len(+) are not. All the operators of  $TLA^+$ , whether built-in or defined, fall into three classes: 0th-, 1st-, and 2nd-order operators. Here is how these classes, and their arities, are defined:

Len is defined in the Sequences module on page 341.

- 0.  $E \triangleq x' + y$  defines E to be the 0th-order operator x' + y. A 0th-order operator takes no arguments, so it is an ordinary expression. We represent the arity of such an operator by the symbol  $\_$  (underscore).
- 1.  $F(x,y) \triangleq x \cup \{z,y\}$  defines F to be a 1st-order operator. For any expressions  $e_1$  and  $e_2$ , it defines  $F(e_1,e_2)$  to be an expression. We represent the arity of F by  $\langle -, \rangle$ .
  - In general, a 1st-order operator takes expressions as arguments. Its arity is the tuple  $\langle \_, ..., \_ \rangle$ , with one  $\_$  for each argument.
- 2.  $G(f(-,-),x,y) \triangleq f(x,\{x,y\})$  defines G to be a 2nd-order operator. The operator G takes three arguments: its first argument is a 1st-order operator that takes two arguments; its last two arguments are expressions. For any operator Op of arity  $\langle -, \rangle$ , and any expressions  $e_1$  and  $e_2$ , this defines  $G(Op, e_1, e_2)$  to be an expression. We say that G has arity  $\langle \langle -, \rangle, -, \rangle$ .

In general, the arguments of a 2nd-order operator may be expressions or 1st-order operators. A 2nd-order operator has an arity of the form  $\langle a_1, \ldots, a_n \rangle$ , where each  $a_i$  is either  $\_$  or  $\langle \_, \ldots, \_ \rangle$ . (We can consider a 1st-order operator to be a degenerate case of a 2nd-order operator.)

It would be easy enough to define 3rd- and higher-order operators. TLA<sup>+</sup> does not permit them because they are of little use and would make it harder to check level-correctness, which is discussed in Section 17.2 below.

<sup>&</sup>lt;sup>1</sup>Even though it allows 2nd-order operators, TLA<sup>+</sup> is still what logicians call a first-order logic because it permits quantification only over 0th-order operators. A higher-order logic would allow us to write the formula  $\exists x(\_) : exp$ .

## 17.1.2 $\lambda$ Expressions

When we define a 0th-order operator E by  $E \triangleq exp$ , we can write what the operator E equals—it equals the expression exp. We can explain the meaning of this definition by saying that it assigns the value exp to the symbol E. To explain the meaning of an arbitrary TLA<sup>+</sup> definition, we need to be able to write what a 1st- or 2nd-order operator equals—for example, the operator F defined by

$$F(x,y) \stackrel{\Delta}{=} x \cup \{z,y\}$$

TLA<sup>+</sup> provides no way to write an expression that equals this operator F. (A TLA<sup>+</sup> expression can equal only a 0th-order operator.) We therefore generalize expressions to  $\lambda$  expressions, and we write the operator that F equals as the  $\lambda$  expression

$$\lambda x, y : x \cup \{z, y\}$$

The symbols x and y in this  $\lambda$  expression are called  $\lambda$  parameters. We use  $\lambda$  expressions only to explain the meaning of TLA<sup>+</sup> specifications; we can't write a  $\lambda$  expression in TLA<sup>+</sup>.

We also allow 2nd-order  $\lambda$  expressions, where the operator G defined by

$$G(f(\_,\_), x, y) \stackrel{\triangle}{=} f(y, \{x, z\})$$

is equal to the  $\lambda$  expression

$$(17.1) \lambda f(-,-), x, y : f(y, \{x,z\})$$

The general form of a  $\lambda$  expression is  $\lambda p_1, \ldots, p_n : exp$ , where exp is a  $\lambda$  expression, each parameter  $p_i$  is either an identifier  $id_i$  or has the form  $id_i(\_, \ldots, \_)$ , and the  $id_i$  are all distinct. We call  $id_i$  the identifier of the  $\lambda$  parameter  $p_i$ . We consider the n=0 case, the  $\lambda$  expression  $\lambda : exp$  with no parameters, to be the expression exp. This makes a  $\lambda$  expression a generalization of an ordinary expression.

A  $\lambda$  parameter identifier is a bound identifier, just like the identifier x in  $\forall x : F$ . As with any bound identifiers, renaming the  $\lambda$  parameter identifiers in a  $\lambda$  expression doesn't change the meaning of the expression. For example, (17.1) is equivalent to

$$\lambda \ abc(\underline{\ },\underline{\ }), \ qq, \ m : \ abc(m, \{qq, z\})$$

For obscure historical reasons, this kind of renaming is called  $\alpha$  conversion.

If Op is the  $\lambda$  expression  $\lambda p_1, \ldots, p_n : exp$ , then  $Op(e_1, \ldots, e_n)$  equals the result of replacing the identifier of the  $\lambda$  parameter  $p_i$  in exp with  $e_i$ , for all i in  $1 \ldots n$ . For example,

$$(\lambda x, y : x \cup \{z, y\}) (TT, w + z) = TT \cup \{z, (w + z)\}$$

This procedure for evaluating the application of a  $\lambda$  expression is called  $\beta$  reduction.

## 17.1.3 Simplifying Operator Application

To simplify the exposition, I assume that every operator application is written in the form  $Op(e_1, \ldots, e_n)$ . TLA<sup>+</sup> provides a number of different syntactic forms for operator application, so I have to explain how they are translated into this simple form. Here are all the different forms of operator application and their translations.

• Simple constructs with a fixed number of arguments, including infix operators like +, prefix operators like ENABLED, and constructs like WF, function application, and IF/THEN/ELSE. These operators and constructs pose no problem. We can write +(a,b) instead of a+b, IfThenElse $(p,e_1,e_2)$  instead of

```
IF p THEN e_1 ELSE e_2
```

and Apply(f, e) instead of f[e]. An expression like a + b + c is an abbreviation for (a + b) + c, so it can be written +(+(a, b), c).

• Simple constructs with a variable number of arguments—for example,  $\{e_1, \ldots, e_n\}$  and  $[h_1 \mapsto e_1, \ldots, h_n \mapsto e_n]$ . We can consider each of these constructs to be repeated application of simpler operators with a fixed number of arguments. For example,

$$\{e_1, \ldots, e_n\} = \{e_1\} \cup \ldots \cup \{e_n\}$$
  
 $[h_1 \mapsto e_1, \ldots, h_n \mapsto e_n] = [h_1 \mapsto e_1] @@ \ldots @@[h_n \mapsto e_n]$ 

where @@ is defined in the TLC module, on page 248. Of course,  $\{e\}$  can be written Singleton(e) and  $[h \mapsto e]$  can be written Record("h", e). Note that an arbitrary CASE expression can be written in terms of CASE expressions of the form

Case 
$$p \to e \square q \to f$$

using the relation

CASE 
$$p_1 \to e_1 \square \ldots \square p_n \to e_n =$$

$$CASE \ p_1 \to e_1 \square (p_2 \vee \ldots \vee p_n) \to (CASE \ p_2 \to e_2 \square \ldots \square p_n \to e_n)$$

• Constructs that introduce bound variables—for example,

$$\exists x \in S : x + z > y$$

We can rewrite this expression as

$$ExistsIn(S, \lambda x: x+z>y)$$

where ExistsIn is a 2nd-order operator of arity  $\langle \_, \langle \_ \rangle \rangle$ . All the variants of the  $\exists$  construct can be represented as expressions using either  $\exists x \in S : e$  or  $\exists x : e$ . (Section 16.1.1 shows how these variants can be translated into expressions using only  $\exists x : e$ , but those translations don't maintain the

17.2. LEVELS 321

scoping rules—for example, rewriting  $\exists x \in S : e \text{ as } \exists x : (x \in S) \land e \text{ moves } S \text{ inside the scope of the bound variable } x.)$ 

All other constructs that introduce bound variables, such as  $\{x \in S : exp\}$ , can similarly be expressed in the form  $Op(e_1, \ldots, e_n)$  using  $\lambda$  expressions and 2nd-order operators Op. (Chapter 16 explains how to express constructs like  $\{\langle x, y \rangle \in S : exp\}$ , which have a tuple of bound identifiers, in terms of constructs with ordinary bound identifiers.)

- Operator applications such as M(x)! Op(y, z) that arise from instantiation. We write this as M! Op(x, y, z).
- LET expressions. The meaning of a LET expression is explained in Section 17.4 below. For now, we consider only LET-free  $\lambda$  expressions—ones that contain no LET expressions.

For uniformity, I will call an operator symbol an *identifier*, even if it is a symbol like + that isn't an identifier according to the syntax of Chapter 15.

## 17.1.4 Expressions

We can now inductively define an expression to be either a 0th-order operator, or to have the form  $Op(e_1,\ldots,e_n)$  where Op is an operator and each  $e_i$  is either an expression or a 1st-order operator. The expression must be arity-correct, meaning that Op must have arity  $\langle a_1,\ldots,a_n\rangle$ , where each  $a_i$  is the arity of  $e_i$ . In other words,  $e_i$  must be an expression if  $a_i$  equals  $\_$ ; otherwise it must be a 1st-order operator with arity  $a_i$ . We require that Op not be a  $\lambda$  expression. (If it is, we can use  $\beta$  reduction to evaluate  $Op(e_1,\ldots,e_n)$  and eliminate the  $\lambda$  expression Op.) Hence, a  $\lambda$  expression can appear in an expression only as an argument of a 2nd-order operator. This implies that only 1st-order  $\lambda$  expressions can appear in an expression.

We have eliminated all bound identifiers except the ones in  $\lambda$  expressions. We maintain the TLA<sup>+</sup> requirement that an identifier that already has a meaning cannot be used as a bound identifier. Thus, in any  $\lambda$  expression  $\lambda p_1, \ldots, p_n : exp$ , the identifiers of the parameters  $p_i$  cannot appear as parameter identifiers in any  $\lambda$  expression that occurs in exp.

Remember that  $\lambda$  expressions are used only to explain the semantics of TLA<sup>+</sup>. They are not part of the language, and they can't be used in a TLA<sup>+</sup> specification.

## 17.2 Levels

TLA<sup>+</sup> has a class of syntactic restrictions that come from the underlying logic TLA and have no counterpart in ordinary mathematics. The simplest of these is

that "double-priming" is prohibited. For example, (x' + y)' is not syntactically well-formed, and is therefore meaningless, because the operator ' (priming) can be applied only to a state function, not to a transition function like x' + y. This class of restriction is expressed in terms of *levels*.

In TLA, an expression has one of four basic levels, which are numbered 0, 1, 2, and 3. These levels are described below, using examples that assume x, y, and c are declared by

VARIABLES x, y CONSTANT c

and symbols like + have their usual meanings.

- 0. A constant-level expression is a constant; it contains only constants and constant operators. Example: c + 3.
- 1. A *state*-level expression is a state function; it may contain constants, constant operators, and unprimed variables. Example: x + 2 \* c.
- 2. A transition-level expression is a transition function; it may contain anything except temporal operators. Example: x' + y > c.
- 3. A temporal-level expression is a temporal formula; it may contain any TLA operator. Example:  $\Box[x'>y+c]_{\langle x,y\rangle}$ .

Chapter 16 assigns meanings to all basic expressions—ones containing only the built-in operators of TLA<sup>+</sup> and declared constants and variables. The meaning assigned to an expression depends as follows on its level.

- 0. The meaning of a constant-level basic expression is a constant-level basic expression containing only primitive operators.
- 1. The meaning of a state-level basic expression e is an assignment of a constant expression s[e] to any state s.
- 2. The meaning of a transition-level basic expression e is an assignment of a constant expression  $\langle s, t \rangle \llbracket e \rrbracket$  to any transition  $s \to t$ .
- 3. The meaning of a temporal-level basic expression F is an assignment of a constant expression  $\sigma \models F$  to any behavior  $\sigma$ .

An expression of any level can be considered to be an expression of a higher level, except that a transition-level expression is not a temporal-level expression.<sup>2</sup> For example, if x is a declared variable, then the state-level expression x > 2 is the

 $<sup>^2</sup>$ More precisely, a transition-level expression that is not a state-level expression is not a temporal-level expression.

17.2. LEVELS 323

temporal-level formula such that  $\sigma \models x$  is the value of x > 2 in the first state of  $\sigma$ , for any behavior  $\sigma$ .<sup>3</sup>

A set of simple rules inductively defines whether a basic expression is *level-correct* and, if so, what its level is. Here are some of the rules:

- A declared constant is a level-correct expression of level 0.
- A declared variable is a level-correct expression of level 1.
- If Op is declared to be a 1st-order constant operator, then the expression  $Op(e_1, \ldots, e_n)$  is level-correct iff each  $e_i$  is level-correct, in which case its level is the maximum of the levels of the  $e_i$ .
- $e_1 \in e_2$  is level-correct iff  $e_1$  and  $e_2$  are, in which case its level is the maximum of the levels of  $e_1$  and  $e_2$ .
- e' is level-correct and has level 2 iff e is level-correct and has level at most 1.4
- ENABLED e is level-correct and has level 1 iff e is level-correct and has level at most 2.
- $\exists x : e$  is level-correct and has level l iff e is level-correct and has level l, when x is considered to be a declared constant.
- $\exists x : e$  is level-correct and has level 3 iff e is level-correct and has any level other than 2, when x is considered to be a declared variable.

There are similar rules for the other TLA<sup>+</sup> operators.

A useful consequence of these rules is that level-correctness of a basic expression does not depend on the levels of the declared identifiers. In other words, an expression e is level-correct when e is declared to be a constant iff it is level-correct when e is declared to be a variable. Of course, the level of e may depend on the level of e.

We can abstract these rules by generalizing the concept of a level. So far, we have defined the level only of an expression. We can define the level of a 1st- or 2nd-order operator Op to be a rule for determining the level-correctness and level of an expression  $Op(e_1, \ldots, e_n)$  as a function of the levels of the arguments  $e_i$ . The level of a 1st-order operator is a rule, so the level of a 2nd-order operator Op is a rule that depends in part on rules—namely, on the levels of the arguments that are operators. This makes a rigorous general definition of levels for 2nd-order operators rather complicated. Fortunately, there's a simpler, less general

<sup>&</sup>lt;sup>3</sup>The expression x + 2 can be considered to be a temporal-level expression that, like the temporal-level expression  $\Box(x + 2)$ , is silly. (See the discussion of silliness in Section 6.2 on page 67.)

<sup>&</sup>lt;sup>4</sup>If e is a constant expression, then e' equals e, so we could consider e' to have level 0. For simplicity, we consider e' to have level 2 even if e is a constant.

definition that handles all the operators of TLA<sup>+</sup>. Even more fortunately, you don't have to know it, so I won't bother writing it down. All you need to know is that there exists a way of assigning a level to every built-in operator of TLA<sup>+</sup>. The level-correctness and level of any basic expression is then determined by those levels and the levels of the declared identifiers that occur in the expression.

One important class of operator levels are the *constant* levels. Any expression built from constant-level operators and declared constants has constant level. The built-in constant operators of TLA<sup>+</sup>, listed in Tables 1 and 2 (pages 268 and 269) all have constant level. Any operator defined solely in terms of constant-level operators and declared constants has constant level.

We now extend the definition of level-correctness from expressions to  $\lambda$  expressions. We define the  $\lambda$  expression  $\lambda p_1, \ldots, p_n : exp$  to be level-correct iff exp is level-correct when the  $\lambda$  parameter identifiers are declared to be constants of the appropriate arity. For example,  $\lambda p$ ,  $q(\_) : exp$  is level-correct iff exp is level-correct with the additional declaration

Constants 
$$p, q(\_)$$

This inductively defines level-correctness for  $\lambda$  expressions. The definition is reasonable because, as observed a few paragraphs ago, the level-correctness of exp doesn't depend on whether we assign level 0 or 1 to the  $\lambda$  parameters. One can also define the level of an arbitrary  $\lambda$  expression, but that would require the general definition of the level of an operator, which we want to avoid.

### 17.3 Contexts

Syntactic correctness of a basic expression depends on the arities of the declared identifiers. The expression  $Foo = \{\}$  is syntactically correct if Foo is declared to be a variable, and hence of arity  $\_$ , but not if it's declared to be a (1st-order) constant of arity  $\langle \_ \rangle$ . The meaning of a basic expression also depends on the levels of the declared identifiers. We can't determine those arities and levels just by looking at the expression itself; they are implied by the context in which the expression appears. A nonbasic expression contains defined as well as declared operators. Its syntactic correctness and meaning depend on the definitions of those operators, which also depend on the context. This section defines a precise notion of a context.

For uniformity, built-in operators are treated the same as defined and declared operators. Just as the context might tell us that the identifier x is a declared variable, it tells us that  $\in$  is declared to be a constant-level operator of arity  $\langle -, - \rangle$  and that  $\notin$  is defined to equal  $\lambda a, b : \neg (\in (a, b))$ . We assume a standard context that specifies all the built-in operators of TLA<sup>+</sup>.

To define contexts, let's first define declarations and definitions. A declaration assigns an arity and level to an operator name. A definition assigns a LET-free  $\lambda$  expression to an operator name. A module definition assigns the meaning

of a module to a module name, where the meaning of a module is defined in Section 17.5 below.<sup>5</sup> A *context* consists of a set of declarations, definitions, and module definitions such that

- C1. An operator name is declared or defined at most once by the context. (This means that it can't be both declared and defined.)
- C2. No operator defined or declared by the context appears as the identifier of a  $\lambda$  parameter in any definition's expression.
- C3. Every operator name that appears in a definition's expression is either a  $\lambda$  parameter's identifier or is declared (not defined) by the context.
- C4. No module name is assigned meanings by two different module definitions.

Module and operator names are handled separately. The same string may be both a module name that is defined by a module definition and an operator name that is either declared or defined by an ordinary definition.

Here is an example of a context that declares the symbols  $\cup$ , a, b, and  $\in$ , defines the symbols c and foo, and defines the module Naturals:

(17.2) 
$$\{ \cup : \langle -, - \rangle, \quad a : -, \quad b : -, \quad \in : \langle -, - \rangle, \quad c \stackrel{\triangle}{=} \cup (a, b),$$
  
 $foo \stackrel{\triangle}{=} \lambda p, q(-) : \in (p, \cup (q(b), a)), \quad Naturals \stackrel{m}{=} \dots \}$ 

Not shown are the levels assigned to the operators  $\cup$ , a, b, and  $\in$  and the meaning assigned to Naturals.

If  $\mathcal{C}$  is a context, a  $\mathcal{C}$ -basic  $\lambda$  expression is defined to be a  $\lambda$  expression that contains only symbols declared in  $\mathcal{C}$  (in addition to  $\lambda$  parameters). For example,  $\lambda x : \in (x, \cup (a, b))$  is a  $\mathcal{C}$ -basic  $\lambda$  expression if  $\mathcal{C}$  is the context (17.2). However, neither  $\cap (a, b)$  nor  $\lambda x : c(x, b)$  is a  $\mathcal{C}$ -basic  $\lambda$  expression because neither  $\cap$  nor c is declared in  $\mathcal{C}$ . (The symbol c is defined, not declared, in  $\mathcal{C}$ .) A  $\mathcal{C}$ -basic  $\lambda$  expression is syntactically correct if it is arity- and level-correct with the arities and levels assigned by  $\mathcal{C}$  to the expression's operators. Condition C3 states that if  $Op \triangleq exp$  is a definition in context  $\mathcal{C}$ , then exp is a  $\mathcal{C}$ -basic  $\lambda$  expression. We add to C3 the requirement that it be syntactically correct.

We also allow a context to contain a special definition of the form  $Op \triangleq ?$  that assigns to the name Op an "illegal" value? that is not a  $\lambda$  expression. This definition indicates that, in the context, it is illegal to use the operator name Op.

# 17.4 The Meaning of a $\lambda$ Expression

We now define the meaning  $\mathcal{C}[\![e]\!]$  of a  $\lambda$  expression e in a context  $\mathcal{C}$  to be a  $\mathcal{C}$ -basic  $\lambda$  expression. If e is an ordinary (nonbasic) expression, and  $\mathcal{C}$  is the

<sup>&</sup>lt;sup>5</sup>The meaning of a module is defined in terms of contexts, so these definitions appear to be circular. In fact, the definitions of context and of the meaning of a module together form a single inductive definition.

context that specifies the built-in TLA<sup>+</sup> operators and declares the constants and variables that occur in e, then this will define  $\mathcal{C}[\![e]\!]$  to be a basic expression. Since Chapter 16 defines the meaning of basic expressions, this defines the meaning of an arbitrary expression. The expression e may contain LET constructs, so this defines the meaning of LET, the one operator whose meaning is not defined in Chapter 16.

Basically,  $\mathcal{C}[\![e]\!]$  is obtained from e by replacing all defined operator names with their definitions and then applying  $\beta$  reduction whenever possible. Recall that  $\beta$  reduction replaces

$$(\lambda p_1,\ldots,p_n:exp)(e_1,\ldots,e_n)$$

with the expression obtained from exp by replacing the identifier of  $p_i$  with  $e_i$ , for each i. The definition of  $\mathcal{C}[\![e]\!]$  does not depend on the levels assigned by the declarations of  $\mathcal{C}$ . So, we ignore levels in the definition. The inductive definition of  $\mathcal{C}[\![e]\!]$  consists of the following rules:

- If e is an operator symbol, then C[[e]] equals (i) e if e is declared in C, or (ii) the λ expression of e's definition in C if e is defined in C.
- If e is  $Op(e_1, \ldots, e_n)$ , where Op is declared in  $\mathcal{C}$ , then  $\mathcal{C}[\![e]\!]$  equals the expression  $Op(\mathcal{C}[\![e_1]\!], \ldots, \mathcal{C}[\![e_n]\!])$ .
- If e is  $Op(e_1, \ldots, e_n)$ , where Op is defined in  $\mathcal{C}$  to equal the  $\lambda$  expression d, then  $\mathcal{C}[\![e]\!]$  equals the  $\beta$  reduction of  $\overline{d}(\mathcal{C}[\![e_1]\!], \ldots, \mathcal{C}[\![e_n]\!])$ , where  $\overline{d}$  is obtained from d by  $\alpha$  conversion (replacement of  $\lambda$  parameters) so that no  $\lambda$  parameter's identifier appears in both  $\overline{d}$  and some  $\mathcal{C}[\![e_i]\!]$ .
- If e is  $\lambda p_1, \ldots, p_n : exp$ , then  $\mathcal{C}[\![e]\!]$  equals  $\lambda p_1, \ldots, p_n : \mathcal{D}[\![exp]\!]$ , where  $\mathcal{D}$  is the context obtained by adding to  $\mathcal{C}$  the declarations that, for each i in  $1 \ldots n$ , assign to the  $i^{\text{th}}$   $\lambda$  parameter's identifier the arity determined by  $p_i$ .
- If e is where d is a  $\lambda$  expression and exp an expression, then  $\mathcal{C}[\![e]\!]$  equals  $\mathcal{D}[\![exp]\!]$ , where  $\mathcal{D}$  is the context obtained by adding to  $\mathcal{C}$  the definition that assigns  $\mathcal{C}[\![d]\!]$  to Op.
- If e is

LET 
$$Op(p_1, \ldots, p_n) \stackrel{\Delta}{=} \text{INSTANCE } \ldots$$
 IN  $exp$ 

then  $\mathcal{C}[\![e]\!]$  equals  $\mathcal{D}[\![exp]\!]$ , where  $\mathcal{D}$  is the new current context obtained by "evaluating" the statement

$$Op(p_1, \dots, p_n) \stackrel{\Delta}{=} \text{INSTANCE } \dots$$

in the current context C, as described in Section 17.5.5 below.

The last two conditions define the meaning of any LET construct, because

• The operator definition  $Op(p_1, \ldots, p_n) \stackrel{\triangle}{=} d$  in a LET means

$$Op \stackrel{\triangle}{=} \lambda p_1, \dots, p_n : d$$

• A function definition  $Op[x \in S] \stackrel{\triangle}{=} d$  in a Let means

$$Op \stackrel{\triangle}{=} \text{ CHOOSE } Op : Op = [x \in S \mapsto d]$$

• The expression Let  $Op_1 \triangleq d_1 \dots Op_n \triangleq d_n$  in exp is defined to equal Let  $Op_1 \triangleq d_1$  in (let ... in (let  $Op_n \triangleq d_n$  in exp)...)

The  $\lambda$  expression e is defined to be legal (syntactically well-formed) in the context  $\mathcal{C}$  iff these rules define  $\mathcal{C}[\![e]\!]$  to be a legal  $\mathcal{C}$ -basic expression.

# 17.5 The Meaning of a Module

The meaning of a module depends on a context. For an external module, which is not a submodule of another module, the context consists of declarations and definitions of all the built-in operators of TLA<sup>+</sup>, together with definitions of some other modules. Section 17.7 below discusses where the definitions of those other modules come from.

The meaning of a module in a context C consists of six sets:

- Dcl A set of declarations. They come from CONSTANT and VARIABLE declarations and declarations in extended modules (modules appearing in an EXTENDS statement).
- GDef A set of global definitions. They come from ordinary (non-local) definitions and global definitions in extended and instantiated modules.
- LDef A set of local definitions. They come from LOCAL definitions and LOCAL instantiations of modules. (Local definitions are not obtained by other modules that extend or instantiate the module.)
- MDef A set of module definitions. They come from submodules of the module and of extended modules.
- Ass A set of assumptions. They come from assume statements and from extended modules.
- Thm A set of theorems. They come from THEOREM statements, from theorems in extended modules, and from the assumptions and theorems of instantiated modules, as explained in Section 17.5.5 below.

The  $\lambda$  expressions of definitions in GDef and LDef, as well as the expressions in Ass and Thm, are  $(\mathcal{C} \cup Dcl)$ -basic  $\lambda$  expressions. In other words, the only operator symbols they contain (other than  $\lambda$  parameter identifiers) are ones declared in  $\mathcal{C}$  or in Dcl.

The meaning of a module in a context  $\mathcal{C}$  is defined by an algorithm for computing these six sets. The algorithm processes each statement in the module in turn, from beginning to end. The meaning of the module is the value of those sets when the end of the module is reached.

Initially, all six sets are empty. The rules for handling each possible type of statement are given below. In these rules, the *current context*  $\mathcal{CC}$  is defined to be the union of  $\mathcal{C}$ , Dcl, GDef, LDef, and MDef.

When the algorithm adds elements to the context  $\mathcal{CC}$ , it uses  $\alpha$  conversion to ensure that no defined or declared operator name appears as a  $\lambda$  parameter's identifier in any  $\lambda$  expression in  $\mathcal{CC}$ . For example, if the definition  $foo \triangleq \lambda x : x+1$  is in LDef, then adding a declaration of x to Dcl requires  $\alpha$  conversion of this definition to rename the  $\lambda$  parameter identifier x. This  $\alpha$  conversion is not explicitly mentioned.

#### 17.5.1 Extends

An extends statement has the form

EXTENDS 
$$M_1, \ldots, M_n$$

where each  $M_i$  is a module name. This statement must be the first one in the module. The statement sets the values of Dcl, GDef, MDef, Ass, and Thm equal to the union of the corresponding values for the module meanings assigned by  $\mathcal{C}$  to the module names  $M_i$ .

This statement is legal iff the module names  $M_i$  are all defined in  $\mathcal{C}$ , and the resulting current context  $\mathcal{CC}$  does not assign more than one meaning to any symbol. More precisely, if the same symbol is defined or declared by two or more of the  $M_i$ , then those duplicate definitions or declarations must all have been obtained through a (possibly empty) chains of EXTENDS statements from the same definition or declaration. For example, suppose  $M_1$  extends the Naturals module, and  $M_2$  extends  $M_1$ . Then the three modules Naturals,  $M_1$ , and  $M_2$  all define the operator +. The statement

can still be legal, because each of the three definitions is obtained by a chain of EXTENDS statements (of length 0, 1, and 2, respectively) from the definition of + in the *Naturals* module.

When decomposing a large specification into modules, we often want a module M to extend modules  $M_1, \ldots, M_n$ , where the  $M_i$  have declared constants

and/or variables in common. In this case, we put the common declarations in a module P that is extended by all the  $M_i$ .

#### 17.5.2 Declarations

A declaration statement has one of the forms

CONSTANT 
$$c_1, \ldots, c_n$$
 VARIABLE  $v_1, \ldots, v_n$ 

where each  $v_i$  is an identifier and each  $c_i$  is either an identifier or has the form Op(-, ..., -), for some identifier Op. This statement adds to the set Dcl the obvious declarations. It is legal iff none of the declared identifiers is defined or declared in CC.

## 17.5.3 Operator Definitions

A global operator definition<sup>6</sup> has one of the two forms

$$Op \stackrel{\triangle}{=} exp \qquad Op(p_1,\ldots,p_n) \stackrel{\triangle}{=} exp$$

where Op is an identifier, exp is an expression, and each  $p_i$  is either an identifier or has the form  $P(\_, ..., \_)$ , where P is an identifier. We consider the first form an instance of the second with n = 0.

This statement is legal iff Op is not declared or defined in  $\mathcal{CC}$  and the  $\lambda$  expression  $\lambda p_1, \ldots, p_n : exp$  is legal in context  $\mathcal{CC}$ . In particular, no  $\lambda$  parameter in this  $\lambda$  expression can be defined or declared in  $\mathcal{CC}$ . The statement adds to GDef the definition that assigns to Op the  $\lambda$  expression  $\mathcal{CC}[\![\lambda p_1, \ldots, p_n : exp[\![]]\!]$ .

A local operator definition has one of the two forms

LOCAL 
$$Op \stackrel{\triangle}{=} exp$$
 LOCAL  $Op(p_1, \dots, p_n) \stackrel{\triangle}{=} exp$ 

It is the same as a global definition, except that it adds the definition to LDef instead of GDef.

#### 17.5.4 Function Definitions

A global function definition has the form

$$Op[fcnargs] \stackrel{\triangle}{=} exp$$

<sup>&</sup>lt;sup>6</sup>An operator definition statement should not be confused with a definition clause in a LET expression. The meaning of a LET expression is described in Section 17.4.

where fcnargs is a comma-separated list of elements, each having the form  $Id_1, \ldots, Id_n \in S$  or  $\langle Id_1, \ldots, Id_n \rangle \in S$ . It is equivalent to the global operator definition

$$Op \stackrel{\triangle}{=} CHOOSE Op : Op = [fcnargs \mapsto exp]$$

A local function definition, which has the form

LOCAL 
$$Op[fcnargs] \triangleq exp$$

is equivalent to the analogous local operator definition.

#### 17.5.5 Instantiation

We consider first a global instantiation of the form

(17.3) 
$$I(p_1, \ldots, p_m) \stackrel{\triangle}{=} \text{INSTANCE } N \text{ WITH } q_1 \leftarrow e_1, \ldots, q_n \leftarrow e_n$$

For this to be legal, N must be a module name defined in  $\mathcal{CC}$ . Let NDcl, NDef, NAss, and NThm be the sets Dcl, GDef, Ass, and Thm in the meaning assigned to N by  $\mathcal{CC}$ . The  $q_i$  must be distinct identifiers declared by NDcl. We add a WITH clause of the form  $Op \leftarrow Op$  for any identifier Op that is declared in NDcl but is not one of the  $q_i$ , so the  $q_i$  constitute all the identifiers declared in NDcl.

Neither I nor any of the identifiers of the definition parameters  $p_i$  may be defined or declared in  $\mathcal{CC}$ . Let  $\mathcal{D}$  be the context obtained by adding to  $\mathcal{CC}$  the obvious constant-level declaration for each  $p_i$ . Then  $e_i$  must be syntactically well-formed in the context  $\mathcal{D}$ , and  $\mathcal{D}[\![e_i]\!]$  must have the same arity as  $q_i$ , for each  $i \in 1 \dots n$ .

The instantiation must also satisfy the following level-correctness condition. Define module N to be a *constant* module iff every declaration in NDcl has constant level, and every operator appearing in every definition in NDef has constant level. If N is not a constant module, then for each i in  $1 \dots n$ :

- If  $q_i$  is declared in NDcl to be a constant operator, then  $\mathcal{D}[\![e_i]\!]$  has constant level.
- If  $q_i$  is declared in NDcl to be a variable (a 0th-order operator of level 1), then  $\mathcal{D}[\![e_i]\!]$  has level 0 or 1.

The reason for this condition is explained in Section 17.8 below.

For each definition  $Op \stackrel{\Delta}{=} \lambda r_1, \dots, r_p : e$  in NDef, the definition

$$(17.4) I! Op \stackrel{\triangle}{=} \lambda p_1, \ldots, p_m, r_1, \ldots, r_p : \overline{e}$$

is added to GDef, where  $\overline{e}$  is the expression obtained from e by substituting  $e_i$  for  $q_i$ , for all  $i \in 1 ... n$ . Before doing this substitution,  $\alpha$  conversion must be

applied to ensure that  $\mathcal{CC}$  is a correct context after the definition of  $I!\,Op$  is added to GDef. The precise definition of  $\overline{e}$  is a bit subtle; it is given in Section 17.8 below. We require that the  $\lambda$  expression in (17.4) be level-correct. (If N is a nonconstant module, then level-correctness of this  $\lambda$  expression is implied by the level condition on parameter instantiation described in the preceding paragraph.) Legality of the definition of Op in module N and of the WITH substitutions implies that the  $\lambda$  expression is arity-correct in the current context. Remember that  $I!\,Op(c_1,\ldots,c_m,d_1,\ldots,d_n)$  is actually written in TLA<sup>+</sup> as  $I(c_1,\ldots,c_m)!\,Op(d_1,\ldots,d_n)$ .

Also added to GDef is the special definition  $I \stackrel{\triangle}{=} ?$ . This prevents I from later being defined or declared as an operator name.

If NAss equals the set  $\{A_1, \ldots, A_k\}$  of assumptions, then for each theorem T in NThm, we add to Thm the theorem

$$\overline{A_1} \wedge \ldots \wedge \overline{A_k} \Rightarrow \overline{T}$$

(As above,  $\overline{T}$  and the  $\overline{A_j}$  are obtained from T and the  $A_j$  by substituting  $e_i$  for  $q_i$ , for each i in  $1 \dots k$ .)

A global instance statement can also have the two forms

$$I \triangleq \text{INSTANCE } N \text{ WITH } q_1 \leftarrow e_1, \ldots, q_n \leftarrow e_n$$
  
INSTANCE  $N \text{ WITH } q_1 \leftarrow e_1, \ldots, q_n \leftarrow e_n$ 

The first is just the m=0 case of (17.3); the second is similar to the first, except the definitions added to GDef do not have I! prepended to the operator names. The second form also has the legality condition that none of the defined symbols in N may be defined or declared in the current context, except in the following case. An operator definition may be included multiple times through chains of INSTANCE and EXTENDS statements if it is defined in a module having no declarations. For example, suppose the current context contains a definition of + obtained through extending the Naturals module. Then an INSTANCE N statement is legal even though N also extends Naturals and therefore defines +. Because the Naturals module declares no parameters, instantiation cannot change the definition of +.

In all forms of the INSTANCE statement, omitting the WITH clause is equivalent to the case n=0 of these statements. (Remember that all the declared identifiers of module N are either explicitly or implicitly instantiated.)

A local INSTANCE statement consists of the keyword LOCAL followed by an INSTANCE statement of the form described above. It is handled in a similar fashion to a global INSTANCE statement, except that all definitions are added to *LDef* instead of *GDef*.

<sup>&</sup>lt;sup>7</sup>An operator J!Op is defined in the module that contains the  $J \triangleq \text{INSTANCE} \dots$  statement.

### 17.5.6 Theorems and Assumptions

A theorem has one of the forms

THEOREM 
$$exp$$
 THEOREM  $Op \stackrel{\triangle}{=} exp$ 

where exp is an expression, which must be legal in the current context  $\mathcal{CC}$ . The first form adds the theorem  $\mathcal{CC}\llbracket exp \rrbracket$  to the set Thm. The second form is equivalent to the two statements

$$Op \stackrel{\triangle}{=} exp$$
THEOREM  $Op$ 

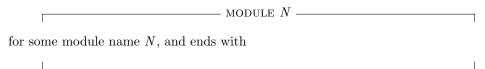
An assumption has one of the forms

Assume 
$$exp$$
 Assume  $Op \stackrel{\triangle}{=} exp$ 

The expression exp must have constant level. An assumption is similar to a theorem except that  $\mathcal{CC}\llbracket exp \rrbracket$  is added to the set Ass.

#### 17.5.7 Submodules

A module can contain a submodule, which is a complete module that begins with



This is legal iff the module name N is not defined in  $\mathcal{CC}$  and the module is legal in the context  $\mathcal{CC}$ . In this case, the module definition that assigns to N the meaning of the submodule in context  $\mathcal{CC}$  is added to MDef.

A submodule can be used in an INSTANCE statement that appears either later in the current module or in a module that extends the current module. Submodules of a module M are not added to the set MDef of a module that instantiates M.

# 17.6 Correctness of a Module

Section 17.5 above defines the meaning of a module to consist of the six sets Dcl, GDef, LDef, MDef, Ass, and Thm. Mathematically, we can view the meaning of a module to be the assertion that all the theorems in Thm are consequences

of the assumptions in Ass. More precisely, let A be the conjunction of all the assumptions in Ass. The module asserts that, for every theorem T in Thm, the formula  $A \Rightarrow T$  is valid.<sup>8</sup>

An assumption or theorem of the module is a  $(C \cup Dcl)$ -basic expression. For an outermost module (not a submodule), C declares only the built-in operators of  $TLA^+$ , and Dcl declares the declared constants and variables of the module. Therefore, each formula  $A \Rightarrow T$  asserted by the module is a basic expression. We say that the module is semantically correct if each of these expressions  $A \Rightarrow T$  is a valid formula in the context Dcl. Chapter 16 defines what it means for a basic expression to be a valid formula.

By defining the meaning of a theorem, we have defined the meaning of a TLA<sup>+</sup> specification. Any mathematically meaningful question we can ask about a specification can be framed as the question of whether a certain formula is a valid theorem.

# 17.7 Finding Modules

For a module M to have a meaning in a context  $\mathcal{C}$ , every module N extended or instantiated by M must have its meaning defined in  $\mathcal{C}$ —unless N is a submodule of M or of a module extended by M. In principle, module M is interpreted in a context containing declarations and definitions of the built-in  $\mathrm{TLA}^+$  operator names and module definitions of all modules needed to interpret M. In practice, a tool (or a person) begins interpreting M in a context  $\mathcal{C}_0$  initially containing only declarations and definitions of the built-in  $\mathrm{TLA}^+$  operator names. When the tool encounters an extended of interpretic extrement that mentions a module named N not defined in the current context  $\mathcal{CC}$  of M, the tool finds the module named N, interprets it in the context  $\mathcal{C}_0$ , and then adds the module definition for N to  $\mathcal{C}_0$  and to  $\mathcal{CC}$ .

The definition of the  $TLA^+$  language does not specify how a tool finds a module named N. A tool will most likely look for the module in a file named N.tla.

The meaning of a module depends on the meanings of the modules that it extends or instantiates. The meaning of each of those modules in turn may depend on the meanings of other modules, and so on. Thus, the meaning of a module depends on the meanings of some set of modules. A module M is syntactically incorrect if this set of modules includes M itself.

<sup>&</sup>lt;sup>8</sup>In a temporal logic like TLA, the formula  $F \Rightarrow G$  is not in general equivalent to the assertion that G is a consequence of assumption F. However, the two are equivalent if F is a constant formula, and TLA<sup>+</sup> allows only constant assumptions.

## 17.8 The Semantics of Instantiation

Section 17.5.5 above defines the meaning of an INSTANCE statement in terms of substitution. I now define precisely how that substitution is performed and explain the level-correctness rule for instantiating nonconstant modules.

Suppose that module M contains the statement

$$I \stackrel{\Delta}{=} \text{INSTANCE } N \text{ WITH } q_1 \leftarrow e_1, \dots, q_n \leftarrow e_n$$

where the  $q_i$  are all the declared identifiers of module N, and that N contains the definition

$$F \stackrel{\triangle}{=} e$$

where no  $\lambda$  parameter identifier in e is defined or declared in the current context of M. The INSTANCE statement then adds to the current context of M the definition

(17.5) 
$$I!F \stackrel{\triangle}{=} \overline{e}$$

where  $\overline{e}$  is obtained from e by substituting  $e_i$  for  $q_i$ , for all i in  $1 \dots n$ .

A fundamental principle of mathematics is that substitution preserves validity; substituting in a valid formula yields a valid formula. So, we want to define  $\overline{e}$  so that, if F is a valid formula in N, then I!F is a valid formula in M.

A simple example shows that the level rule for instantiating nonconstant modules is necessary to preserve the validity of F. Suppose F is defined to equal  $\Box[c'=c]_c$ , where c is declared in N to be a constant. Then F is a temporal formula asserting that no step changes c. It is valid because a constant has the same value in every state of a behavior. If we allowed an instantiation that substitutes a variable x for the constant c, then I!F would be the formula  $\Box[x'=x]_x$ . This is not a valid formula because it is false for any behavior in which the value of x changes. Since x is a variable, such a behavior obviously exists. Preserving validity requires that we not allow substitution of a nonconstant for a declared constant when instantiating a nonconstant module. (Since  $\Box$  and ' are nonconstant operators, this definition of F can appear only in a nonconstant module.)

In ordinary mathematics, there is one tricky problem in making substitution preserve validity. Consider the formula

$$(17.6)$$
  $(n \in Nat) \Rightarrow (\exists m \in Nat : m > n)$ 

This formula is valid because it is true for any value of n. Now, suppose we substitute m+1 for n. A naive substitution that simply replaces n by m+1 would yield the formula

(17.7) 
$$(m+1 \in Nat) \Rightarrow (\exists m \in Nat : m \ge m+1)$$

Since the formula  $\exists m \in Nat : m \geq m+1$  is equivalent to FALSE, (17.7) is obviously not valid. Mathematicians call this problem *variable capture*; m is "captured" by the quantifier  $\exists m$ . Mathematicians avoid it by the rule that, when substituting for an identifier in a formula, one does not substitute for bound occurrences of the identifier. This rule requires that m be removed from (17.6) by  $\alpha$  conversion before m+1 is substituted for n.

Section 17.5.5 defines the meaning of the instance statement in a way that avoids variable capture. Indeed, formula (17.7) is illegal in TLA<sup>+</sup> because the subexpression  $m+1 \in Nat$  is allowed only in a context in which m is defined or declared, in which case m cannot be used as a bound identifier, so the subexpression  $\exists m \dots$  is illegal. The  $\alpha$  conversion necessary to produce a syntactically well-formed expression makes this kind of variable capture impossible.

The problem of variable capture occurs in a more subtle form in certain nonconstant operators of  $TLA^+$ , where it is not prevented by the syntactic rules. Most notable of these operators is ENABLED. Suppose x and y are declared variables of module N, and F is defined by

$$F \stackrel{\triangle}{=} \text{ENABLED} (x' = 0 \land y' = 1)$$

Then F is equivalent to TRUE, so it is valid in module N. (For any state s, there exists a state t in which x=0 and y=1.) Now suppose z is a declared variable of module M, and let the instantiation be

$$I \stackrel{\triangle}{=} \text{INSTANCE } N \text{ WITH } x \leftarrow z, y \leftarrow z$$

With naive substitution, I!F would equal

ENABLED 
$$(z'=0 \land z'=1)$$

which is equivalent to FALSE. (For any state s, there is no state t in which z=0 and z=1 are both true.) Hence, I!F would not be a theorem, so instantiation would not preserve validity.

Naive substitution in a formula of the form ENABLED A does not preserve validity because the primed variables in A are really bound identifiers. The formula ENABLED A asserts that there exist values of the primed variables such that A is true. Substituting z' for x' and y' in the ENABLED formula is really substitution for a bound identifier. It isn't ruled out by the syntactic rules of  $TLA^+$  because the quantification is implicit.

To preserve validity, we must define  $\overline{e}$  in (17.5) so it avoids capture of identifiers implicitly bound in Enabled expressions. Before performing the substitution, we first replace the primed occurrences of variables in Enabled expressions with new variable symbols. That is, for each subexpression of e of the form enabled A and each declared variable A of module A, we replace every primed occurrence of A in A with a new symbol, which we write A that does not appear in A. This new symbol is considered to be bound by the enabled operator. For example, the module

VARIABLE 
$$u$$
 
$$G(v,A) \triangleq \text{Enabled} (A \lor (\{u,v\}' = \{u,v\}))$$
 
$$H \triangleq (u'=u) \land G(u,u' \neq u)$$

has as its global definitions the set

The statement

$$I \;\; \stackrel{\Delta}{=} \;\; \text{Instance} \; N \; \text{with} \; u \leftarrow x$$

adds the following definitions to the current module:

$$I!G \triangleq \lambda v, A : \text{Enabled} (A \lor (\{\$u, v\}' = \{x, v\}))$$
  
 $I!H \triangleq (x' = x) \land \text{Enabled} ((\$u' \neq x) \lor (\{\$u, \$u\}' = \{x, x\}))$ 

Observe that I!H does not equal  $(x'=x) \wedge I!G(x,x'\neq x)$ , even though H equals  $(u'=u) \wedge G(u,u'\neq u)$  in module N and the instantiation substitutes x for u.

As another example, consider the module

VARIABLES 
$$u, v$$

$$A \quad \triangleq \quad (u'=u) \land (v' \neq v)$$

$$B(d) \quad \triangleq \quad \text{Enabled } d$$

$$C \quad \triangleq \quad B(A)$$

The instantiation

$$I \;\; \stackrel{\Delta}{=} \;\; \text{INSTANCE} \; N \; \text{WITH} \; u \leftarrow x, \, v \leftarrow x$$

adds the following definitions to the current module:

$$\begin{split} I!A & \triangleq & (x'=x) \land (x' \neq x) \\ I!B & \triangleq & \lambda d : \text{enabled } d \\ I!C & \triangleq & \text{enabled} \left( (\$u'=x) \land (\$v' \neq x) \right) \end{split}$$

Observe that I!C is not equivalent to I!B(I!A). In fact,  $I!C \equiv \text{TRUE}$  and  $I!B(I!A) \equiv \text{FALSE}$ .

We say that instantiation distributes over an operator Op if

$$\overline{Op(e_1,\ldots,e_n)} = Op(\overline{e_1},\ldots,\overline{e_n})$$

for any expressions  $e_i$ , where the overlining operator ( $^-$ ) denotes some arbitrary instantiation. Instantiation distributes over all constant operators—for example, +,  $\subseteq$ , and  $\exists$ . Instantiation also distributes over most of the nonconstant operators of TLA $^+$ , like priming (') and  $\Box$ .

If an operator Op implicitly binds some identifiers in its arguments, then instantiation would not preserve validity if it distributed over Op. Our rules for instantiating in an ENABLED expression imply that instantiation does not distribute over ENABLED. It also does not distribute over any operator defined in terms of ENABLED—in particular, the built-in operators WF and SF.

There are two other TLA<sup>+</sup> operators that implicitly bind identifiers: the action composition operator "·", defined in Section 16.2.3, and the temporal operator  $^{\pm}\triangleright$ , introduced in Section 10.7. The rule for instantiating an expression  $A\cdot B$  is similar to that for ENABLED A—namely, bound occurrences of variables are replaced by a new symbol. In the expression  $A\cdot B$ , primed occurrences of variables in A and unprimed occurrences in B are bound. We handle a formula of the form  $F\stackrel{\pm}{\to} G$  by replacing it with an equivalent formula in which the quantification is made explicit. <sup>10</sup> Most readers won't care, but here's how that equivalent formula is constructed. Let  $\mathbf{x}$  be the tuple  $\langle x_1, \ldots, x_n \rangle$  of all declared variables; let  $b, \widehat{x_1}, \ldots, \widehat{x_n}$  be symbols distinct from the  $x_i$  and from any bound identifiers in F or G; and let  $\widehat{e}$  be the expression obtained from an expression e by substituting the variables  $\widehat{x_i}$  for the corresponding variables  $x_i$ . Then  $F\stackrel{\pm}{\to} G$  is equivalent to

(17.8) 
$$\forall b : (\land (b \in \text{BOOLEAN}) \land \Box[b' = \text{FALSE}]_b \land \exists \widehat{x_1}, \dots, \widehat{x_n} : \widehat{F} \land \Box(b \Rightarrow (\mathbf{x} = \widehat{\mathbf{x}})))$$
  
 $\Rightarrow \exists \widehat{x_1}, \dots, \widehat{x_n} : \widehat{G} \land (\mathbf{x} = \widehat{\mathbf{x}}) \land \Box[b \Rightarrow (\mathbf{x}' = \widehat{\mathbf{x}}')]_{\langle b, \mathbf{x}, \widehat{\mathbf{x}} \rangle}$ 

Here's a complete statement of the rules for computing  $\overline{e}$ , for an arbitrary expression e.

- 1. Remove all  $\stackrel{+}{\Rightarrow}$  operators by replacing each subformula of the form  $F \stackrel{+}{\Rightarrow} G$  with the equivalent formula (17.8).
- 2. Recursively perform the following replacements, starting from the innermost subexpressions of e, for each declared variable x of N:
  - For each subexpression of the form ENABLED A, replace each primed occurrence of x in A by a new symbol \$x\$ that is different from any identifier and from any other symbol that occurs in A.

<sup>&</sup>lt;sup>9</sup>Recall the explanation on pages 320–321 of how we consider  $\exists$  to be a second-order operator. Instantiation distributes over  $\exists$  because TLA<sup>+</sup> does not permit variable capture when substituting in  $\lambda$  expressions.

<sup>&</sup>lt;sup>10</sup>Replacing ENABLED and "·" expressions by equivalent formulas with explicit quantifiers before substituting would result in some surprising instantiations. For example, if N contains the definition  $E(A) \stackrel{\Delta}{=} \text{ENABLED } A$ , then  $I \stackrel{\Delta}{=} \text{INSTANCE } N$  would effectively obtain the definition  $I!E(A) \stackrel{\Delta}{=} A$ .

• For each subexpression of the form  $B \cdot C$ , replace each primed occurrence of x in B and each unprimed occurrence of x in C by a new symbol x that is different from any identifier and from any other symbol that occurs in B or C.

For example, applying these rules to the inner ENABLED expression and to the " $\cdot$ " expression converts

ENABLED ((ENABLED 
$$(x'=x))' \wedge ((y'=x) \cdot (x'=y))$$
)

to

ENABLED 
$$((\text{ENABLED } (\$x' = x))' \land ((\$y' = x) \cdot (x' = \$y)))$$

and applying them again to the outer ENABLED expression yields

ENABLED ((ENABLED 
$$(\$x' = \$xx))' \land ((\$y' = x) \cdot (\$xx' = \$y)))$$

where \$xx is some new symbol different from x, \$x, and \$y.

3. Replace each occurrence of  $q_i$  with  $e_i$ , for all i in  $1 \dots n$ .

# Chapter 18

# The Standard Modules

Several standard modules are provided for use in  $TLA^+$  specifications. Some of the definitions they contain are subtle—for example, the definitions of the set of real numbers and its operators. Others, such as the definition of  $1 \dots n$ , are obvious. There are two reasons to use standard modules. First, specifications are easier to read when they use basic operators that we're already familiar with. Second, tools can have built-in knowledge of standard operators. For example, the TLC model checker (Chapter 14) has efficient implementations of some standard modules; and a theorem-prover might implement special decision procedures for some standard operators. The standard modules of  $TLA^+$  are described here, except for the RealTime module, which appears in Chapter 9.

# 18.1 Module Sequences

The Sequences module was introduced in Section 4.1 on page 35. Most of the operators it defines have already been explained. The exceptions are

- SubSeq(s, m, n) The subsequence  $\langle s[m], s[m+1], \ldots, s[n] \rangle$  consisting of the  $m^{\text{th}}$  through  $n^{\text{th}}$  elements of s. It is undefined if m < 1 or n > Len(s), except that it equals the empty sequence if m > n.
- SelectSeq(s, Test) The subsequence of s consisting of the elements s[i] such that Test(s[i]) equals TRUE. For example,

$$PosSubSeq(s) \stackrel{\triangle}{=} LET IsPos(n) \stackrel{\triangle}{=} n > 0$$
  
 $IN SelectSeq(s, IsPos)$ 

defines  $PosSubSeq(\langle 0, 3, -2, 5 \rangle)$  to equal  $\langle 3, 5 \rangle$ .

The Sequences module uses operators on natural numbers, so we might expect it to extend the Naturals module. However, this would mean that any module that extends Sequences would then also extend Naturals. Just in case someone wants to use sequences without extending the Naturals module, the Sequences module contains the statement

LOCAL INSTANCE Naturals

This statement introduces the definitions from the *Naturals* module, just as an ordinary INSTANCE statement would, but it does not export those definitions to another module that extends or instantiates the *Sequences* module. The LOCAL modifier can also precede an ordinary definition; it has the effect of making that definition usable within the current module, but not in a module that extends or instantiates it. (The LOCAL modifier cannot be used with parameter declarations.)

Everything else that appears in the *Sequences* module should be familiar. The module is in Figure 18.1 on the next page.

### **18.2** Module FiniteSets

As described in Section 6.1 on page 66, the *FiniteSets* module defines the two operators *IsFiniteSet* and *Cardinality*. The definition of *Cardinality* is discussed on page 70. The module itself is in Figure 18.2 on the next page.

# **18.3** Module *Bags*

A bag, also called a multiset, is a set that can contain multiple copies of the same element. A bag can have infinitely many elements, but only finitely many copies of any single element. Bags are sometimes useful for representing data structures. For example, the state of a network in which messages can be delivered in any order could be represented as a bag of messages in transit. Multiple copies of an element in the bag represent multiple copies of the same message in transit.

The Bags module defines a bag to be a function whose range is a subset of the positive integers. An element e belongs to bag B iff e is in the domain of B, in which case bag B contains B[e] copies of e. The module defines the following operators. In our customary style, we leave unspecified the value obtained by applying an operator on bags to something other than a bag.

IsABaq(B) True iff B is a bag.

BagToSet(B) The set of elements of which bag B contains at least one copy.

18.3. MODULE BAGS

```
- MODULE Sequences
Defines operators on finite sequences, where a sequence of length n is represented as a function whose domain is
the set 1 \dots n (the set \{1, 2, \dots, n\}). This is also how TLA<sup>+</sup> defines an n-tuple, so tuples are sequences.
LOCAL INSTANCE Naturals Imports the definitions from Naturals, but doesn't export them.
Seq(S) \stackrel{\triangle}{=} UNION \{ [1 ... n \rightarrow S] : n \in Nat \}
                                                                      The set of all finite sequences of elements in S.
Len(s) \stackrel{\Delta}{=} CHOOSE \ n \in Nat : DOMAIN \ s = 1 \dots n
                                                                     The length of sequence s.
s \circ t \stackrel{\Delta}{=} The sequence obtained by concatenating sequences s and t.
   [i \in 1 .. (Len(s) + Len(t)) \mapsto \text{if } i \leq Len(s) \text{ Then } s[i]
                                                               ELSE t[i - Len(s)]
Append(s, e) \stackrel{\triangle}{=} s \circ \langle e \rangle The sequence obtained by appending element e to the end of sequence s.
Head(s) \stackrel{\triangle}{=} s[1]
                                                               The usual head (first)
Tail(s) \stackrel{\triangle}{=} [i \in 1 .. (Len(s) - 1) \mapsto s[i + 1]]
                                                              and tail (rest) operators.
SubSeq(s,m,n) \ \stackrel{\triangle}{=} \ [i \in 1 \ .. \ (1+n-m) \mapsto s[i+m-1]] \quad \text{The sequence } \langle s[m], s[m+1], ..., s[n] \rangle.
SelectSeq(s, Test(\_)) \triangleq The subsequence of s consisting of all elements s[i] such that <math>Test(s[i]) is true.
   LET F[i \in 0 ... Len(s)] \stackrel{\Delta}{=} F[i] equals SelectSeq(SubSeq(s, 1, i), Test).
            IF i = 0 THEN \langle \rangle
                         ELSE IF Test(s[i]) THEN Append(F[i-1], s[i])
                                                     ELSE F[i-1]
         F[Len(s)]
```

Figure 18.1: The standard Sequences module.

```
LOCAL INSTANCE Naturals Imports the definitions from Naturals and Sequences, but doesn't export them. 

IsFiniteSet(S) \triangleq A set is finite iff there is a finite sequence containing all its elements. \exists seq \in Seq(S): \forall s \in S: \exists n \in 1... Len(seq): seq[n] = s

Cardinality(S) \triangleq Cardinality is defined only for finite sets.

LET CS[T \in SUBSETS] \triangleq IF T = \{\} THEN 0

ELSE 1 + CS[T \setminus \{CHOOSE \ x: x \in T\}]

IN CS[S]
```

Figure 18.2: The standard *FiniteSets* module.

SetToBag(S)	The bag that contains one copy of every element in the set $S$ .
BagIn(e,B)	True iff bag $B$ contains at least one copy of $e$ . $BagIn$ is the $\in$ operator for bags.
EmptyBag	The bag containing no elements.
CopiesIn(e,B)	The number of copies of $e$ in bag $B$ ; it is equal to 0 iff $BagIn(e,B)$ is false.
$B1 \oplus B2$	The union of bags $B1$ and $B2$ . The operator $\oplus$ satisfies $CopiesIn(e,B1\oplus B2)=$ $CopiesIn(e,B1)+CopiesIn(e,B2)$ for any $e$ and any bags $B1$ and $B2$ .
$B1\ominus B2$	The bag $B1$ with the elements of $B2$ removed—that is, with one copy of an element removed from $B1$ for each copy of the same element in $B2$ . If $B2$ has at least as many copies of $e$ as $B1$ , then $B1 \ominus B2$ has no copies of $e$ .
BagUnion(S)	The bag union of all elements of the set $S$ of bags. For example, $BagUnion(\{B1,B2,B3\})$ equals $B1 \oplus B2 \oplus B3$ . $BagUnion$ is the analog of UNION for bags.
$B1 \sqsubseteq B2$	True iff, for all $e$ , bag $B2$ has at least as many copies of $e$ as bag $B1$ does. Thus, $\sqsubseteq$ is the analog for bags of $\subseteq$ .

SubBag(B) The set of all subbags of bag B. SubBag is the analog of SUBSET for bags.

BagOfAll(F, B) The bag analog of the construct  $\{F(x): x \in B\}$ . It is the bag that contains, for each element e of bag B, one copy of F(e) for every copy of e in B. This defines a bag iff, for any value v, the set of e in B such that F(e) = v is finite.

BagCardinality(B) If B is a finite bag (one such that BagToSet(B) is a finite set), then this is its cardinality—the total number of copies of elements in B. Its value is unspecified if B is not a finite bag.

The module appears in Figure 18.3 on the next page. Note the local definition of Sum, which makes Sum defined within the Bags module but not in any module that extends or instantiates it.

18.3. MODULE BAGS

```
— Module Bags –
LOCAL INSTANCE Naturals Import definitions from Naturals, but don't export them.
IsABaq(B) \stackrel{\Delta}{=} B \in [DOMAIN B \rightarrow \{n \in Nat : n > 0\}] True iff B is a bag.
BagToSet(B) \stackrel{\Delta}{=} DOMAIN B The set of elements at least one copy of which is in B.
SetToBag(S) \stackrel{\triangle}{=} [e \in S \mapsto 1] The bag that contains one copy of every element of the set S.
BagIn(e, B) \stackrel{\triangle}{=} e \in BagToSet(B) The \in operator for bags.
EmptyBag \stackrel{\Delta}{=} SetToBag(\{\})
CopiesIn(e, B) \stackrel{\Delta}{=} \text{ IF } BagIn(e, B) \text{ THEN } B[e] \text{ ELSE } 0 The number of copies of e in B.
B1 \oplus B2 \stackrel{\Delta}{=} The union of bags B1 and B2.
   [e \in (DOMAIN B1) \cup (DOMAIN B2) \mapsto CopiesIn(e, B1) + CopiesIn(e, B2)]
B1 \ominus B2 \stackrel{\triangle}{=} The bag B1 with the elements of B2 removed.
   LET B \stackrel{\triangle}{=} [e \in \text{DOMAIN } B1 \mapsto CopiesIn(e, B1) - CopiesIn(e, B2)]
   IN [e \in \{d \in \text{Domain } B : B[d] > 0\} \mapsto B[e]]
LOCAL Sum(f) \stackrel{\Delta}{=} The sum of f[x] for all x in DOMAIN f.
   Let DSum[S \in \text{subset domain } f] \stackrel{\Delta}{=} \text{ let } elt \stackrel{\Delta}{=} \text{ choose } e \in S : \text{true}
                                                        IN IF S = \{\} THEN 0
                                                                               ELSE f[elt] + DSum[S \setminus \{elt\}]
         DSum[DOMAIN f]
   IN
BaqUnion(S) \stackrel{\Delta}{=} The bag union of all elements of the set S of bags.
   [e \in \text{UNION } \{BagToSet(B) : B \in S\} \mapsto Sum([B \in S \mapsto CopiesIn(e, B)])]
B1 \sqsubseteq B2 \stackrel{\triangle}{=} \land (\text{domain } B1) \subseteq (\text{domain } B2)
                                                                      The subset operator for bags.
                   \land \ \forall \ e \in \text{domain} \ B1: \ B1[e] \leq B2[e]
SubBag(B) \stackrel{\triangle}{=} The set of all subbags of bag B.
   LET AllBagsOfSubset \stackrel{\Delta}{=} The set of bags SB such that BagToSet(SB) \subseteq BagToSet(B).
             Union \{[SB \rightarrow \{n \in Nat : n > 0\}] : SB \in SUBSET BagToSet(B)\}
        \{SB \in AllBagsOfSubset : \forall e \in \text{domain } SB : SB[e] \leq B[e]\}
BagOfAll(F(\_), B) \stackrel{\Delta}{=} The bag analog of the set \{F(x) : x \in B\} for a set B.
   [e \in \{F(d) : d \in BagToSet(B)\} \mapsto
      Sum([d \in BaqToSet(B) \mapsto if F(d) = e \text{ THEN } B[d] \text{ ELSE } 0])]
BagCardinality(B) \stackrel{\triangle}{=} Sum(B) The total number of copies of elements in bag B.
```

**Figure 18.3:** The standard *Bags* module.

## 18.4 The Numbers Modules

The usual sets of numbers and operators on them are defined in the three modules Naturals, Integers, and Reals. These modules are tricky because their definitions must be consistent. A module M might extend both the Naturals module and another module that extends the Reals module. The module M thereby obtains two definitions of an operator such as +, one from Naturals and one from Reals. These two definitions of + must be the same. To make them the same, we have them both come from the definition of + in a module ProtoReals, which is locally instantiated by both Naturals and Reals.

The *Naturals* module defines the following operators:

Except for  $\div$ , these operators are all either standard or explained in Chapter 2. Integer division ( $\div$ ) and modulus (%) are defined so that the following two conditions hold, for any integer a and positive integer b:

$$a \% b \in 0 ... (b-1)$$
  $a = b * (a \div b) + (a \% b)$ 

The *Integers* module extends the *Naturals* module and also defines the set *Int* of integers and unary minus (-). The *Reals* module extends *Integers* and introduces the set *Real* of real numbers and ordinary division (/). In mathematics, (unlike programming languages), integers are real numbers. Hence, *Nat* is a subset of *Int*, which is a subset of *Real*.

The *Reals* module also defines the special value *Infinity*. *Infinity*, which represents a mathematical  $\infty$ , satisfies the following two properties:

$$\forall r \in Real : -Infinity < r < Infinity \qquad -(-Infinity) = Infinity$$

The precise details of the number modules are of no practical importance. When writing specifications, you can just assume that the operators they define have their usual meanings. If you want to prove something about a specification, you can reason about numbers however you want. Tools like model checkers and theorem provers that care about these operators will have their own ways of handling them. The modules are given here mainly for completeness. They can also serve as models if you want to define other basic mathematical structures. However, such definitions are rarely necessary for writing specifications.

The set *Nat* of natural numbers, with its zero element and successor function, is defined in the *Peano* module, which appears in Figure 18.4 on the next page. It simply defines the naturals to be a set satisfying Peano's axioms. This definition is separated into its own module for the following reason. As explained in Section 16.1.9 (page 306) and Section 16.1.10 (page 307), the meanings of tuples and strings are defined in terms of the natural numbers. The *Peano* module,

Peano's axioms are discussed in many books on the foundations of mathematics.

```
MODULE Peano
```

This module defines Nat to be an arbitrary set satisfying Peano's axioms with zero element Zero and successor function Succ. It does not use strings or tuples, which in  $TLA^+$  are defined in terms of natural numbers.

```
\begin{array}{lll} \textit{PeanoAxioms}(N,Z,Sc) & \triangleq & \text{Asserts that } N \text{ satisfies Peano's axioms with zero element } Z \text{ and} \\ & \land Z \in N & \text{successor function } Sc. \\ & \land Sc \in [N \to N] \\ & \land \forall n \in N : (\exists \ m \in N : n = Sc[m]) \equiv (n \neq Z) \\ & \land \forall S \in \text{SUBSET } N : (Z \in S) \land (\forall \ n \in S : Sc[n] \in S) \Rightarrow (S = N) \\ & \text{ASSUME } \exists \ N, Z, Sc : \textit{PeanoAxioms}(N, Z, Sc) & \text{Asserts the existence of a set satisfying Peano's axioms.} \\ & Succ \triangleq & \text{CHOOSE } Sc : \exists \ N, Z : \textit{PeanoAxioms}(N, Z, Sc) \\ & Nat \triangleq & \text{DOMAIN } Succ \\ & Zero \triangleq & \text{CHOOSE } Z : \textit{PeanoAxioms}(Nat, Z, Succ) \\ \end{array}
```

Figure 18.4: The Peano module.

which defines the natural numbers, does not use tuples or strings. Hence, there is no circularity.

As explained in Section 16.1.11 on page 308, numbers like 42 are defined in TLA<sup>+</sup> so that 0 equals *Zero* and 1 equals *Succ*[*Zero*], where *Zero* and *Succ* are defined in the *Peano* module. We could therefore replace *Zero* by 0 and *Succ*[*Zero*] by 1 in the *ProtoReals* module. But doing so would obscure how the definition of the reals depends on the definition of the natural numbers in the *Peano* module.

Most of the definitions in modules Naturals, Integers, and Reals come from module ProtoReals in Figure 18.5 on the following two pages. The definition of the real numbers in module ProtoReals uses the well-known mathematical result that the reals are uniquely defined, up to isomorphism, as an ordered field in which every subset bounded from above has a least upper bound. The details will be of interest only to mathematically sophisticated readers who are curious about the formalization of ordinary mathematics. I hope that those readers will be as impressed as I am by how easy this formalization is—once you understand the mathematics.

Given the ProtoReals module, the rest is simple. The Naturals, Integers, and Reals modules appear in Figures 18.6–18.8 on page 348. Perhaps the most striking thing about them is the ugliness of an operator like R!+, which is the version of + obtained by instantiating ProtoReals under the name R. It demonstrates that you should not define infix operators in a module that may be used with a named instantiation.

```
    MODULE ProtoReals

This module provides the basic definitions for the Naturals, Integers, and Reals module. It does this by defining
the real numbers to be a complete ordered field containing the naturals.
EXTENDS Peano
IsModelOfReals(R, Plus, Times, Leq) \triangleq
   Asserts that R satisfies the properties of the reals with a+b=Plus[a,b],\ a*b=Times[a,b],\ and\ (a\leq a\leq b\leq b)
   b) = (\langle a, b \rangle \in Leq). (We will have to quantify over the arguments, so they must be values, not operators.)
   LET IsAbelianGroup(G, Id, \_+\_) \triangleq
                                                            Asserts that G is an Abelian group with identity Id and
                                                            group operation +.
            \wedge Id \in G
            \land \forall a, b \in G : a + b \in G
             \land \forall a \in G : Id + a = a
            \land \forall a, b, c \in G : (a + b) + c = a + (b + c)
            \land \forall a \in G : \exists minusa \in G : a + minusa = Id
             \land \forall a, b \in G : a + b = b + a
          a + b \stackrel{\triangle}{=} Plus[a, b]
          a * b \triangleq Times[a, b]
          a \leq b \stackrel{\triangle}{=} \langle a, b \rangle \in Leq
         \wedge Nat \subseteq R
                                                                                  The first two conjuncts assert that Nat
                                                                                  is embedded in R.
         \land \forall n \in Nat : Succ[n] = n + Succ[Zero]
         \wedge IsAbelianGroup(R, Zero, +)
                                                                                  The next three conjuncts assert that R
                                                                                  is a field.
         \land IsAbelianGroup(R \setminus \{Zero\}, Succ[Zero], *)
         \land \forall a, b, c \in R : a * (b + c) = (a * b) + (a * c)
         \land \forall a, b \in R : \land (a \leq b) \lor (b \leq a)
                                                                                  The next two conjuncts assert that R is
                             \land (a \leq b) \land (b \leq a) \equiv (a = b)
                                                                                  an ordered field.
          \land \forall a, b, c \in R : \land (a \le b) \land (b \le c) \Rightarrow (a \le c)
                                \land (a \leq b) \Rightarrow \land (a+c) \leq (b+c)
                                                 \land (Zero \leq c) \Rightarrow (a * c) \leq (b * c)
          \land \forall S \in \text{SUBSET } R:
                                                                                  The last conjunct asserts that every
               LET SBound(a) \stackrel{\triangle}{=} \forall s \in S : s < a
                                                                                  subset S of R bounded from above has
                                                                                  a least upper bound sup.
                      (\exists a \in R : SBound(a)) \Rightarrow
                          (\exists sup \in R : \land SBound(sup))
                                           \land \forall a \in R : SBound(a) \Rightarrow (sup \leq a))
THEOREM \exists R, Plus, Times, Leq : IsModelOfReals(R, Plus, Times, Leq)
       \triangleq CHOOSE RM: IsModelOfReals(RM.R, RM.Plus, RM.Times, RM.Leq)
RM
Real \triangleq RM.R
```

Figure 18.5a: The *ProtoReals* module (beginning).

```
We define Infinity, \leq, and - so -Infinity \leq r \leq Infinity, for any r \in Real, and -(-Infinity) = Infinity.
Infinity \stackrel{\triangle}{=} CHOOSE x: x \notin Real
                                                                                   Infinity and MinusInfinity (which will equal
MinusInfinity \stackrel{\Delta}{=} CHOOSE \ x : x \notin Real \cup \{Infinity\} \quad \begin{array}{l} -Infinit \\ \text{in } Real. \end{array}
                                                                                   -Infinity) are chosen to be arbitrary values not
a + b \stackrel{\triangle}{=} RM.Plus[a, b]
a * b \stackrel{\triangle}{=} RM.Times[a, b]
a < b \stackrel{\triangle}{=} \text{CASE} \ (a \in Real) \land (b \in Real)
                                                                                                      \langle a, b \rangle \in RM.Leq
                     \Box (a = Infinity) \land (b \in Real \cup \{MinusInfinity\})
                                                                                                        FALSE
                     \square (a \in Real \cup \{MinusInfinity\}) \land (b = Infinity)
                                                                                                        TRUE
                     \Box a = b
                                                                                                       TRUE
a - b \stackrel{\triangle}{=} \text{CASE} \ (a \in Real) \land (b \in Real)
                                                                               \rightarrow Choose c \in Real : c + b = a
                     \Box (a \in Real) \land (b = Infinity)
                                                                              \rightarrow MinusInfinity
                     \Box (a \in Real) \land (b = MinusInfinity) \rightarrow Infinity
         \stackrel{\Delta}{=} CHOOSE c \in Real : a = b * c
Int \stackrel{\triangle}{=} Nat \cup \{Zero - n : n \in Nat\}
We define a^b (exponentiation) for a > 0, or b > 0, or a \neq 0 and b \in Int, by the four axioms
                    a^{m+n} = a^m * a^n if a \neq 0 and m, n \in Int
                                                                               0^b = 0 \text{ if } b > 0
                                                                                                          a^{b*c} = (a^b)^c \text{ if } a > 0
plus the continuity condition that 0 < a and 0 < b \le c imply a^b \le a^c.
a^b \stackrel{\triangle}{=} \operatorname{LET} RPos \stackrel{\triangle}{=} \{r \in Real \setminus \{Zero\} : Zero \leq r\}
                    exp \stackrel{\triangle}{=} \text{CHOOSE } f \in [(RPos \times Real) \cup (Real \times RPos)]
                                                                 \cup ((Real \setminus \{Zero\}) \times Int) \rightarrow Real] :
                                    \land \forall r \in Real : \land f[r, Succ[Zero]] = r
                                                           \land \forall m, n \in Int : (r \neq Zero) \Rightarrow
                                                                                            (f[r, m + n] = f[r, m] * f[r, n])
                                     \land \forall r \in RPos : \land f[Zero, r] = Zero
                                                             \land \forall s, t \in Real : f[r, s * t] = f[f[r, s], t]
                                                             \land \forall s, t \in RPos : (s \le t) \Rightarrow (f[r, s] \le f[r, t])
                   exp[a,b]
            IN
```

Figure 18.5b: The *ProtoReals* module (end).

Figure 18.6: The standard *Naturals* module.

```
EXTENDS Naturals The Naturals module already defines operators like + to work on all real numbers. LOCAL R \triangleq \text{INSTANCE } ProtoReals

Int \triangleq R!Int

-. a \triangleq 0 - a Unary - is written -. when being defined or used as an operator argument.
```

Figure 18.7: The standard *Integers* module.

```
EXTENDS Integers The Integers module already defines operators like + to work on all real numbers.  
LOCAL R \triangleq \text{INSTANCE } ProtoReals

Real \triangleq R! Real

a/b \triangleq a R!/b   R!/ is the operator / defined in module ProtoReals.

Infinity \triangleq R! Infinity
```

Figure 18.8: The standard *Reals* module.

## Index

```
' (prime), 16, 82, 312
                                                  ÷ (integer division), 344
' (prime), double, 322
                                                  + (plus), 344
·..., 214
                                                    (BNF operator), 181
'^, 212
                                                  + (suffix operator), 89, 315
'`...`, 214, 215, 218–220
                                                  × (Cartesian product), 53, 284, 306, 307
~, 212, 218
                                                  =, see equality
`~...~, 216, 220
                                                  \neq (inequality), 300
·., 212
                                                 \Rightarrow, see implies
'. ... .', 215, 218
                                                  \equiv, see equivalence
" (double quote), 216, 307
                                                  \stackrel{\Delta}{=} (defined to equal), 16, 31
"..." (string), 47, 307, 308
                                                  \stackrel{m}{=}, 325
^ (exponentiation), 344
                                                 \infty, see Infinity
^+ (BNF operator), 181
                                                 . (syntax element), 284
^* (BNF operator), 181
                                                 . (record field), 28, 180, 305
| (BNF operator), 181
                                                  .. (integer interval), 20, 344
\mapsto (function/record constructor), 29, 49,
                                                 ., 218
        302, 303
                                                 ·, see composition of actions
                                                 * (multiplication), 344

→ (separator), 20

                                                   (BNF operator), 181
       _____ (end of module), 21
                                                 o (sequence concatenation), 36, 53
                                                  \oplus (bag union), 342
\models, 88, 315
                                                  \ominus (bag difference, 342)
/ (division), 73, 344
                                                  □ (always), 16, 89–90, 288, 314, 315
\ (set difference), 12, 299, 300
                                                  □ (CASE separator), 285
\ (end-of-line comment), 32, 288
                                                  ♦ (eventually), 91, 288, 314
_ (underscore), 46, 285, 318
                                                  < (less than), 344
- (minus), 289, 344
                                                  \leftarrow (substitution), 36
-. , 289
- (overbar), 63, 114, 334, 336, 337
                                                  \leq (less than or equal), 344
                                                    (subset), 12, 299, 300
\neg, see negation
                                                  \sqsubseteq (bag subset), 342
\rightarrow (set of functions), 48, 302, 304
                                                  (*...*) (comment), 32, 288
\rightarrow (step), 16, 312
                                                 f[e] (function application), 301, 303
\rightarrow (temporal operator), 116, 156, 315, 316,
                                                  [A]_v (action operator), 17, 285, 312
        337
                                                  [h_1 \mapsto e_1, \ldots, h_n \mapsto e_n] (record construc-
\sim (stuttering equivalent), 315, 316
                                                          tor), 29, 305
~, 218
                                                  [S \rightarrow T] (set of functions), 48, 302, 304
\sim (leads to), 91, 314
                                                  [x \in S \mapsto e] (function constructor), 49,
```

222	
302, 303	$\lambda$ expression, legal, 327
$[h_1:S_1,\ldots,h_n:S_n]$ (set of records), 28,	$\lambda$ expression, meaning of, 325–327
305, 306	$\lambda$ parameter, 319
[e] (meaning), 292, 310	0 (zero), 345
$\langle A \rangle_v$ (action operator), 91, 285, 312	0-tuple, 37, 306
$\langle e_1, \dots, e_n \rangle$ (tuple), 27, 53, 306	1 (one), 345
{} (empty set), 12, 300	1-tuple, 306
$\{e_1, \dots, e_n\}$ (set), 12, 299, 300	* /
$\{x \in S : p\}$ (set constructor), 66, 289, 299,	Abadi, Martín, xvii
301	ABCorrectness module, 228, 229
$\{e : x \in S\}$ (set constructor), 66, 289, 299,	abstraction, 81
301	abstraction, choosing an, 24
	abstraction, level of, 76
> (greater than), 344	action, 16, 312
≥ (greater than or equal), 344	as temporal formula, 89
A, see conjunction	_
∩ (set intersection), 12, 299, 300	composition, see composition of actions
V, see disjunction	constraint, 241
∪ (set union), 12, 299, 300	execution, 16
: (in record set constructor), 28	formula, simple, 236
:> (function constructor), 249	operator, 269, 312–314
::= (BNF operator), 179	action parameter, 46
! (in except), 29, 49, 302, 304–306	action, next-state, see next-state action
! (in operator name), 36, 39, 330, 334	ACTION-CONSTRAINT statement, 241
?, 325	ActionConstraint (in TLC), 241
\$, 335	actions, commutativity of, 78
% (modulus), 21, 344	actions, joint, 147, 152
& (BNF operator), 180	address, memory, 47
	alignment, 208, 286
@ (in except), 29, 302, 304	alignOut TLATEX option, 217
@@ (function constructor), 249	alternating bit protocol, 222
$\forall$ , see universal quantification	AlternatingBit module, 222, 223
<b>∀</b> (temporal universal quantification), 110,	always $(\Box)$ , 16, 89–90, 288, 314, 315
315	ambiguity in TLA <sup>+</sup> grammar, 289
$\exists$ , see existential quantification	Analyzer, Syntactic, 207
$\exists_{\infty}, 94$	and $(\land)$ , see conjunction
$\exists_{\text{behavior}}, 316$	and/or, 9
$\exists$ <sub>state</sub> , 313	angle brackets, 27, 96
∃, see hiding variables	Append, 36
$\alpha$ conversion, 319	application, operator, 320
$\beta$ reduction, 319	argument
$\varepsilon$ , Hilbert's, 73, 296	of a declared constant, 46
€ (syntax element), 284	of a function, 50
in function expression, 49	of an operator, 31
€ (set membership), 11, 299	argument, TLATEX option, 211
€ (not element of), 47, 299, 300	aril TLC option, 243, 251
$\lambda$ expression, 49, 319	arithmetic operator, 19
$\mathcal{C}$ -basic, 325	arity of an operator, 318
<i>5</i> 56625, 626	V /

	1 0 0 10 11
arity-correct, 321	benefits of specification, 75
array, 48, 50	binary hour clock, 158
array of clocks, 139	binary representation, 308
array, multidimensional, 50	BinaryHourClock module, 159, 160
ASCII representation	blame, 145
of characters, 307	BNF, 179, 276
of reserved words, 19	BNFGrammars module, 179, 183, 184
of specification, 19	BOOLEAN, 46, 293
of symbol, 19, 273	Boolean operator, 9, 293, 296
ASCII version of TLA <sup>+</sup> , 275, 305, 307	precedence, 10
ASCII-readable, 220	Boolean operator, simple, 236
Ass, 327	Boolean value, 9
Assert, 249	bound occurrence, 14
assertional reasoning, 2	bound variable, 14, 109
assignment in TLC, 234	bound, real-time, 122
associativity, 10, 283	bound, strong real-time, 124
ASSUME, $42, 327, 332$	bounded FIFO, 42–43
checked by TLC, 241, 261	bounded quantification, 13, 293
assume-guarantee specification, 156	BoundedFIFO  module, 43
assumption, 42, 327, 332	box $(\Box)$ , see always
AsynchInterface module, 24, 27	buffer component, 135, 140
asynchronous interface, 23	buffer, FIFO, 35, 140–142
asynchronous system, 3	built-in operator, 20
atomicity, grain of, 76–78	
aux file, 217	C++, 7
axioms, Peano's, 344	$\mathcal{C}[\![e]\!],325$
	$C$ -basic $\lambda$ expression, 325
Backus-Naur Form, 179	cache, write-through, 54–62, 107–109
bag, 340	caching memory, 45
BagCardinality, 342	caching memory, real-time, 124–128
BagIn, 342	calculator, using TLC as, 261
BagOfAll, 342	capture, variable, 335
Bags module, 340, 343	Cardinality, 66, 70, 340
overridden by TLC, 237	cardinality, 70
BagToSet, 340	carriage return, 307
BagUnion, 342	Cartesian product, 53, 306
barrier synchronization, 149	CASE, 298
basic	evaluated by TLC, 262
expression, 309	parsing, 284
state function, 311	causality, 128
transition function, 313	CC, 328
behavior, 15, 18, 314, 315	channel, 28, 97, 99
satisfying temporal formula, 18	Channel module, 30
behavior, finite, 17, 112, 130	channel, refining, 159
behavior, Zeno, 120, 128	ChannelRefinement module, 161, 162
behavioral property, 1	character, 307
behaviors, equivalence of, 77	checkpoint (TLC), 252, 255, 260
, •	- ' ' ' '

Chinese, 2	configuration file (TLC), 225, 253, 261
Choice, 295	grammar, 262
CHOOSE, 47, 73, 294	conjunct, property, 240
applied to temporal formula, 110	conjunct, specification, 240
evaluated by TLC, 232, 234, 262	conjunction $(\land)$ , 9, 293
parsing, 284	applied to temporal formulas, 88
circular definition, 70	as quantification, 13, 105
class, equivalence, of a state, 246	evaluated by TLC, 231
class, Java, 237	of infinitely many formulas, 13
cleanup TLC option, 252	Conjunction Rule, SF, 106
cleverness, 80	Conjunction Rule, WF, 105
clock, hour, see hour clock	conjuncts, list of, 25, 286, 293
clocks, array of, 139	connected, strongly, 174
closed-system specification, 44, 167	connectivity, 173
closure, machine, see machine closure	conservative interpretation of Boolean op-
coarser-grained specification, 76	erators, 296
collection of all sets, 66	CONSTANT, 25, 46, 327, 329
collision, 244, 255	constant
comment, 32–34, 82	declaration, 25
in TLC configuration file, 226	
	level, 324
shading, 212	module, 330
syntax, 288	operator, 268, 291–309
typeset by TLAT <sub>E</sub> X, 214	parameter, 25, 45
comment, end-of-line, 32	CONSTANT statement, 226
comment, nested, 32	constant, internal, 190
comment, space in, 213	constant-level expression, 322
common subexpression, 60	CONSTANTS, 25
communication, 152	CONSTANTS statement, 226
commutativity of actions, 78	constraint, 226
comparable values, 231, 264	Constraint (in TLC), 241
complete-system specification, 44, 156	constraint, action, 241
complexity, relative, 254	constraint, global, 140
component, 135	constraint, real-time, 119
CompositeFIFO module, 142, 143	on disjunction, 128
composition of actions $(\cdot)$ , 77, 312, 313	construct, 292
and instantiation, 337	constructor, set, 66, 299
evaluated by TLC, 240	context, 324–325
composition of specifications, 135, 168	context, current, 328
and liveness, 152	continually
and machine closure, 152	enabled, 106
with disjoint state, 142	versus continuously, 106
	continuously
with shared state, 142–149 Composition Rule, 138	•
Compositional Hiding Rule, 155	enabled, 106, 122
Compositional Hiding Rule, 155	versus continually, 106
conditional constructs, 298	contract, specification as, 156
config TLC option, 253	contradiction, proof by, 102
ConfigFileGrammar module, 262, 263	conversion, $\alpha$ , 319

CopiesIn, 342 correct, syntactically, 325 correctness of module, 332 Couturier, Dominique, xvii coverage TLC option, 227, 252, 258 current context, 328	distribute over, 93, 114, 336 distributed system, 3 divide and conquer, 209 division of integers, 344 of real numbers, 73 DOMAIN, 48, 302
d Syntactic Analyzer option, 207	domain of a function, 48, 302
data refinement, 164 data structures, 78–79, 170	double quote ("), 216, 307 $DR1$ , 101
Dcl, 327	DR2, 102
deadlock, 222, 251	dual tautology, 93
deadlock TLC option, 242, 251	dvi file, 211, 217
debugging, 253	dvips, 213
variable, 244	- J 170
decimal representation, 308 declaration, 324, 329	edge, 172
declaration, constant, 25	element, 11 empty set, 12
declaration, scope of, 31	EmptyBag, 342
declaration, variable, 19	ENABLED, 97, 312, 313
definition, 31–32, 324	and instantiation, 337
of function, 54, 329	evaluated by TLC, 240
of operator, 329	predicate, computing, 115
overriding, 234, 235	substitution in, 335
definition, global, 327	enabled, 26
definition, inductive, 69	continually, 106
definition, local, 170, 327 definition, module, 324	continuously, 106, 122 repeatedly, 124
delimiter, 285, 286	ENABLED-free state function, 311
depth TLC option, 243, 251	end-of-line character, 288, 290
derivative, 176	end-of-line comment, 32
diameter of state graph, 254	English, 2, 98
difference, set $(\)$ , 12	environment, 43, 147, 156
differential equation, 133, 174	equality $(=)$ , 284, 300
DifferentialEquations module, 177, 178	of sets, 12
difftrace TLC option, 252, 259	versus equivalence, 10, 296
directed graph, 173	equation, differential, 133, 174 equivalence
discrete step, 15 disjoint-state	class of a state, 246
composition, 142–149	of specifications, 21
specification, 151	equivalence ( $\equiv$ ), 9, 293
disjunction $(\vee)$ , 9, 293	versus equality, 10, 296
as quantification, 13, 105	equivalence of behaviors, 77
evaluated by TLC, 231	error report (TLC), 255
disjunction ( $\vee$ ), real-time constraint on, 128	error trace (TLC), 247, 252, 259 error, locating, with TLC, 249
disjuncts, list of, 26, 286, 293	error, semantic, 208

error, syntactic, 208	finer-grained specification, 76
_	_
evaluating expressions, 231 eventually $(\diamond)$ , 91, 288, 314	fingerprint, 244, 247, 255
	fingers, counting on, 11
eventually always ( $\Diamond\Box$ ), 92, 106	finite behavior, 112, 130
EXCEPT, 29, 49, 302, 304–306	FiniteSets module, 66, 340, 341
execution of an action, 16	overridden by TLC, 237
execution, terminating, 17	first-order logic, 3, 318
existential quantification $(\exists)$ , 12, 293	flexible variable, 110
as disjunction, 13, 105	font of comment, 32
evaluated by TLC, 232	font size, 216
existential quantification, temporal, see hid-	form feed, 290, 307
ing variables	formal mathematics, 2
explanation of memory scenario, 186	formal semantics, 292
expression, 317, 321	formula, 309, 310
expression evaluation by TLC, 231	splitting, 60
expression, $\lambda$ , see $\lambda$ expression	used in a sentence, 14
expression, basic, 309	formula, simple action, 236
expression, level of, 322	formula, temporal, see temporal
expression, silly, 67, 222	formula
evaluated by TLC, 256	formula, valid, 18, 309
EXTENDS, 19, 237, 328	Frank, Douglas, xvii
EXTENDS, structuring specification with,	free occurrence, 14
34	free variable, 14
	function, 48–51, 72–73, 301
factorial, 54, 67	expressed with :> and @@, 249
failed to recover state, 247	of multiple arguments, 50, 302
fairness and refinement, 114	transition, 312
fairness conditions, combining, 101,	versus operator, 69–72
105	
fairness, expressing liveness with, 112	function definition, 329
fairness, strong, 106–107	function, hashing, 244
	function, nondeterministic, 73
fairness, weak, 96–100	function, recursively defined, see recursive
real-time analog, 122	function definition
FALSE, 9, 293	function, state, 25, 310–312
FastSort, 250	functional property, 1
field of record, 28	2 241 274
FIFO buffer, 35, 140–142	G, 241, 254
FIFO transmission line, 222	GDef, 327
FIFO, bounded, 42–43	Generalization Rule, 95
file name, root of, 217	gibberish, nonsyntactic, 69
file, aux, 217	Gilkerson, Ellen, v
file, dvi, 211, 217	global
file, $\log$ , 217	constraint, 140
file, PDF, 211, 212	definition, 327
file, TLC configuration, see configuration	function definition, 329
file	operator definition, 329
files, TLATEX output, 217	Gonthier, Georges, 307

grain of atomicity, 76–78	implementing real-time constraints, 126
Grammar, 180	implication, 9
grammar, 179	as implementation, 62, 111
of TLA <sup>+</sup> , 276–289	implicit substitution (in Instance), 40
of TLC configuration file, 262	ImpliedAction (in TLC), 241
granularity of step, 24, 76–78	ImpliedInit (in TLC), 241
graph, 172	Implied Temporal (in TLC), 241
graph, directed, 173	implies $(\Rightarrow)$ , 9, 293
graph, state $(\mathcal{G})$ , see state graph	definition explained, 10
graph, undirected, 173	evaluated by TLC, 231
Graphs module, 172, 175	Implies Generalization Rule, 95
grayLevel TLATEX option, 213	IN, see LET/IN
Grégoire, Jean-Charles, xvii, 207	indentation in con/disjunction lists, 26, 286
Grover, Vinod, xvii	inductive definition, 69
Guindon, 1	inductive invariant, 61
	infinitely often $(\Box \diamondsuit)$ , 91, 106
handshake protocol, 23	Infinity, 122, 344
hashing function, 244	infix operator, 270, 278, 345
Hayden, Mark, 221	info TLAT <sub>E</sub> X option, 212
Head, 35, 53	Init  (in TLC), 240
help TLATEX option, 212	INIT statement, 225, 262
henceforth, see always	initial predicate, 16
hexadecimal representation, 308	evaluated by TLC, 254
hiding variables, 39, 41, 110, 111, 221, 228,	initial state, 16
314, 316	computed by TLC, 237, 240, 241
and composition, 154	InnerFIFO module, 37, 38
high-level specification, 132, 169	InnerSequential module, 200, 201
higher-order logic, 318	InnerSerial module, 195, 196
Hilbert's $\varepsilon$ , 73, 296	INSTANCE, 36–40, 330–331, 334–338
hoffset TLATEX option, 217	Instance, local, 171
hour clock, 15, 96, 98	INSTANCE, structuring specification with,
hour clock, binary, 158	34
hour clock, real-time, 117–121	instantaneous change, 117
HourClock module, 19, 20	instantiation, 37–40, 330–331, 334–338
with comments, 33	instantiation, parametrized, 39
hybrid specification, 132–133	Int (set of integers), 344
	integer division, 344
identifier, 31, 277, 321	integer is real number, 344
of $\lambda$ parameter, 319	Integers module, 344, 348
identifier, run, 252, 255	overridden by TLC, 237
if/then/else, 16	Integrate, 132, 174
evaluated by TLC, 231	integration, 133
parsing, 284, 298	interface refinement, 158–167
iff, 9	and implementation, 165
implementation, 62, 111	and liveness, 165
under interface refinement, 165	for open-system specifications, 165
implementation, proving, 62–64	interface, asynchronous, 23
· = 9/	

	LD 1 207
interface, memory, 183	LDef, 327
interface, program, 3, 78	leads to $(\sim)$ , 91, 314
interleaving specification, 137, 151	LeastGrammar, 181
internal constant, 190	left associative, 283
internal variable, 41, 111	legal $\lambda$ expression, 327
InternalMemory module, 52	Leisenring, A. C., 296
intersection $(\cap)$ , 12	Len, 36
interval, open, 174	LET/IN, 60, 299
invariance, proving, 62	meaning of, 326
invariant, 61–62	parsing, 284
checking by TLC, 225, 242	level, 321–324
of a specification, 25	level of abstraction, 76
of an action, 61	level, constant, 324
under stuttering, 90	level-correct, 323
Invariant (in TLC), 240	lexeme, 179
INVARIANT statement, 225	lexeme, TLA+, 275, 289
invariant, inductive, 61	liberal interpretation of Boolean operators,
invariant, type, 25, 80	296
INVARIANTS statement, 226	limit, definition of, 177
irreflexive, 191	line feed, 307
irreflexive partial order, 71	line numbers, 212
IsABag, 340	linearizable memory, 51, 100, 185
Is A Behavior, 316	list of conjuncts, 25, 286, 293
IsAFcn, 303	list of disjuncts, 26, 286, 293
Is A State, 313	liveness
IsDeriv, 176	and composition, 152
IsFcnOn, 140	considered unimportant, 116
IsFiniteSet, 43, 66, 340	expressed with fairness, 112
	in interface refinement, 165
Java class, 237	liveness property, 3, 87
JavaTime, 249	checked by TLC, 228, 242, 247
Jefferson, David, xvii, 207	LOCAL, 171, 327, 329, 331, 340
joint actions, 147, 152	local
JointActionMemory module, 150	definition, 170, 327
	function definition, 330
Kalvala, Sara, xvii	Instance, 331
key TLC option, 243	operator definition, 329
keyboard, 81	log file, 217
Knuth, Donald Ervin, 19, 211	logic, first-order, 3, 318
Krishnan, Paddy, xvii	logic, higher-order, 318
	logic, predicate, 12–14, 293
lambda, see $\lambda$	logic, propositional, 9–11, 293
Lamport, Leslie, 211, 221	logic, temporal, see temporal logic
language, 179	logical property, 1
language, programming, 3, 67	logical thinking, danger to, 7
IATEX, 511	lossy transmission line, 222
LATEX commands in TLATEX, 219	lower-level specification, 169
latexCommand TLATEX option, 212	,

<u>INDEX</u> 357

and composition, 152 mapping, refinement, 63, 228 mathematics, 2, 9, 21, 22, 65, 174 $MaxTime$ , 119, 123 $MCAtternatingBit$ module, 226, 227 $MCAtternatingBit$ module, 220, 230 of $\Delta$ expression, 325–327 of temporal formula, 88 $\Delta$ meaning, 292 of $\Delta$ expression, 325–327 of temporal formula, 88 $\Delta$ memory interface, 183 $\Delta$ memory interface, 183 $\Delta$ memory system, 45 memory value, 47 memory, caching, 45 memory, real-time caching, 124–128 memory, sequentially consistent, 195 memory, sequentially consistent, 195 memory, serial, 188 $\Delta$ memory, sequentially consistent, 195 memory, sequentially consistent, 195 model eckeking, 221, 226, 241 model value, 230, 259 $\Delta$ model, specification as, 76 moderate interpretation of Boolean operators, 36 $\Delta$ module, 19 $\Delta$ module, 19, 344, 348 overridden by TLC, 237 $\Delta$ mested comments, 32 $\Delta$ mested comments, 32 $\Delta$ mested comments, 32 $\Delta$ mested quantifiers, 13 $\Delta$ mested comments, 32 $\Delta$ mested comments, 32 $\Delta$ mested quantifiers, 13 $\Delta$ mested comments, 32 $\Delta$ mested quantifiers, 13 $\Delta$ mested comments, 32 $\Delta$ m		
mapping, refinement, 63, 228 mathematics, 2, 9, 21, 22, 65, 174 $MaxTime$ , 119, 123 $344$ $344$ $348$ $348$ $344$ $348$ $344$ $348$ $344$ $348$ $344$ $348$ $348$ $344$ $348$ $348$ $344$ $348$ $344$ $348$ $348$ $344$ $348$ $348$ $344$ $348$ $348$ $344$ $348$	machine closure, 111–114, 130, 200, 230	names
mathematics, 2, 9, 21, 22, 65, 174 $MaxTime, 119, 123$ $MCAlternatingBit module, 226, 227$ $MDef, 327$ meaning, 292 $of \lambda \exp sersion, 325-327$ of temporal formula, 88 $Melville, Herman, vii$ memory address, 47 memory interface, 183 $Memory module, 51, 53$ memory value, 47 memory, caching, 45 memory, real-time caching, 124-128 memory, sequentially consistent, 195 memory, sequentially consistent, 195 memory, serial, 188 $MemoryInterface module, 48$ $MinTime, 119, 123$ model, 225 $model checking, 221, 226, 241$ model value, 230, 259 model, specification as, 76 moderate interpretation of Boolean operators, 296 $MODULE, 19$ modulue, 19 $modulue, 19$ $correctness, 332$ $definition, 324$ end, 21 finding, 333 $name, 325$ $overridine, 119, 123$ $model, 25, 286$ module, constant, 330 module, meaning of, 317, 327-332 modulus, 21, 344 $Modus Ponens Rule, 95$ monolithic specification, 136, 167 multi-line comment, 214 multi-serval and the serval and t	÷ '	of modules and operators, 325
MaxTime, 119, 123  MCAlternatingBit module, 226, 227  MDef, 327 meaning, 292 of \( \lambda \) expression, 325-327 of temporal formula, 88 Melville, Herman, vii memory address, 47 memory address, 47 memory module, 51, 53 memory system, 45 memory, caching, 45 memory, linearizable, 51, 100, 185 memory, real-time caching, 124-128 memory, reselutially consistent, 195 memory, sequentially consistent, 195 memory, serial, 188 MemoryInterface module, 48 MinTime, 119, 123 model, 225 model value, 230, 259 model value, 230, 259 model tae interpretation of Boolean operators, 296 MODULE, 19 correctness, 332 definition, 324 end, 21 finding, 333 name, 325 overriding, 237 unit, 285, 286 module, constant, 330 module, meaning of, 317, 327-332 modulue, standard, 272, 339 modulue, 21, 344 Modus Ponens Rule, 95 monolithic specification, 136, 167 multi-line comment, 214 multi-serical module, 226, 227 Nbhd, 174 negation (-), 9, 293 of temporal formula, 88 nested comments, 32 nested quantifiers, 13 Next (in TLC), 240 next-state action, 16 evaluated by TLC, 237 next-state action, invariant of, 61 next-state action, of, 111 node, 172 nofe, 172 nofe, 172 nofe, 172 nofe, 172 nofe, 172 nofe, 1	mapping, refinement, 63, 228	
$ \begin{array}{llllllllllllllllllllllllllllllllllll$	mathematics, 2, 9, 21, 22, 65, 174	Nat (set of natural numbers), 12, 21, 308,
$\begin{array}{llllllllllllllllllllllllllllllllllll$	MaxTime, 119, 123	344
meaning, 292 of $\lambda$ expression, 325–327 of temporal formula, 88 negation ( $\neg$ ), 9, 293 of temporal formula, 88 negation ( $\neg$ ), 9, 293 of temporal formula, 88 nemory address, 47 nemory interface, 183 nested quantifiers, 13 nemory module, 51, 53 nemory, system, 45 nemory value, 47 nemory, caching, 45 nemory, linearizable, 51, 100, 185 nemory, real-time caching, 124–128 nemory, real-time caching, 124–128 nemory, sequentially consistent, 195 nemory, sequentially consistent, 195 next-state action, inding error in, 259 next-state action, invariant of, 61 next-state action, inding error in, 259 next-state	MCAlternatingBit module, 226, 227	natural number, 11
of $\lambda$ expression, 325–327 of temporal formula, 88 melville, Herman, vii memory address, 47 negation ( $\neg$ ), 9, 293 of temporal formula, 88 nested comments, 32 nested quantifiers, 13 memory value, 47 negation ( $\neg$ ), 9, 293 of temporal formula, 88 nested comments, 32 nested quantifiers, 13 memory value, 47 newory value, 47 newory value, 47 next-state action, 16 evaluated by TLC, 237 next-state action, finding error in, 259 next-state action, finding error in, 259 next-state action, finding error in, 259 next-state action, invariant of, 61 next-state action, invariant of, 61 next-state action, invariant of, 61 next-state action, subaction of, 111 nice temporal formula, 236 non-Zeno specification as, 76 nonded value, 230, 259 nodel checking, 221, 226, 241 nodel value, 230, 259 nodel, specification as, 76 nonextant operator, 309–316 non-Zeno specification, 200 checking, 230 non-Zeno specification, 130 nonconstant operator, 309–316 nondeterministic function, 73 nondeterministic operator, 73 noninterleaving specification, 137 nonsense, 71 nonsense, 71 nonsense, 71 nonsyntactic gibberish, 69 nonterminal symbol, 179 norpolog TLATEX option, 214 nops TLATEX option, 215 nower-riding, 237 unit, 285, 286 noww. 117 nowarning TLC option, 253 nowled, standard, 272, 339 nodule, standard, 272, 339 nodule, standard, 272, 339 nodule, standard, 272, 339 nodule, see negation noww. 117 nowarning TLC option, 253 nomble, 345 number, 120 number, 345 number, 120 number, 345 number, 1210 numbers, 110 numbers, 110 numbers	MDef, 327	Naturals module, 19, 344, 348
of temporal formula, 88 Melville, Herman, vii of temporal formula, 88 memory address, 47 nested comments, 32 nested quantifiers, 13 Memory module, 51, 53 Next (in TLC), 240 Memory system, 45 nemory value, 47 nemory, caching, 45 nemory, caching, 45 nemory, serial, 188 memory, serial, 188 memory, serial, 188 MemoryInterface module, 48 MinTime, 119, 123 nodel, 225 nodel, specification as, 76 moderate interpretation of Boolean operators, 296 nondule, 19 correctness, 332 definition, 324 end, 21 finding, 333 name, 325 overriding, 237 unit, 285, 286 modulue, comment, 214 multiset, 340 nested comments, 32 nested comments, 32 nested quantifiers, 13 nested comments, 32 nested quantifiers, 13 nested comments, 32 nested quantifiers, 13 nested comments, 32 nested comments, 32 nested quantifiers, 13 nested comments, 32 nested quantifiers, 13 nested comments, 32 nested quantifiers, 13 nested comments, 32 nested comments, 32 nested quantifiers, 13 nested comments, 32 nested quantifiers, 13 nested comments, 32 nested comments, 32 nested quantifiers, 13 next-state action, 16 next-state action, 16 next-state action, finding error in, 259 next-state action, invariant of, 61 next-state actio	meaning, 292	overridden by TLC, 237
Melville, Herman, vii memory address, 47 memory interface, 183 memory module, 51, 53 memory system, 45 memory value, 47 memory, caching, 45 memory, linearizable, 51, 100, 185 memory, real-time caching, 124–128 memory, sequentially consistent, 195 memory, serial, 188 memorylnterface module, 48 minTime, 119, 123 model, 225 model checking, 221, 226, 241 model value, 230, 259 model, specification as, 76 moderate interpretation of Boolean operators, 296 MODULE, 19 module, 19 correctness, 332 definition, 324 end, 21 finding, 333 name, 325 overriding, 237 unit, 285, 286 modulus, 21, 344 Modus Ponens Rule, 95 monolithic specification, 136, 167 multi-line comment, 214 multi-set, 340  mettact (in TLC), 240 mext-state action, 16 evaluated by TLC, 237 next-state action, invariant of, 61	of $\lambda$ expression, 325–327	Nbhd, 174
memory address, 47 memory interface, 183  Memory module, 51, 53 memory system, 45 memory, value, 47 memory, caching, 45 memory, real-time caching, 124–128 memory, sequentially consistent, 195 memory, serial, 188 MemoryInterface module, 48 MinTime, 119, 123 model, 225 model checking, 221, 226, 241 model value, 230, 259 model, specification as, 76 moderate interpretation of Boolean operators, 296 MODULE, 19 module, 19 module, 19 correctness, 332 definition, 324 end, 21 finding, 333 name, 325 overriding, 237 unit, 285, 286 modulus, 21, 344 Modus Ponens Rule, 95 monolithic specification, 136, 167 multi-line comment, 214 multi-set, 340  mested comments, 32 nested quantifiers, 13 Next (in TLC), 240 mested quantifiers, 13 Next (in TLC), 240 mext state action, 16 evaluated by TLC, 237 next-state action, finding error in, 259 next-state action, subaction of, 61 next-state action, subaction of, 111 nice temporal formula, 236 Nil, 181 node, 172 nobe, 172 nobe, 172 nobe, 172 nobe, 173 not, 184 nemory walue, 47 nemory wite (in TLC), 240 next state ment, 225, 264 next-state action, 16 evaluated by TLC, 237 next-state action, inding error in, 259 next-state actio	of temporal formula, 88	negation $(\neg)$ , 9, 293
$\begin{array}{llllllllllllllllllllllllllllllllllll$	Melville, Herman, vii	of temporal formula, 88
Memory module, 51, 53Next (in TLC), 240memory system, 45MEXT statement, 225, 264memory value, 47next-state action, 16memory, caching, 45evaluated by TLC, 237memory, linearizable, 51, 100, 185next-state action, finding error in, 259memory, real-time caching, 124–128next-state action, invariant of, 61memory, sequentially consistent, 195next-state action, invariant of, 61memory, serial, 188nice temporal formula, 236MemoryInterface module, 48Nil, 181MinTime, 119, 123node, 172model, 225noEpilog TLATEX option, 214model checking, 221, 226, 241non-machine-closed specification, 200model, specification as, 76non-Zeno specification, 130modele, specification of Boolean operators, 296non-Zeno specification, 130MODULE, 19nondeterministic function, 73module, 19nondeterministic operator, 73correctness, 332nondeterministic operator, 73definition, 324nonsyntactic gibberish, 69end, 21nonsyntactic gibberish, 69finding, 333norterminal symbol, 179name, 325norterminal symbol, 179overriding, 237not, see negationunit, 285, 286not, see negationmodule, constant, 330now, 117module, standard, 272, 339nowerst, 120module, standard, 272, 339number, 345module, specification, 136, 167number, 14TEX option, 212multi-line comment, 214number, 110multi-line comment, 214numbers, line,	memory address, 47	nested comments, 32
memory system, 45 memory value, 47 memory value, 47 memory, caching, 45 memory, inearizable, 51, 100, 185 memory, real-time caching, 124–128 memory, sequentially consistent, 195 memory, serial, 188 memory, serial, 188 memory, serial, 188 minTime, 119, 123 model, 225 model checking, 221, 226, 241 model checking, 221, 226, 241 model value, 230, 259 model, specification as, 76 moderate interpretation of Boolean operators, 296 module, 19 correctness, 332 definition, 324 end, 21 finding, 333 name, 325 overriding, 237 unit, 285, 286 module, constant, 330 module, meaning of, 317, 327–332 modulus, 21, 344 moduls Ponens Rule, 95 monolithic specification, 136, 167 multi-line comment, 214 multi-line comment, 214 multi-set, 340  MEXT statement, 225, 264 next-state action, 16 next-state action, inding error in, 259 next-state action, invariant of, 61 next-sta	memory interface, 183	nested quantifiers, 13
memory value, 47 memory, caching, 45 memory, linearizable, 51, 100, 185 memory, real-time caching, 124–128 memory, sequentially consistent, 195 memory, serial, 188 memory, serial, 188 memoryInterface module, 48 MinTime, 119, 123 model, 225 model, 226, 241 model checking, 221, 226, 241 model value, 230, 259 model, specification as, 76 moderate interpretation of Boolean operators, 296 MODULE, 19 module, 19 correctness, 332 definition, 324 end, 21 finding, 333 name, 325 overriding, 237 unit, 285, 286 module, constant, 330 module, meaning of, 317, 327–332 module, specification, 136, 167 multi-line comment, 214 multiset, 340  mext-state action, 16 evaluated by TLC, 237 next-state action, invariant of, 61 next-	Memory module, 51, 53	Next (in TLC), 240
memory, caching, 45 memory, linearizable, 51, 100, 185 memory, real-time caching, 124–128 memory, sequentially consistent, 195 memory, serial, 188 memory, serial, 188 memoryInterface module, 48 MinTime, 119, 123 model, 225 model checking, 221, 226, 241 model checking, 221, 226, 241 model value, 230, 259 model, specification as, 76 moderate interpretation of Boolean operators, 296 MODULE, 19 module, 19 correctness, 332 definition, 324 end, 21 finding, 333 name, 325 overriding, 237 unit, 285, 286 module, constant, 330 module, meaning of, 317, 327–332 modulus, 21, 344 Modus Ponens Rule, 95 monolithic specification, 136, 167 multi-line comment, 214 multiset, 340  mext-state action, finding error in, 259 next-state action, invariant of, 61 next-state action, interperation of occlosed specification, 236 next-state action, interperation of, 111 none-transpecification, 130 non-Zeno specification, 130 non-Z	memory system, 45	NEXT statement, 225, 264
memory, caching, 45 memory, linearizable, 51, 100, 185 memory, real-time caching, 124–128 memory, sequentially consistent, 195 memory, serial, 188 memory, serial, 188 memoryInterface module, 48 MinTime, 119, 123 model, 225 model checking, 221, 226, 241 model checking, 221, 226, 241 model value, 230, 259 model, specification as, 76 moderate interpretation of Boolean operators, 296 MODULE, 19 module, 19 correctness, 332 definition, 324 end, 21 finding, 333 name, 325 overriding, 237 unit, 285, 286 module, constant, 330 module, meaning of, 317, 327–332 modulus, 21, 344 Modus Ponens Rule, 95 monolithic specification, 136, 167 multi-line comment, 214 multiset, 340  mext-state action, finding error in, 259 next-state action, invariant of, 61 next-state action, interperation of occlosed specification, 236 next-state action, interperation of, 111 none-transpecification, 130 non-Zeno specification, 130 non-Z	memory value, 47	next-state action, 16
memory, real-time caching, 124–128 memory, sequentially consistent, 195 memory, serial, 188  MemoryInterface module, 48  MinTime, 119, 123 model, 225 model checking, 221, 226, 241 model checking, 221, 226, 241 model, specification as, 76 moderate interpretation of Boolean operators, 296  MODULE, 19 module, 19 correctness, 332 definition, 324 end, 21 finding, 333 name, 325 overriding, 237 unit, 285, 286 module, constant, 330 module, meaning of, 317, 327–332 modulus, 21, 344 Modus Ponens Rule, 95 monulisi line interpolation interpolation, 136, 167 multi-line comment, 214 multiset, 340  next-state action, invariant of, 61 next-state action, subaction of, 111 nice temporal formula, 236 Noll, 181 node, 172 noEpilog TLATEX option, 214 non-machine-closed specification, 200 checking, 230 non-Zeno specification, 130 nonconstant operator, 309–316 nondeterministic function, 73 nondeterministic operator, 73 nonsense, 71 nonsense, 71 nonsyntactic gibberish, 69 nonterminal symbol, 179 noprolog TLATEX option, 214 nops TLATEX option, 213 not, see negation now, 117 nowarning TLC option, 253 NowNext, 120 number, 345 number TLATEX option, 212 number, 345 number, 345 number, attained in process of the proc		evaluated by TLC, 237
memory, sequentially consistent, 195 memory, serial, 188  MemoryInterface module, 48  MinTime, 119, 123 model, 225 model checking, 221, 226, 241 model value, 230, 259 model, specification as, 76 moderate interpretation of Boolean operators, 296  MODULE, 19 module, 19 correctness, 332 definition, 324 end, 21 finding, 333 name, 325 overriding, 237 unit, 285, 286 module, constant, 330 module, meaning of, 317, 327–332 modulus, 21, 344 Modus Ponens Rule, 95 module, 196 momory, sequentially consistent, 195 next-state action, subaction of, 111 nice temporal formula, 236 Nil, 181 noce, 172 nobe, 172 nobe, 172 nomehine-closed specification, 200 checking, 230 non-Zeno specification, 130 non-zeno specification, 130 nonconstant operator, 309–316 nondeterministic function, 73 noninterleaving specification, 137 nonsense, 71 nonsyntactic gibberish, 69 nonterminal symbol, 179 noProlog TLATEX option, 214 nops TLATEX option, 213 not, see negation now, 117 nowarning TLC option, 253 NowNext, 120 nomatural, 11 numbers, 345 number, 345 number, 345 number, 130 multi-line comment, 214 multiset, 340	memory, linearizable, 51, 100, 185	next-state action, finding error in, 259
memory, serial, 188  MemoryInterface module, 48  MinTime, 119, 123  model, 225  model checking, 221, 226, 241  model value, 230, 259  model, specification as, 76  moderate interpretation of Boolean operators, 296  MODULE, 19  module, 19  correctness, 332  definition, 324 end, 21 finding, 333 name, 325 overriding, 237 unit, 285, 286  module, meaning of, 317, 327–332  module, standard, 272, 339  module, 19, 10, 10, 10, 10, 10, 10, 10, 10, 10, 10	memory, real-time caching, 124–128	next-state action, invariant of, 61
MemoryInterfacemodule, 48Nil, 181MinTime, 119, 123node, 172model, 225noEpilog TLATEX option, 214model checking, 221, 226, 241non-machine-closed specification, 200model value, 230, 259checking, 230model, specification as, 76non-Zeno specification, 130moderate interpretation of Boolean operators, 296nonconstant operator, 309-316MODULE, 19nondeterministic function, 73module, 19noninterleaving specification, 137correctness, 332nonsyntactic gibberish, 69end, 21nonsyntactic gibberish, 69finding, 333noProlog TLATEX option, 214name, 325nops TLATEX option, 213overriding, 237not, see negationunit, 285, 286now, 117module, constant, 330nowarning TLC option, 253module, meaning of, 317, 327-332NowNext, 120modulus, 21, 344number, 345modulus, 21, 344number, at TLATEX option, 212Modus Ponens Rule, 95number, natural, 11monolithic specification, 136, 167numbers, line, 212multi-line comment, 214NZ, 130	memory, sequentially consistent, 195	next-state action, subaction of, 111
MinTime, 119, 123node, 172model, 225noEpilog TLATeX option, 214model checking, 221, 226, 241non-machine-closed specification, 200model value, 230, 259checking, 230model, specification as, 76non-Zeno specification, 130moderate interpretation of Boolean operators, 296nondeterministic function, 73MODULE, 19nondeterministic operator, 73module, 19noninterleaving specification, 137correctness, 332nonsense, 71definition, 324nonsyntactic gibberish, 69end, 21nonterminal symbol, 179finding, 333noProlog TLATeX option, 214name, 325nops TLATeX option, 213overriding, 237not, see negationunit, 285, 286now, 117module, constant, 330nowarning TLC option, 253module, meaning of, 317, 327-332nowarning TLC option, 253module, standard, 272, 339number, 345modulus, 21, 344number TLATeX option, 212Modus Ponens Rule, 95number, natural, 11monolithic specification, 136, 167numbers, line, 212multi-line comment, 214NZ, 130	memory, serial, 188	nice temporal formula, 236
model, 225 model checking, 221, 226, 241 model checking, 221, 226, 241 model value, 230, 259 model, specification as, 76 moderate interpretation of Boolean operators, 296 module, 19 module, 21 moninterleaving specification, 137 monsense, 71 module, 19 moninterleaving specification, 137 monsense, 71 monterminal symbol, 179 moreolog TLATEX option, 214 more TLATEX option, 213 more negation mow, 117 module, constant, 330 module, constant, 330 module, meaning of, 317, 327–332 module, standard, 272, 339 modulus, 21, 344 moduls Ponens Rule, 95 moduli-line comment, 214 multi-line comment, 214 multiset, 340  non-machine-closed specification, 200 mon-machine-closed specification, 230 mondeterministic function, 73 nondeterministic operator, 73 nondeterministic operator, 73 noninterleaving specification, 137 nonsense, 71 nonsense, 71 nonsense, 71 nonserse, 71 nonserse, 71 nonterminal symbol, 179 noprolog TLATEX option, 214 nops TLATEX option, 213 now, see negation now, 117 nowerning TLC option, 253 NowNext, 120 number, 345 number, 345 number, 120 number, 212 NZ, 130	MemoryInterface module, 48	Nil, 181
model checking, 221, 226, 241 model value, 230, 259 model, specification as, 76 moderate interpretation of Boolean operators, 296 module, 19 module, 19 module, 19 module, 21 monomachine-closed specification, 200 moderate interpretation of Boolean operators, 296 module, 19 module, 19 module, 19 monomachine-closed specification, 200 monomachine-closed specification, 130 monoconstant operator, 309–316 monoconstant operator, 309 monoconstant operator, 30 monoconstant operator, 30 monoconstant op	MinTime, 119, 123	node, 172
model value, 230, 259 model, specification as, 76 moderate interpretation of Boolean operators, 296 module, 19 module, 19 module, 19 module, 21 monometerministic function, 73 monometerministic operator, 37 monometerministic operator, 309 monometerministic function, 73 monometerministic operator, 309 monometerministic operator, 30 monometerministic operator, 73	model, 225	noEpilog TLATEX option, 214
model, specification as, 76 moderate interpretation of Boolean operators, 296 module, 19 module, 19 module, 19 module, 21 module, 333 morrectness, 332 module, 335 morrectness, 336 module, 21 monsense, 71 module, 337 morrectness, 338 module, 325 morrectness, 339 morrolog TLATEX option, 214 mame, 325 module, constant, 330 module, constant, 330 module, meaning of, 317, 327–332 module, standard, 272, 339 modulus, 21, 344 module, 95 module, 212 module, 214 monolithic specification, 136, 167 multi-line comment, 214 multiset, 340  monon-Zeno specification, 130 non-Zeno specification, 130 nonconstant operator, 309–316 nondeterministic function, 73 nondeterministic operator, 73 nondeterministic operator, 73 nondeterministic operator, 73 nondeterministic operator, 30 nondeterministic function, 73 nondeterministic operator, 30 nondeterministic operator, 30 nondeterministic operator, 30 nondeterministic operator, 30 nondeterministic function, 73 nondeterministic operator, 30 nondeterministic operator, 32 noninterleaving specification, 137 nonsense, 71 nonsense, 7	model checking, 221, 226, 241	non-machine-closed specification, 200
moderate interpretation of Boolean operators, 296 ators, 296 module, 19 module, 19 module, 19 correctness, 332 definition, 324 end, 21 finding, 333 nonerminal symbol, 179 finding, 335 overriding, 237 unit, 285, 286 module, constant, 330 module, meaning of, 317, 327–332 module, standard, 272, 339 modulus, 21, 344 Modus Ponens Rule, 95 multi-line comment, 214 multiset, 340  nonedeterministic function, 73 nondeterministic operator, 73 nonnetreministic operator, 73 nonsense, 71 nonsensense, 71 non	model value, 230, 259	checking, 230
ators, 296  MODULE, 19  module, 19  module, 19  correctness, 332  definition, 324  end, 21  finding, 333  nomerous TLATEX option, 214  name, 325  overriding, 237  unit, 285, 286  module, constant, 330  module, meaning of, 317, 327–332  module, standard, 272, 339  modulus, 21, 344  Modus Ponens Rule, 95  multi-line comment, 214  multiset, 340  nondeterministic function, 73  nondeterministic operator, 73  nonhetreministic operator, 73  nonhetreministic operator, 73  noninterleaving specification, 136  nonsense, 71  nonerminal symbol, 179  nonProlog TLATEX option, 214  nops TLATEX option, 213  NowNext, 120  number, 345  number TLATEX option, 212  number, natural, 11  numbers, line, 212  NZ, 130	model, specification as, 76	non-Zeno specification, 130
module, 19 module, 19 module, 19 noninterleaving specification, 137 nonsense, 71 definition, 324 end, 21 nonsyntactic gibberish, 69 nonterminal symbol, 179 finding, 333 noProlog TLATEX option, 214 name, 325 overriding, 237 unit, 285, 286 module, constant, 330 module, meaning of, 317, 327–332 module, standard, 272, 339 modulus, 21, 344 Modus Ponens Rule, 95 multi-line comment, 214 multiset, 340  nondeterministic operator, 73 noninterleaving specification, 137 nonsense, 71 nonerminal symbol, 179 nonerminal symbol	moderate interpretation of Boolean oper-	nonconstant operator, 309–316
$\begin{array}{llllllllllllllllllllllllllllllllllll$	ators, 296	nondeterministic function, 73
$\begin{array}{cccccccccccccccccccccccccccccccccccc$	MODULE, 19	nondeterministic operator, 73
definition, 324 nonsyntactic gibberish, 69 end, 21 nonterminal symbol, 179 finding, 333 noProlog TLATEX option, 214 name, 325 nops TLATEX option, 213 overriding, 237 not, see negation unit, 285, 286 now, 117 module, constant, 330 nowarning TLC option, 253 module, meaning of, 317, 327–332 NowNext, 120 module, standard, 272, 339 number, 345 modulus, 21, 344 number TLATEX option, 212 Modus Ponens Rule, 95 number, natural, 11 monolithic specification, 136, 167 numbers, line, 212 multi-line comment, 214 NZ, 130 multiset, 340	module, 19	noninterleaving specification, 137
end, 21 nonterminal symbol, 179 finding, 333 noProlog TLATEX option, 214 name, 325 nops TLATEX option, 213 overriding, 237 not, $see$ negation now, 117 module, constant, 330 nowning TLC option, 253 module, meaning of, 317, 327–332 NowNext, 120 nomber, 345 nombulus, 21, 344 number TLATEX option, 212 number, natural, 11 monolithic specification, 136, 167 numbers, line, 212 multi-line comment, 214 NZ, 130 multiset, 340	correctness, 332	nonsense, 71
finding, 333 noProlog TLATEX option, 214 name, 325 nops TLATEX option, 213 not, see negation unit, 285, 286 now, 117 module, constant, 330 nowning TLC option, 253 module, meaning of, 317, 327–332 nodule, standard, 272, 339 number, 345 number, 345 number TLATEX option, 212 number, natural, 11 monolithic specification, 136, 167 numbers, line, 212 number, 340 number, 340 numbers, line, 212 numbers, 130 numb	definition, 324	nonsyntactic gibberish, 69
name, 325 nops TLATEX option, 213 overriding, 237 not, see negation now, 117 nowarning TLC option, 253 module, constant, 330 nowarning TLC option, 253 module, meaning of, 317, 327–332 NowNext, 120 nomber, 345 number, 345 number TLATEX option, 212 Modus Ponens Rule, 95 number, natural, 11 monolithic specification, 136, 167 numbers, line, 212 multi-line comment, 214 NZ, 130 multiset, 340	end, 21	nonterminal symbol, 179
overriding, 237 not, see negation now, 117 module, constant, 330 nowarning TLC option, 253 module, meaning of, 317, 327–332 NowNext, 120 module, standard, 272, 339 number, 345 number TLATEX option, 212 Modus Ponens Rule, 95 number, natural, 11 monolithic specification, 136, 167 numbers, line, 212 multi-line comment, 214 NZ, 130 multiset, 340	finding, 333	noProlog TLATEX option, 214
unit, 285, 286 now, 117 module, constant, 330 module, meaning of, 317, 327–332 module, standard, 272, 339 modulus, 21, 344 number, 345 modulus, 21, 344 number TLATEX option, 212 number, natural, 11 monolithic specification, 136, 167 multi-line comment, 214 multiset, 340 now, 117 nowarning TLC option, 253 NowNext, 120 number, 345 number, TLATEX option, 212 number, natural, 11 numbers, line, 212 NZ, 130	name, 325	nops TLATEX option, 213
$\begin{array}{llllllllllllllllllllllllllllllllllll$	overriding, 237	not, see negation
module, meaning of, 317, 327–332  module, standard, 272, 339  modulus, 21, 344  Modus Ponens Rule, 95  monolithic specification, 136, 167  multi-line comment, 214  multiset, 340  NowNext, 120  number, 345  number TLATEX option, 212  number, natural, 11  numbers, line, 212  NZ, 130	unit, 285, 286	now, 117
module, standard, 272, 339 modulus, 21, 344 modus Ponens Rule, 95 monolithic specification, 136, 167 multi-line comment, 214 multiset, 340 number, 345 number TLATEX option, 212 number, natural, 11 numbers, line, 212 NZ, 130	module, constant, 330	nowarning TLC option, 253
modulus, 21, 344  Modus Ponens Rule, 95  mumber TLATEX option, 212  number, natural, 11  numbers, line, 212  multi-line comment, 214  multiset, 340  number TLATEX option, 212  number, natural, 11  numbers, line, 212  NZ, 130		NowNext, 120
modulus, 21, 344  Modus Ponens Rule, 95  mumber TLATEX option, 212  number, natural, 11  numbers, line, 212  multi-line comment, 214  multiset, 340  number TLATEX option, 212  number, natural, 11  numbers, line, 212  NZ, 130	module, standard, 272, 339	number, 345
Modus Ponens Rule, 95number, natural, 11monolithic specification, 136, 167numbers, line, 212multi-line comment, 214NZ, 130multiset, 340		number TLATEX option, 212
multi-line comment, 214 $NZ$ , 130 multiset, 340	Modus Ponens Rule, 95	
multi-line comment, 214 $NZ$ , 130 multiset, 340		
multiset, 340		
mutuai recursion, 06, 255 occurrence, bound, 14	mutual recursion, 68, 233	occurrence, bound, 14

Ocgata, Kazuhiro, xvii one (1), 345 one-line comment, 214 one-tuple, 306 Ome-Or, 182 open interval, 174 open set, 177 open-system specification, 44, 156–158, 167 interface refinement, 165 OpenInterval, 174 operator, 31, 317 application, 320 definition, 329 name, 325 of arithmetic, 19 precedence, 271, 283 semantics, 291–316 symbol, user-definable, 270 versus function, 69–72 operator, action, 269, 312–314 operator, boolean, 9, 293, 296 precedence, 10 operator, constant, 268, 291–309 with arguments, 46 operator, nondeterministic, 73 operator, postfix, 270, 278 operator, prefix, 270, 278 operator, temporal, 269, 314–316 option (Syntactic Analyzer), 207 d, 207 s, 207 option (TLAT <sub>E</sub> X), 211 alignOut, 217 grayLevel, 213 help, 212 hoffset, 217 info, 212 latexCommand, 212 noProlog, 214 noprolog, 213 number, 212 out, 217 pps. 213 ppsCommand, 215 ppsCommand, 213 ppsCommand, 213 ppsCommand, 213 ppsCommand, 213 ppsCommand, 213 p	C 14	7 . 7 . 014
one (1), 345 one-line comment, 214 one-line comment, 214 one-tuple, 306 OneOf, 182 open interval, 174 open set, 177 open-system specification, 44, 156–158, 167 interface refinement, 165 OpenInterval, 174 operator, 31, 317 application, 320 definition, 329 name, 325 of arithmetic, 19 precedence, 271, 283 semantics, 291–316 symbol, user-definable, 270 versus function, 69–72 operator, action, 269, 312–314 operator, Boolean, 9, 293, 296 precedence, 10 operator, built-in, 20 operator, defined in standard module, 272 operator, defined in standard module, 272 operator, ondeterministic, 73 operator, ondeterministic, 73 operator, postfix, 270, 278, 345 operator, postfix, 270, 278 operator, postfix, 270, 278 operator, recursive definition of, 70 operator, simple Boolean, 236 operator, temporal, 269, 314–316 option (Syntactic Analyzer), 207 d, 207 s, 207 s, 207 option (TLATEX), 211 alignOut, 217 grayLevel, 213 help, 212 hoffset, 217 info, 212  number, 212 number, 213 number, 212 number, 213 number, 212 number, 213 number, 212 nut, 217 ps, 213 number, 212 nut, 217 ps, 213 number, 212 nut, 217 ps, 213 number, 213 number, 213 number, 213 ps, 213 pscommand, 213 ptsize, 216 shade, 212 style, 218 textheight, 216 textwidth, 216 textw		2 0,
one-line comment, 214 one-tuple, 306 OneOf, 182 open interval, 174 open set, 177 open-system specification, 44, 156–158, 167 interface refinement, 165 OpenInterval, 174 operator, 31, 317 application, 320 definition, 329 name, 325 of arithmetic, 19 precedence, 271, 283 semantics, 291–316 symbol, user-definable, 270 versus function, 69–72 operator, action, 69–72 operator, action, 269, 312–314 operator, Boolean, 9, 293, 296 precedence, 10 operator, built-in, 20 operator, constant, 268, 291–309 with arguments, 46 operator, nonconstant, 309–316 operator, nondeterministic, 73 operator, prefix, 270, 278 operator, prefix, 270, 278 operator, prefix, 270, 278 operator, recursive definition of, 70 operator, temporal, 269, 314–316 option (Syntactic Analyzer), 207 d, 207 s, 207 s, 207 option (TLATEX), 211 alignOut, 217 grayLevel, 213 help, 212 hoffset, 217 info, 212  number, 212 not, 121 ps, 213 ps, 21		noProlog, 214
one-tuple, 306 One-Of, 182 open interval, 174 open set, 177 open-system specification, 44, 156–158, 167 interface refinement, 165 OpenInterval, 174 operator, 31, 317 application, 320 definition, 329 name, 325 of arithmetic, 19 precedence, 271, 283 semantics, 291–316 symbol, user-definable, 270 versus function, 69–72 operator, action, 269, 312–314 operator, arity of, 318 operator, built-in, 20 operator, constant, 268, 291–309 with arguments, 46 operator, nondeterministic, 73 operator, nondeterministic, 73 operator, prefix, 270, 278 operator, prefix, 270, 278 operator, prefix, 270, 278 operator, recursive definition of, 70 operator, simple Boolean, 236 operator, temporal, 269, 314–316 option (Syntactic Analyzer), 207 d, 207 s, 207 option (TLAT <sub>E</sub> X), 211 alignOut, 217 grayLevel, 213 help, 212 hoffset, 217 info, 212  with argument, 144 textheight, 216 textwidth, 216	one $(1)$ , $345$	nops, 213
one-tuple, 306 One-Of, 182 open interval, 174 open set, 177 open-system specification, 44, 156–158, 167 interface refinement, 165 OpenInterval, 174 operator, 31, 317 application, 320 definition, 329 name, 325 of arithmetic, 19 precedence, 271, 283 semantics, 291–316 symbol, user-definable, 270 versus function, 69–72 operator, action, 269, 312–314 operator, arity of, 318 operator, built-in, 20 operator, constant, 268, 291–309 with arguments, 46 operator, nondeterministic, 73 operator, nondeterministic, 73 operator, prefix, 270, 278 operator, prefix, 270, 278 operator, prefix, 270, 278 operator, recursive definition of, 70 operator, simple Boolean, 236 operator, temporal, 269, 314–316 option (Syntactic Analyzer), 207 d, 207 s, 207 option (TLAT <sub>E</sub> X), 211 alignOut, 217 grayLevel, 213 help, 212 hoffset, 217 info, 212  with argument, 144 textheight, 216 textwidth, 216	one-line comment, 214	number, 212
One Of, 182         ps, 213           open net, 177         ps Scommand, 213           open set, 177         ps Scommand, 213           open set, 177         pt Size, 216           open system specification, 44, 156–158, 167         interface refinement, 165         shade, 212           Open Interval, 174         textheight, 216           operator, 31, 317         textwidth, 216           application, 320         textwidth, 216           definition, 329         taout, 218           name, 325         of arithmetic, 19         option (TLC), 251           precedence, 271, 283         semantics, 291–316         coverage, 227, 252, 258           semantics, 291–316         coversus function, 69–72         operator, action, 269, 312–314         operator, action, 269, 312–314         operator, built-in, 20         operator, built-in, 20         operator, built-in, 20         operator, constant, 268, 291–309         key, 243         nowarning, 253         recover, 252, 255, 260         seed, 251         simulate, 251         terse, 252         vorkers, 252         vorkers, 253         option argument (TLATEX), 211         operator, ondeterministic, 73         operator, postfix, 270, 278         operator, postfix, 270, 278         operator, postfix, 270, 278         operator, simple Boolean, 236         operator, simple Boolean, 236         operator, simple Boolean, 236         ope	one-tuple, 306	out. 217
open interval, 174 open set, 177 open-system specification, 44, 156–158, 167 interface refinement, 165  OpenInterval, 174 operator, 31, 317 application, 320 definition, 329 name, 325 of arithmetic, 19 precedence, 271, 283 semantics, 291–316 symbol, user-definable, 270 versus function, 69–72 operator, action, 269, 312–314 operator, Boolean, 9, 293, 296 precedence, 10 operator, built-in, 20 operator, constant, 268, 291–309 with arguments, 46 operator, ondeterministic, 73 operator, nonconstant, 309–316 operator, order of, 318 operator, posffix, 270, 278 operator, prefix, 270, 278 operator, recursive definition of, 70 operator, simple Boolean, 236 operator, temporal, 269, 314–316 option (Syntactic Analyzer), 207 option (TLATex), 211 alignOut, 217 grayLevel, 213 help, 212 hoffset, 217 info, 212  psecommand, 213 pts3ze, 216 shade, 212 shade, 213 pts2x, 216 shade, 212 shade, 212 shade, 212 shade, 212 shade, 212 shade, 212 shade, 213 pts2x, 216 shade, 212 shade, 212 shade, 212 shade, 212 shade, 212 shade, 213 shade, 212 shade, 213 pts2x, 216 shade, 212 shade, 212 shade, 212 shade, 212 shade, 213 pts2x, 216 shade, 212 shade, 212 shade, 213 shade, 212 shade, 213 pts2x, 216 shade, 212 shade, 212 shade, 213 shade, 213 shade, 212 shade, 213 shade, 212 shade, 213 shade, 212 shade, 213 shade, 212 shade, 213 shade, 213 shade, 213 shade, 212 shade, 213 shade, 213 shade, 212 shade, 213 shade, 213 shade, 213 shade, 213 shade, 213 shade, 212 shade, 213 shade, 213 shade, 213 shade, 213 shade, 212 shade, 213 shade, 213 shade, 212 shade, 213 shade, 213 shade, 213 shade, 212 shade, 213 shade, 212 shade, 213 shade		
open set, 177 open-system specification, 44, 156–158, 167 interface refinement, 165 OpenInterval, 174 operator, 31, 317 application, 320 definition, 329 name, 325 of arithmetic, 19 precedence, 271, 283 semantics, 291–316 symbol, user-definable, 270 versus function, 69–72 operator, action, 269, 312–314 operator, Boolean, 9, 293, 296 precedence, 10 operator, built-in, 20 operator, defined in standard module, 272 operator, defined in standard module, 272 operator, nonconstant, 309–316 operator, postfix, 270, 278, 345 operator, postfix, 270, 278 operator, precursive definition of, 70 operator, simple Boolean, 236 operator, temporal, 269, 314–316 option (Syntactic Analyzer), 207 d, 207 option (TLATEX), 211 alignOut, 217 grayLevel, 213 help, 212 hoffset, 217 info, 212  passage, 216 shade, 212 shyle, 218 textheight, 216 textheight, 216 textheight, 216 shade, 212 shade, 212 shade, 212 shyle, 218 textheight, 216 shade, 212 shyle, 218 textheight, 216 shade, 212 shyle, 218 textheight, 216 shade, 212 shade, 212 shyle, 218 textheight, 216 shade, 212 shade, 212 shyle, 218 textheight, 216 textwidth, 216 taxtwidth, 216 taxtwidth, 216 taxtwidth, 216 taxtwidth, 216 textwidth, 216 taxtwidth, 216 taxtwidth, 216 taxtwidth, 216 textwidth, 216 textwidth, 216 taxtwidth, 216 taxtwidth, 216 taxtwith, 216 taxt		<del>-</del> -
open-system specification, $44$ , $156-158$ , $167$ interface refinement, $165$ $OpenInterval$ , $174$ textheight, $216$ operator, $31$ , $317$ textwidth, $216$ application, $320$ tladut, $218$ voffset, $217$ option (TLC), $251$ application, $329$ name, $325$ of arithmetic, $19$ precedence, $271$ , $283$ semantics, $291-316$ symbol, user-definable, $270$ versus function, $69-72$ deadlock, $242$ , $251$ operator, action, $269$ , $312-314$ operator, arity of, $318$ operator, Boolean, $9$ , $293$ , $296$ precedence, $10$ operator, built-in, $20$ operator, constant, $268$ , $291-309$ with arguments, $46$ operator, infix, $270$ , $278$ , $345$ operator, nonconstant, $309-316$ operator, nondeterministic, $73$ operator, prefix, $270$ , $278$ operator, recursive definition of, $70$ operator, simple Boolean, $236$ operator, temporal, $269$ , $314-316$ option (Syntactic Analyzer), $207$ d, $207$ option (TLATEX), $211$ alignOut, $217$ grayLevel, $213$ help, $212$ hoffset, $217$ info, $212$ hoffset, $217$ info, $212$	- '	_
interface refinement, 165  OpenInterval, 174 operator, 31, 317 application, 320 definition, 329 name, 325 of arithmetic, 19 precedence, 271, 283 semantics, 291–316 symbol, user-definable, 270 versus function, 69–72 operator, action, 269, 312–314 operator, arity of, 318 operator, Boolean, 9, 293, 296 precedence, 10 operator, built-in, 20 operator, constant, 268, 291–309 with arguments, 46 operator, infix, 270, 278, 345 operator, nondeterministic, 73 operator, postfix, 270, 278 operator, postfix, 270, 278 operator, recursive definition of, 70 operator, temporal, 269, 314–316 option (Syntactic Analyzer), 207 d, 207 s, 207 option (TLAT <sub>E</sub> X), 211 alignOut, 217 grayLevel, 213 help, 212 hoffset, 217 option (TLAT <sub>E</sub> X) parameter, λ, 319  textheight, 216 textwidth, 218 option (TLC), 251 option (TLC), 251 option (TLC), 251 aril, 243, 251 depth, 2	- '	
$\begin{array}{llllllllllllllllllllllllllllllllllll$		
operator, 31, 317	interface refinement, 165	style, 218
application, 320     definition, 329     name, 325     of arithmetic, 19     precedence, 271, 283     semantics, 291–316     symbol, user-definable, 270     versus function, 69–72     operator, action, 269, 312–314     operator, Boolean, 9, 293, 296     precedence, 10     operator, built-in, 20     operator, defined in standard module, 272     operator, infix, 270, 278, 345     operator, postfix, 270, 278     operator, postfix, 270, 278     operator, recursive definition of, 70     operator, temporal, 269, 314–316     option (Syntactic Analyzer), 207     d, 207     s, 207     option (TLAT <sub>E</sub> X), 211     alignOut, 217     grayLevel, 213     help, 212     hoffset, 217     ontion (TLC), 251     option (TLC), 253     opt	OpenInterval, 174	$\mathtt{textheight},216$
definition, 329 name, 325 of arithmetic, 19 precedence, 271, 283 semantics, 291–316 symbol, user-definable, 270 versus function, 69–72 operator, action, 269, 312–314 operator, Boolean, 9, 293, 296 precedence, 10 operator, built-in, 20 operator, constant, 268, 291–309 with arguments, 46 operator, defined in standard module, 272 operator, nonconstant, 309–316 operator, nondeterministic, 73 operator, postfix, 270, 278 operator, prefix, 270, 278 operator, prefix, 270, 278 operator, recursive definition of, 70 operator, simple Boolean, 236 operator, temporal, 269, 314–316 option (Syntactic Analyzer), 207 d, 207 s, 207 option (TLC), 251 ari1, 243, 251 cleanup, 252 config, 253 coverage, 227, 252, 258 deadlock, 242, 251 depth, 243, 251 difftrace, 252, 259 key, 243 nowarning, 253 recover, 252, 255, 260 seed, 251 simulate, 251 terse, 252 workers, 253 option argument (TLATEX), 211 or (∨), see disjunction order of an operator, 318 order, irreflexive partial, 71 order, total, 191 OTHER, 298 out TLATEX option, 217 output of TLC, 253 overriding a definition, 234, 235 a module, 237 option (TLATEX), 211 alignOut, 217 grayLevel, 213 help, 212 hoffset, 217 info, 212  parameter, λ, 319	operator, 31, 317	textwidth, 216
definition, 329 name, 325 of arithmetic, 19 precedence, 271, 283 semantics, 291–316 symbol, user-definable, 270 versus function, 69–72 operator, action, 269, 312–314 operator, Boolean, 9, 293, 296 precedence, 10 operator, built-in, 20 operator, constant, 268, 291–309 with arguments, 46 operator, defined in standard module, 272 operator, nonconstant, 309–316 operator, nondeterministic, 73 operator, postfix, 270, 278 operator, prefix, 270, 278 operator, prefix, 270, 278 operator, recursive definition of, 70 operator, simple Boolean, 236 operator, temporal, 269, 314–316 option (Syntactic Analyzer), 207 d, 207 s, 207 option (TLC), 251 ari1, 243, 251 cleanup, 252 config, 253 coverage, 227, 252, 258 deadlock, 242, 251 depth, 243, 251 difftrace, 252, 259 key, 243 nowarning, 253 recover, 252, 255, 260 seed, 251 simulate, 251 terse, 252 workers, 253 option argument (TLATEX), 211 or (∨), see disjunction order of an operator, 318 order, irreflexive partial, 71 order, total, 191 OTHER, 298 out TLATEX option, 217 output of TLC, 253 overriding a definition, 234, 235 a module, 237 option (TLATEX), 211 alignOut, 217 grayLevel, 213 help, 212 hoffset, 217 info, 212  parameter, λ, 319	application, 320	tlaOut, 218
name, 325     of arithmetic, 19     precedence, 271, 283     semantics, 291–316     symbol, user-definable, 270     versus function, 69–72     operator, action, 269, 312–314     operator, arity of, 318     operator, Boolean, 9, 293, 296     precedence, 10     operator, built-in, 20     operator, constant, 268, 291–309     with arguments, 46     operator, infix, 270, 278, 345     operator, nonconstant, 309–316     operator, postfix, 270, 278     operator, prefix, 270, 278     operator, recursive definition of, 70     operator, temporal, 269, 314–316     option (Syntactic Analyzer), 207     d, 207     s, 207     option (TLC), 251     ari1, 243, 251     cleanup, 252     config, 253     coverage, 227, 252, 258     deadlock, 242, 251     depth, 243, 251     ddifftrace, 252, 259     key, 243     nowarning, 253     recover, 252, 255, 260     seed, 251     simulate, 251     terse, 252     workers, 253     option argument (TLATex), 211     or (∨), see disjunction     order of an operator, 318     order, irreflexive partial, 71     order, total, 191     orHer, 298     out TLATex option, 217     output of TLC, 253     overriding     a definition, 234, 235     a module, 237     option (TLATex), 211     alignOut, 217     grayLevel, 213     help, 212     hoffset, 217     info, 212		
of arithmetic, 19 precedence, 271, 283 semantics, 291–316 symbol, user-definable, 270 versus function, $69-72$ deadlock, $242$ , $251$ depth, $243$ , $251$ operator, action, $269$ , $312-314$ operator, arity of, $318$ operator, Boolean, $9$ , $293$ , $296$ key, $243$ nowarning, $253$ recover, $252$ , $258$ deadlock, $242$ , $251$ depth, $243$ , $251$ difftrace, $252$ , $259$ key, $243$ nowarning, $253$ recover, $252$ , $259$ seed, $251$ operator, built-in, $20$ seed, $251$ simulate, $251$ operator, defined in standard module, $272$ operator, infix, $270$ , $278$ , $345$ operator, nonconstant, $309-316$ operator, nondeterministic, $73$ operator, order of, $318$ operator, postfix, $270$ , $278$ operator, prefix, $270$ , $278$ operator, prefix, $270$ , $278$ operator, recursive definition of, $70$ operator, simple Boolean, $236$ operator, temporal, $269$ , $314-316$ option (Syntactic Analyzer), $207$ d, $207$ s, $207$ option (TLATEX), $211$ alignOut, $217$ option (TLATEX), $211$ alignOut, $217$ grayLevel, $213$ help, $212$ hoffset, $217$ info, $212$ parameter, $\lambda$ , $319$		*
precedence, 271, 283 semantics, 291–316 symbol, user-definable, 270 coverage, 227, 252, 258 deadlock, 242, 251 depth, 243, 251 simulate, 252 precover, 252, 255, 260 seed, 251 simulate, 251 terse, 252 workers, 253 option argument (TLATeX), 211 operator, nonconstant, 309–316 operator, order of, 318 order, irreflexive partial, 71 order, total, 191 order, total, 237 option (TLATeX), 211 alignOut, 217 package, tlatex, 218 pahalawatta, Kapila, xvii help, 212 palais, Richard, xvii paradox, Russell's, 66 parameter, $\lambda$ , 319		
semantics, 291–316 symbol, user-definable, 270 versus function, 69–72 operator, action, 269, 312–314 operator, Boolean, 9, 293, 296 precedence, 10 operator, built-in, 20 operator, constant, 268, 291–309 with arguments, 46 operator, infix, 270, 278, 345 operator, nonconstant, 309–316 operator, postfix, 270, 278 operator, postfix, 270, 278 operator, prefix, 270, 278 operator, recursive definition of, 70 operator, temporal, 269, 314–316 option (Syntactic Analyzer), 207 d, 207 s, 207 option (TLATEX), 211 alignOut, 217 grayLevel, 213 help, 212 hoffset, 217 info, 212  config, 253 coverage, 227, 252, 258 deadlock, 242, 251 depth, 243, 2		
$\begin{array}{llllllllllllllllllllllllllllllllllll$		
versus function, 69–72 operator, action, 269, 312–314 operator, arity of, 318 operator, Boolean, 9, 293, 296 precedence, 10 operator, constant, 268, 291–309 with arguments, 46 operator, infix, 270, 278, 345 operator, nonconstant, 309–316 operator, order of, 318 operator, order of, 318 operator, perfix, 270, 278 operator, perfix, 270, 278 operator, recursive definition of, 70 operator, temporal, 269, 314–316 option (Syntactic Analyzer), 207 d, 207 s, 207 option (TLATEX), 211 alignOut, 217 grayLevel, 213 help, 212 hoffset, 217 info, 212  difftrace, 252, 259 key, 243 nowarning, 253 recover, 252, 255, 260 seed, 251 terse, 252 workers, 253 option argument (TLATEX), 211 or ( $\vee$ ), see disjunction order of an operator, 318 order, irreflexive partial, 71 order, total, 191 OTHER, 298 out TLATEX option, 217 output of TLC, 253 overriding a definition, 234, 235 a module, 237 option (TLATEX), 211  Palais, Richard, xvii paradox, Russell's, 66 parameter, $\lambda$ , 319		_
operator, action, 269, 312–314 operator, arity of, 318 operator, Boolean, 9, 293, 296 precedence, 10 operator, built-in, 20 operator, constant, 268, 291–309 with arguments, 46 operator, infix, 270, 278, 345 operator, nonconstant, 309–316 operator, ondeterministic, 73 operator, postfix, 270, 278 operator, prefix, 270, 278 operator, recursive definition of, 70 operator, temporal, 269, 314–316 option (Syntactic Analyzer), 207 d, 207 s, 207 option (TLAT <sub>E</sub> X), 211 alignOut, 217 grayLevel, 213 help, 212 hoffset, 217 info, 212  depth, 243, 251 difftrace, 252, 259 key, 243 nowarning, 253 recover, 252, 255, 260 seed, 251 simulate, 251 terse, 252 workers, 253 option argument (TLAT <sub>E</sub> X), 211 order of an operator, 318 order, irreflexive partial, 71 order, total, 191 OTHER, 298 out TLAT <sub>E</sub> X option, 217 output of TLC, 253 overriding a definition, 234, 235 a module, 237 option (TLAT <sub>E</sub> X), 211  alignOut, 217 package, tlatex, 218 Pahalawatta, Kapila, xvii Palais, Richard, xvii paradox, Russell's, 66 parameter, λ, 319		_
operator, arity of, 318 operator, Boolean, 9, 293, 296 precedence, 10 operator, built-in, 20 operator, constant, 268, 291–309 with arguments, 46 operator, infix, 270, 278, 345 operator, nonconstant, 309–316 operator, ondeterministic, 73 operator, order of, 318 operator, postfix, 270, 278 operator, prefix, 270, 278 operator, temporal, 269, 314–316 option (Syntactic Analyzer), 207 d, 207 s, 207 option (TLAT <sub>E</sub> X), 211 alignOut, 217 grayLevel, 213 help, 212 hoffset, 217 info, 212  difftrace, 252, 255, 260 seed, 251 simulate, 251 terse, 252 workers, 253 option argument (TLAT <sub>E</sub> X), 211 order of an operator, 318 order of an operator, 318 order, irreflexive partial, 71 order, total, 191 OTHER, 298 out TLAT <sub>E</sub> X option, 217 output of TLC, 253 overriding a definition, 234, 235 a module, 237 option (TLAT <sub>E</sub> X), 211  alignOut, 217 grayLevel, 213 help, 212 hoffset, 217 info, 212  parameter, λ, 319	•	
operator, Boolean, 9, 293, 296     precedence, 10     operator, built-in, 20     operator, constant, 268, 291–309     with arguments, 46     operator, infix, 270, 278, 345     operator, nonconstant, 309–316     operator, order of, 318     operator, postfix, 270, 278     operator, prefix, 270, 278     operator, recursive definition of, 70     operator, simple Boolean, 236     option (Syntactic Analyzer), 207     d, 207     s, 207     option (TLAT <sub>E</sub> X), 211     alignOut, 217     grayLevel, 213     help, 212     hoffset, 217     info, 212     wey, 243     nowarning, 253     nowarning, 253     recover, 252, 255, 260     seed, 251     simulate, 251     terse, 252     workers, 253     option argument (TLAT <sub>E</sub> X), 211     order of an operator, 318     order, irreflexive partial, 71     order, total, 191     oTHER, 298     out TLAT <sub>E</sub> X option, 217     output of TLC, 253     overriding     a definition, 234, 235     a module, 237     option (TLAT <sub>E</sub> X), 211     package, tlatex, 218     Pahalawatta, Kapila, xvii     Palais, Richard, xvii     paradox, Russell's, 66     parameter, λ, 319	operator, action, 269, 312–314	$\mathtt{depth},\ 243,\ 251$
precedence, 10 operator, built-in, 20 operator, constant, 268, 291–309 with arguments, 46 operator, infix, 270, 278, 345 operator, nonconstant, 309–316 operator, order of, 318 operator, postfix, 270, 278 operator, prefix, 270, 278 operator, prefix, 270, 278 operator, postfix, 270, 278 operator, prefix, 270, 278 operator, recursive definition of, 70 operator, simple Boolean, 236 operator, temporal, 269, 314–316 option (Syntactic Analyzer), 207 d, 207 s, 207 option (TLAT <sub>E</sub> X), 211 alignOut, 217 grayLevel, 213 help, 212 hoffset, 217 info, 212  noverning, 253 recover, 252, 255, 260 seed, 251 simulate, 251 terse, 252 workers, 253 option argument (TLAT <sub>E</sub> X), 211 option argument (TLAT <sub>E</sub> X),	operator, arity of, 318	$\mathtt{difftrace},252,259$
operator, built-in, 20 operator, constant, 268, 291–309 with arguments, 46 operator, defined in standard module, 272 operator, infix, 270, 278, 345 operator, nonconstant, 309–316 operator, nondeterministic, 73 operator, order of, 318 operator, postfix, 270, 278 operator, prefix, 270, 278 operator, prefix, 270, 278 operator, recursive definition of, 70 operator, simple Boolean, 236 operator, temporal, 269, 314–316 option (Syntactic Analyzer), 207 d, 207 s, 207 option (TLATEX), 211 alignOut, 217 grayLevel, 213 help, 212 hoffset, 217 info, 212  recover, 252, 255, 260 seed, 251 simulate, 251 terse, 252 workers, 253 option argument (TLATEX), 211 or (∨), see disjunction order of an operator, 318 order, total, 191 order, total, 219 order, total, 318 order, total, 319	operator, Boolean, 9, 293, 296	key, 243
operator, constant, 268, 291–309 seed, 251 simulate, 251 operator, defined in standard module, 272 operator, infix, 270, 278, 345 operator, nonconstant, 309–316 operator, order of, 318 operator, order of, 318 operator, postfix, 270, 278 operator, prefix, 270, 278 operator, recursive definition of, 70 operator, temporal, 269, 314–316 option (Syntactic Analyzer), 207 option (TLATEX), 211 alignOut, 217 grayLevel, 213 help, 212 hoffset, 217 in feed and simulate, 251 terse, 252 workers, 253 option argument (TLATEX), 211 option argument (TLATEX), 211 option argument (TLATEX), 211 order of an operator, 318 order of an operator, 318 order, irreflexive partial, 71 order, total, 191 order, total, 191 order, total, 191 output of TLC, 253 out TLATEX option, 217 output of TLC, 253 overriding a definition, 234, 235 a module, 237 option (TLATEX), 211 package, tlatex, 218 Pahalawatta, Kapila, xviii help, 212 parameter, $\lambda$ , 319	precedence, 10	nowarning, $253$
operator, constant, 268, 291–309 seed, 251 simulate, 251 operator, defined in standard module, 272 operator, infix, 270, 278, 345 operator, nonconstant, 309–316 operator, order of, 318 operator, order of, 318 operator, postfix, 270, 278 operator, prefix, 270, 278 operator, recursive definition of, 70 operator, temporal, 269, 314–316 option (Syntactic Analyzer), 207 option (TLATEX), 211 alignOut, 217 grayLevel, 213 help, 212 hoffset, 217 in feed and simulate, 251 terse, 252 workers, 253 option argument (TLATEX), 211 option argument (TLATEX), 211 option argument (TLATEX), 211 order of an operator, 318 order of an operator, 318 order, irreflexive partial, 71 order, total, 191 order, total, 191 order, total, 191 output of TLC, 253 out TLATEX option, 217 output of TLC, 253 overriding a definition, 234, 235 a module, 237 option (TLATEX), 211 package, tlatex, 218 Pahalawatta, Kapila, xviii help, 212 parameter, $\lambda$ , 319	operator, built-in, 20	recover, 252, 255, 260
with arguments, $46$ simulate, $251$ operator, defined in standard module, $272$ operator, infix, $270$ , $278$ , $345$ operator, nonconstant, $309-316$ option argument (TLATEX), $211$ operator, nondeterministic, $73$ or $(\lor)$ , see disjunction operator, postfix, $270$ , $278$ order of an operator, $318$ order, irreflexive partial, $71$ operator, prefix, $270$ , $278$ order, total, $191$ operator, recursive definition of, $70$ operator, simple Boolean, $236$ out TLATEX option, $217$ operator, temporal, $269$ , $314-316$ output of TLC, $253$ overriding a definition, $234$ , $235$ a module, $237$ option (TLATEX), $211$ alignOut, $217$ package, $tlatex$ , $218$ pahalawatta, Kapila, xvii help, $212$ parameter, $\lambda$ , $319$		seed, 251
operator, defined in standard module, 272 operator, infix, 270, 278, 345 operator, nonconstant, 309–316 operator, nondeterministic, 73 operator, order of, 318 operator, postfix, 270, 278 operator, prefix, 270, 278 operator, recursive definition of, 70 operator, temporal, 269, 314–316 option (Syntactic Analyzer), 207 option (TLATEX), 211 alignOut, 217 grayLevel, 213 heffset, 217 info, 212 terse, 252 workers, 253 option argument (TLATEX), 211 option argument (TLATEX), 218 option argument (TLATEX), 211 option argument (TLATEX), 218 option argument (TLATEX), 211 option argument (V), see disjunction option argument (V), se		
operator, infix, 270, 278, 345 operator, nonconstant, 309–316 operator, nondeterministic, 73 operator, order of, 318 operator, postfix, 270, 278 operator, prefix, 270, 278 operator, recursive definition of, 70 operator, simple Boolean, 236 operator, temporal, 269, 314–316 option (Syntactic Analyzer), 207 d, 207 s, 207 option (TLATEX), 211 alignOut, 217 grayLevel, 213 help, 212 hoffset, 217 info, 212 workers, 253 option argument (TLATEX), 211 option order of an operator, 318 order, total, 191 order,		
operator, nonconstant, 309–316 operator, nondeterministic, 73 operator, order of, 318 operator, postfix, 270, 278 operator, prefix, 270, 278 operator, recursive definition of, 70 operator, temporal, 269, 314–316 option (Syntactic Analyzer), 207 d, 207 option (TLAT <sub>E</sub> X), 211 alignOut, 217 grayLevel, 213 hoffset, 217 info, 212  option (Syntactic Analyzer) option operator, 209–316 option operator, 209–316 option argument (TLAT <sub>E</sub> X), 211 order of an operator, 318 order, irreflexive partial, 71 order, total, 191 order, irreflexive partial, 71 order, itreflexive partial, 71 order, itreflexi		
operator, nondeterministic, 73 operator, order of, 318 operator, postfix, 270, 278 operator, prefix, 270, 278 operator, prefix, 270, 278 operator, recursive definition of, 70 operator, simple Boolean, 236 operator, temporal, 269, 314–316 option (Syntactic Analyzer), 207 d, 207 s, 207 option (TLATEX), 211 alignOut, 217 grayLevel, 213 hoffset, 217 info, 212  order, order of an operator, 318 order, irreflexive partial, 71 order, total, 191 order, 218 enter, 298 out TLATEX option, 217 output of TLC, 253 overriding a definition, 234, 235 a module, 237 option (TLATEX), 211 package, tlatex, 218 Pahalawatta, Kapila, xvii help, 212 paradox, Russell's, 66 info, 212 parameter, λ, 319		
operator, order of, 318 order of an operator, 318 operator, postfix, 270, 278 order, irreflexive partial, 71 operator, prefix, 270, 278 order, total, 191 order, total, 191 operator, recursive definition of, 70 operator, simple Boolean, 236 out TLATEX option, 217 operator, temporal, 269, 314–316 option (Syntactic Analyzer), 207 overriding d, 207 a definition, 234, 235 a module, 237 option (TLATEX), 211 alignOut, 217 package, tlatex, 218 grayLevel, 213 package, tlatex, 218 pahalawatta, Kapila, xvii help, 212 paradox, Russell's, 66 info, 212 parameter, $\lambda$ , 319		
operator, postfix, 270, 278 order, irreflexive partial, 71 operator, prefix, 270, 278 order, total, 191 order, total, 191 operator, recursive definition of, 70 operator, simple Boolean, 236 out TLATEX option, 217 operator, temporal, 269, 314–316 option (Syntactic Analyzer), 207 overriding d, 207 a definition, 234, 235 s, 207 option (TLATEX), 211 alignOut, 217 package, tlatex, 218 grayLevel, 213 package, tlatex, 218 pahalawatta, Kapila, xvii help, 212 parameter, $\lambda$ , 319		
operator, prefix, 270, 278 order, total, 191 operator, recursive definition of, 70 operator, simple Boolean, 236 out TLATEX option, 217 operator, temporal, 269, 314–316 output of TLC, 253 option (Syntactic Analyzer), 207 a definition, 234, 235 s, 207 a module, 237 option (TLATEX), 211 alignOut, 217 package, $tlatex$ , 218 package, $tlatex$ , 218 pahalawatta, Kapila, xvii help, 212 paradox, Russell's, 66 info, 212 $parameter$ , $\lambda$ , 319		
operator, recursive definition of, 70 operator, simple Boolean, 236 out TLATEX option, 217 operator, temporal, 269, 314–316 output of TLC, 253 overriding d, 207 a definition, 234, 235 a module, 237 option (TLATEX), 211 alignOut, 217 package, $tlatex$ , 218 package, $tlatex$ , 218 package, 212 parameter, $\lambda$ , 319 option (712) parameter, $\lambda$ , 319		
operator, simple Boolean, 236 out TLATEX option, 217 operator, temporal, 269, 314–316 output of TLC, 253 output of TLC, 253 overriding d, 207 a definition, 234, 235 a module, 237 option (TLATEX), 211 alignOut, 217 package, $tlatex$ , 218 grayLevel, 213 package, $tlatex$ , 218 Pahalawatta, Kapila, xvii help, 212 Palais, Richard, xvii hoffset, 217 paradox, Russell's, 66 info, 212 $trace{trace}{trace}$	operator, prefix, 270, 278	
operator, temporal, 269, 314–316 output of TLC, 253 option (Syntactic Analyzer), 207 overriding a definition, 234, 235 a module, 237 option (TLATEX), 211 alignOut, 217 package, $tlatex$ , 218 grayLevel, 213 package, $tlatex$ , 218 Pahalawatta, Kapila, xvii help, 212 Palais, Richard, xvii hoffset, 217 paradox, Russell's, 66 info, 212 $parameter$ , $\lambda$ , 319	operator, recursive definition of, 70	OTHER, 298
option (Syntactic Analyzer), 207 d, 207 s, 207 option (TLAT <sub>E</sub> X), 211 alignOut, 217 grayLevel, 213 help, 212 hoffset, 217 info, 212  overriding a definition, 234, 235 a module, 237  option (TLAT <sub>E</sub> X), 211  package, tlatex, 218 Pahalawatta, Kapila, xvii Palais, Richard, xvii paradox, Russell's, 66 parameter, λ, 319	operator, simple Boolean, 236	out TLATEX option, 217
option (Syntactic Analyzer), 207 d, 207 s, 207 option (TLAT <sub>E</sub> X), 211 alignOut, 217 grayLevel, 213 help, 212 hoffset, 217 info, 212  overriding a definition, 234, 235 a module, 237  option (TLAT <sub>E</sub> X), 211  package, tlatex, 218 Pahalawatta, Kapila, xvii Palais, Richard, xvii paradox, Russell's, 66 parameter, λ, 319	operator, temporal, 269, 314–316	output of TLC, 253
d, 207 s, 207 a definition, 234, 235 s, 207 option (TLAT <sub>E</sub> X), 211 alignOut, 217 grayLevel, 213 help, 212 hoffset, 217 info, 212 package, tlatex, 218 Pahalawatta, Kapila, xvii Palais, Richard, xvii paradox, Russell's, 66 parameter, λ, 319		overriding
s, 207 a module, 237 option (TLAT <sub>E</sub> X), 211 alignOut, 217 package, $tlatex$ , 218 grayLevel, 213 Pahalawatta, Kapila, xvii help, 212 Palais, Richard, xvii hoffset, 217 paradox, Russell's, 66 info, 212 $parameter$ , $\lambda$ , 319		9
$\begin{array}{lll} option (TLAT$_{\!$		
alignOut, 217 package, tlatex, 218 grayLevel, 213 Pahalawatta, Kapila, xvii help, 212 Palais, Richard, xvii hoffset, 217 paradox, Russell's, 66 info, 212 parameter, λ, 319		a module, 201
grayLevel, 213Pahalawatta, Kapila, xviihelp, 212Palais, Richard, xviihoffset, 217paradox, Russell's, 66info, 212parameter, λ, 319		package tlater 218
help, 212 Palais, Richard, xvii hoffset, 217 paradox, Russell's, 66 info, 212 parameter, $\lambda$ , 319	- · · · · · · · · · · · · · · · · · · ·	. , ,
$\begin{array}{ll} \text{hoffset, 217} & \text{paradox, Russell's, 66} \\ \text{info, 212} & parameter, \lambda, 319 \end{array}$		, -
info, 212 $parameter, \lambda, 319$	- 7	
,	•	
latexCommand, 212 parameter, action, 46		=
	${\tt latexCommand},212$	parameter, action, 46

parameter, constant, 25, 45	property checking by TLC, 229, 240
parametrized instantiation, 39	property conjunct, 240
parent (in a tree), 174	PROPERTY statement, 225, 237
parentheses, 10, 284, 287	property, behavioral, 1
parentheses, eliminating, 26	property, functional, 1
parsing, 179	property, liveness, 3, 87
partial order, irreflexive, 71	checked by TLC, 228, 242, 247
path, 173	property, logical, 1
PDF file, 211, 212	property, safety, 3, 87, 153
Peano module, 308, 344, 345	propositional logic, 9–11, 293
Peano's axioms, 344	protocol, alternating bit, 222
performance, 2	protocol, handshake, 23
permutation, 245	ProtoReals module, 308, 344, 346
Permutations, 245, 250	ps TLAT <sub>E</sub> X option, 213
philosophy, Greek, 128	psCommand TLATEX option, 213
Pnueli, Amir, 2	pseudo-random number generator, 243, 251
point (unit of measure), 216	ptSize TLATEX option, 216
PosReal, 174	
possibility, 113	quantification, 82
postfix operator, 270, 278	of temporal formula, 88, 109–110
PostScript, 211, 212	over tuple, 293
power set, 65	quantification, bounded, 13, 293
precedence, 10	quantification, existential $(\exists)$ , 12
of Boolean operator, 10	quantification, unbounded, 13, 232, 293
of operators, 271, 283	quantification, universal $(\forall)$ , 12
of temporal operators, 92	quantifier, 12, 293
range, 283	nesting, 13
predicate logic, 12–14, 293	parsing, 284
predicate, initial, 16	Quantifier Rule, WF, 105
evaluated by TLC, 254	queue of unexplored states $(\mathcal{U})$ , 241, 254
predicate, state, see state predicate	quote, double ("), 216, 307
prefix operator, 270, 278	quotes, single $(`')$ , 214
prime ('), 16, 82, 312, 313	
prime ('), double, 322	range of a function, 48
primitive operator of semantics, 292	range, precedence, 283
Print, 249, 259	Rd, 186
processor, 47	reachable state, 226
product, Cartesian, 53, 306	Real (set of real numbers), 67, 308, 344
production (of grammar), 179	real time, 117–134
program interface, 3, 78	real-time
programming language, 3, 67	bound, 122
proof	caching memory, 124–128
by contradiction, 102	constraint, 119
of implementation, 62–64	implementing, 126
of invariance, 62	on disjunction, 128
rule, temporal, 95	constraints, combining, 128
rule, TLA, 18	hour clock, 117–121

Reals module, 344, 348	s Syntactic Analyzer option, 207
RealTime module, 123, 125	safety property, 3, 87, 153
RealTimeHourClock module, 119, 121	Samborski, Dmitri, 211
reasoning, assertional, 2	scenario, 186
receiver, 23, 35, 144, 222	scheduling shared resource, 127
component, 135, 140	scheduling, round-robin, 127
record, 28, 305	Schreiner, Wolfgang, xvii
as function, 49, 50	scope, 31
field, 28	second (unit of time), 117
recover TLC option, 252, 255, 260	seed, 243, 251, 254
recursion, mutual, 68, 233	seed TLC option, 251
recursive function definition, 54, 67–69, 302	SelectSeq, 339
	=-
evaluated by TLC, 233	semantic
redeclaration, 32	correctness, 333
reduction, $\beta$ , 319	error, 208
refinement mapping, 63, 228	part of syntax, 275, 291
and fairness, 114	semantics of TLA <sup>+</sup> , 317
refinement of channel, 159	deviation by TLC, 262
refinement, data, 164	semantics, formal, 292
refinement, interface, see interface refine-	semantics, primitive operator of, 292
	·
ment	sender, 23, 35, 144, 222
RegisterInterface module, 185, 186	component, 135, 140
relation as set of pairs, 191	sentence, 179
relation, next-state, see next-state action	Seq, 35
relative complexity, 254	sequence, 35, 53, 306
rely-guarantee specification, 156	Sequences module, 35, 53, 339, 341
renaming, instantiation without, 40	overridden by TLC, 237
renaming, parameter, 319	sequentially consistent memory, 195
repeatedly enabled, 124	serial memory, 188
replacement in TLC, 234, 261	SerialMemory module, 195
request, 47	set, 11, 65–66
resource, shared, 127	constructor, 66, 299
response, 47	difference $(\)$ , 12
rigid variable, 110	equality, 12, 300
root of file name, 217	of all sets, 66
root of tree, 174	theory, 3, 11, 43, 300
round-robin scheduling, 127	
	set, empty, 12
RTBound, 122	set, open, 177
RTMemory module, 125, 126	set, power, 65
RTnow, 120, 123	set, symmetry, 246
RTWriteThroughCache module, 129	set, too big to be, 66
Rudalics, Martin, xvii	sets, collection of all, 66
run identifier, 252, 255	sets, naming, 36
running the Syntactic Analyzer, 207	SetToBaq, 342
running TLAT <sub>E</sub> X, 211	SF, 106, 285, 314
running TLC, 251	and instantiation, 337
Russell's paradox, 66	SF Conjunction Rule, 106

shade TLATEX option, 212	specification, non-machine-closed, 200
shading comments, 212	checking, 230
shared resource, scheduling, 127	specification, non-Zeno, 130
shared-state	specification, noninterleaving, 137
composition, 142–149	specification, open-system, 44, 156–158, 167
specification, 151	specification, rely-guarantee, 156
Shared-State Composition Rule, 146	specification, shared-state, 151
silly expression, 67, 222	specification, Zeno, 128–132
evaluated by TLC, 256	specifications, composition of, 135, 168
simple	splitting a specification, 34
action formula, 236	SRTBound, 124
Boolean operator, 236	standard form of specification, 221
temporal formula, 236	standard module, 339
simulate TLC option, 251	standard module, operators defined in, 272
simulation, 226, 243, 251	state, 15, 18, 30, 310, 311
simulation, step, 63	computed by TLC, 237
checked by TLC, 242	in $\mathcal{G}$ , 241
single quotes (''), 214	printed by TLC, 256
Sort, 235, 250	specifying universe, 18
SortSeq, 250	state formula, temporal, 236
sound, 296	state function, 25, 310–312
space character, 290, 307	basic, 311
space in comment, 213	state graph $(\mathcal{G})$ , 241
specification, 1	diameter, 254
as abstraction, 24	state predicate, 25, 310, 311
as model, 76	as temporal formula, 88
by scientists, 15	state, initial, 16
conjunct, 240	computed by TLC, 237, 240, 241
invariant, 25	state, reachable, 226
parameter, 25, 45	state, successor, 237
splitting, 34	state-level expression, 322
standard form, 221	step, 16, 151, 312
structure, 32–34	satisfying an action, 16
SPECIFICATION statement, 225, 237, 264	stuttering, 315
specification, assume-guarantee, 156	step simulation, 63
specification, benefits of, 75	checked by TLC, 242
specification, closed-system, 44, 167	step, discrete, 15
specification, coarser-grained, 76	step, granularity of, 24, 76–78
specification, complete-system, 44, 156	step, stuttering, 17, 90
specification, disjoint-state, 151	STRING, 180, 307, 308
specification, ex post facto, 228	string, 182, 307
specification, finer-grained, 76	represented by TLC, 262
specification, high-level, 132, 169	strong fairness, 106–107
specification, hybrid, 132–133	strong real-time bound, 124
specification, interleaving, 137, 151	strongly connected, 174
specification, lower-level, 169	structure of a specification, 32–34
specification, monolithic, 136, 167	stuttering step, 17, 90, 315

stuttering, invariant under, 90 style TLATEX option, 218 subaction, 111, 131 SubBag, 342 subgraph, 173 submodule, 119, 125, 141, 327, 332 subscript, 96, 153, 285 SubSeq, 339 subsequence operator, 339 subset, 12 substitution, 334 substitution, implicit (in INSTANCE), 40 substitution, instantiation as, 37 succ, 49 successor function, 49, 308 successor state, 237 symbol, 31 user-definable, 270 symbol, ASCII representation, 19, 273 symbol, terminal, 179 symbol, terminal, 179 symmetry, 245, 250 symmetry set, 246 SYMMETRY statement, 245, 264 synchronization, barrier, 149 Syntactic Analyzer, 207 syntactic error, 208	tautology, dual, 93 temporal existential quantification, see hiding variables formula, 18, 88–92, 314 checked by TLC, 242 evaluated by TLC, 235 syntax, 288 valid, 315 formula, meaning of, 88 formula, nice, 236 formula, simple, 236 logic, 2, 116 tautology, 92–95 logic of actions, 2 operator, 269, 314–316 precedence, 92 proof rule, 95 state formula, 236 theorem, 92 universal quantification, 110, 315 Temporal (in TLC), 240 temporal-level expression, 322 terminal symbol, 179 terminating execution, 17 termination, 222 terse TLC option, 252 TEX, 19, 211
syntax, 275 syntax, semantic conditions of, 291 system, 156	textwidth TLAT <sub>E</sub> X option, 216 THEOREM, 20, 327, 332 theorem, 18, 327, 332
system versus environment, 43 system, asynchronous, 3	theorem, temporal, 92 thinking, 83
system, distributed, 3 system, hybrid, 132 system, memory, 45	Thm, 327 threads used by TLC, 242, 253 time, real, 117–134 time, unit of, 117
tab character, 287, 290, 307 table, truth, 10, 11 Tail, 36, 53 tautology checking with TLC, 261 of predicate logic, 13 of propositional logic, 11, 296 of temporal logic, 92–95 versus proof rule, 95	Timer, 119, 123 timer, 118 TLA, 2 TLA proof rule, 18 TLA Web page, 1, 19, 63, 207, 211, 221 TLA <sup>+</sup> , 3 tlaOut TLAT <sub>E</sub> X option, 218 TLAPlusGrammar module, 276

TT ATT V 011 000 000	. 1 1 110 915
TLAT <sub>E</sub> X, 211, 286, 288	universal quantification, temporal, 110, 315
output files, 217	universe specified by state, 18, 43, 135
Web page, 211	unless, 102
TLATEX, running, 211	untyped, 30, 67, 296
tlatex I⁴TEX package, 218	URL, 1
TLC, $221-264$	user-definable symbol, 270
TLC module, 248	
overridden by TLC, 237	valid formula, 18, 309
TLC value, 230	valid temporal formula, 315
TLC, running, 251	value, 310
Tok, 182	value as set, 43
tok, 180	value, Boolean, 9
token, 180	value, memory, 47
tool, $TLA^+$ , 1, 3, 207	value, model, 230, 259
total order, 191	value, TLC, 230
trace, TLC error, 247, 252, 259	values, comparable, 231, 264
transition function, 312	Variable, 19, 327, 329
transition function, basic, 313	variable
transition-level expression, 322	capture, 335
transitive, 191	declaration, 19
transmission line, FIFO, 222	hiding, see hiding variables
tree, 174	variable, bound, 14, 109
TRUE, 9, 293	variable, debugging, 244
truth table, 10, 11	variable, flexible, 110
tuple, 27, 53, 306	variable, free, 14
tuple, quantification over, 293	variable, internal, 41, 111
tuple, sequence as, 35	variable, rigid, 110
Tuttle, Mark, xvii, 221	variable, type of, 25, 30
two-phase handshake, 23	variable, visible, 41
type in programming language, 67	Variables, 25
type invariant, 25, 80	version of TLC, 221
type of a variable, 25, 30	view, 243
typesetting specifications, 19, 211	VIEW statement, 243, 264
Or and Or	visible variable, 41
U, 241, 254	voffset TLATEX option, 217
uid, 1	
unbounded quantification, 13, 232, 293	weak fairness, 96–100
UNCHANGED, 26, 312	real-time analog, 122
evaluated by TLC, 238	weak fairness, equivalence to strong fair-
undirected graph, 173	ness, 106
UNION, 65, 299, 300	Web page, TLA, 1, 19, 63, 207, 211, 221
union ( $\cup$ ), 12	Web page, TLATEX, 211
unit of time, 117	WF, 97, 285, 314
unit, module, 285, 286	and instantiation, 337
universal quantification $(\forall)$ , 12, 293	WF Conjunction Rule, 105
as conjunction, 13, 105	WF Quantifier Rule, 105
evaluated by TLC, 232	WF, equivalence to SF, 106
Cvaruated by 1110, 202	, 544174161166 10 51, 100

WITH, 36 omitted, 40 witness, 62 workers TLC option, 253 Wr, 186 write-through cache, 54–62, 107–109 WriteThroughCache module, 57 writing, 1 writing, how to start, 24, 79 writing, when to start, 83

Yu, Yuan, xvii

Zeno behavior, 120, 128 Zeno of Elea, 128 Zeno specification, 128–132 Zermelo-Fränkel set theory, 43, 300 Zero, 308 zero (0), 345 zero-tuple, 37, 306 ZF, 43, 300